Default Report

Mercy College Student Campus Climate Survey - 2019 May 13, 2019 10:05 AM MDT

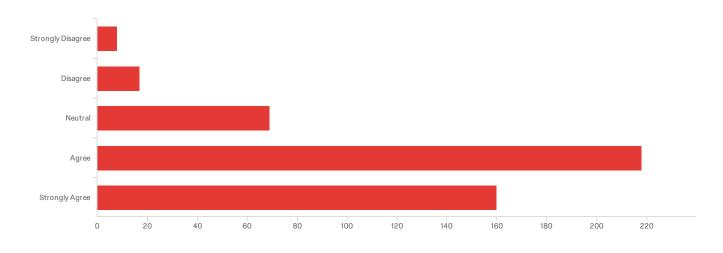
1.2 - I confirm that I have read this consent and decided that I will participate in the

survey described



Showing rows 1 - 3 of 3

3.1 - I feel safe on campus at [Field-INSTITUTION].



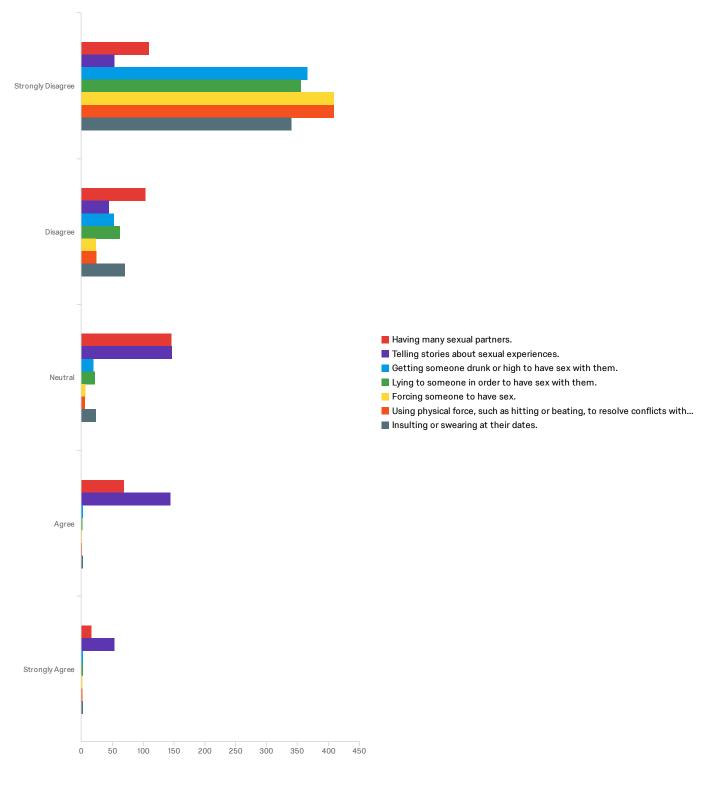
#	Field	Choice C	ount
0	Strongly Disagree	1.69%	8
1	Disagree	3.60%	17
2	Neutral	14.62%	69
3	Agree	46.19%	218
4	Strongly Agree	33.90%	160
			472

Showing rows 1 - 6 of 6

3.2 - Timing

#	Field	Minimum	Maximum	Mean	Std Deviation	Variance	Count
1	Timing - First Click	0.00	58.18	5.14	5.79	33.50	474
2	Timing - Last Click	0.00	61.40	5.76	6.46	41.67	474
3	Timing - Page Submit	0.79	62.00	7.04	6.99	48.89	474
4	Timing - Click Count	0.00	9.00	2.05	1.23	1.51	474

4.2 - To what extent would your friends approve of:

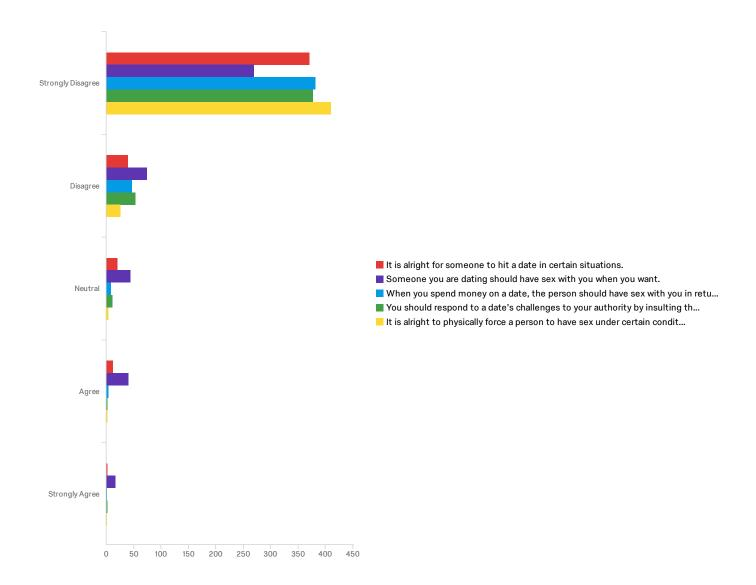


#	Field	Strongly Disagree	Disagree	Neutral	Agree	Strongly Agree	Total
1	Having many sexual partners.	24.66% 110	23.32% 104	32.74% 146	15.47% 69	3.81% 17	446
2	Telling stories about sexual experiences.	12.13% 54	10.11% 45	33.03% 147	32.58% 145	12.13% 54	445

#	Field	Strongly Disagree	Disagree	Neutral	Agree	Strongly Agree	Total
3	Getting someone drunk or high to have sex with them.	82.29% 367	11.88% 53	4.48% 20	0.67% 3	0.67% 3	446
4	Lying to someone in order to have sex with them.	79.82% 356	14.13% 63	4.93% 22	0.45% 2	0.67% 3	446
5	Forcing someone to have sex.	92.34% 410	5.41% 24	1.58% 7	0.23% 1	0.45% 2	444
6	Using physical force, such as hitting or beating, to resolve conflicts with dates.	92.34% 410	5.63% 25	1.35% 6	0.23% 1	0.45% 2	444
7	Insulting or swearing at their dates.	77.15% 341	16.06% 71	5.43% 24	0.68% 3	0.68% 3	442

Showing rows 1 - 7 of 7

4.3 - My friends tell me that:

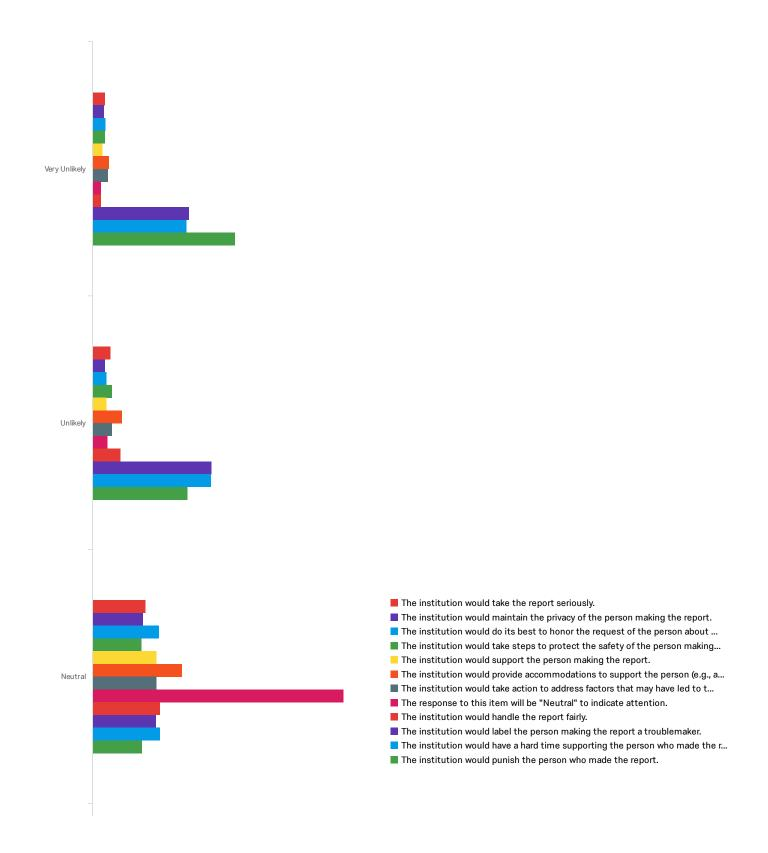


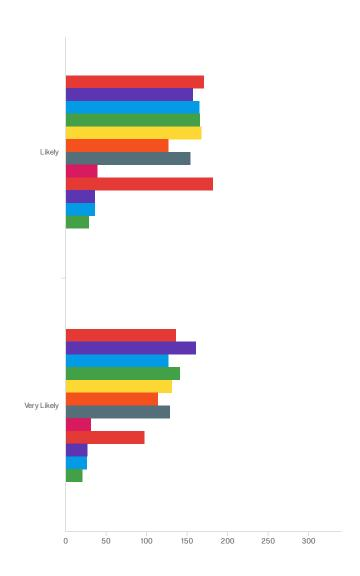
#	Field	Strongly Disagree	Disagree	Neutral	Agree	Strongly Agree	Total
1	It is alright for someone to hit a date in certain situations.	83.18% 371	8.97% 40	4.71% 21	2.69% 12	0.45% 2	446
2	Someone you are dating should have sex with you when you want.	60.54% 270	16.59% 74	9.87% 44	9.19% 41	3.81% 17	446
3	When you spend money on a date, the person should have sex with you in return.	86.23% 382	10.61% 47	2.03% 9	0.90% 4	0.23% 1	443
4	You should respond to a date's challenges to your authority by insulting them or putting them down.	84.75% 378	11.88% 53	2.47% 11	0.45% 2	0.45% 2	446
5	It is alright to physically force a person to have sex under certain conditions.	92.57% 411	5.86% 26	0.90% 4	0.45% 2	0.23% 1	444

4.4 - Timing

#	Field	Minimum	Maximum	Mean	Std Deviation	Variance	Count
1	Timing - First Click	0.41	954.30	14.70	48.86	2387.42	449
2	Timing - Last Click	6.23	1551.86	90.65	100.60	10119.67	449
3	Timing - Page Submit	10.32	1552.22	92.51	100.65	10131.04	449
4	Timing - Click Count	4.00	97.00	29.79	15.53	241.21	449

5.2 - The following statements describe how [Field-INSTITUTION] might handle it if a student reported an incident of sexual misconduct. Using the scale provided, please indicate the likelihood of each statement.





#	Field	Very Unlikely	Unlikely	Neutral	Likely	Very Likely	Total
1	The institution would take the report seriously.	3.67% 15	5.38% 22	15.89% 65	41.81% 171	33.25% 136	409
2	The institution would maintain the privacy of the person making the report.	3.42% 14	3.67% 15	15.16% 62	38.39% 157	39.36% 161	409
3	The institution would do its best to honor the request of the person about how to go forward with the case.	3.93% 16	4.18% 17	20.15% 82	40.54% 165	31.20% 127	407
4	The institution would take steps to protect the safety of the person making the report.	3.69% 15	5.91% 24	14.78% 60	40.89% 166	34.73% 141	406
5	The institution would support the person making the report.	2.95% 12	4.18% 17	19.41% 79	41.28% 168	32.19% 131	407
6	The institution would provide accommodations to support the person (e.g., academic, housing, safety).	4.91% 20	8.85% 36	27.03% 110	31.20% 127	28.01% 114	407
7	The institution would take action to address factors that may have led to the sexual misconduct.	4.69% 19	5.93% 24	19.51% 79	38.02% 154	31.85% 129	405

#	Field	Very Unlikely	Unlikely	Neutral	Likely	Very Likely	Total
8	The response to this item will be "Neutral" to indicate attention.	2.45% 10	4.41% 18	75.98% 310	9.56% 39	7.60% 31	408
9	The institution would handle the report fairly.	2.46% 10	8.37% 34	20.44% 83	44.83% 182	23.89% 97	406
10	The institution would label the person making the report a troublemaker.	29.24% 119	36.12% 147	19.16% 78	8.85% 36	6.63% 27	407
11	The institution would have a hard time supporting the person who made the report.	28.50% 116	35.87% 146	20.39% 83	8.85% 36	6.39% 26	407
12	The institution would punish the person who made the report.	43.56% 176	28.96% 117	15.10% 61	7.18% 29	5.20% 21	404

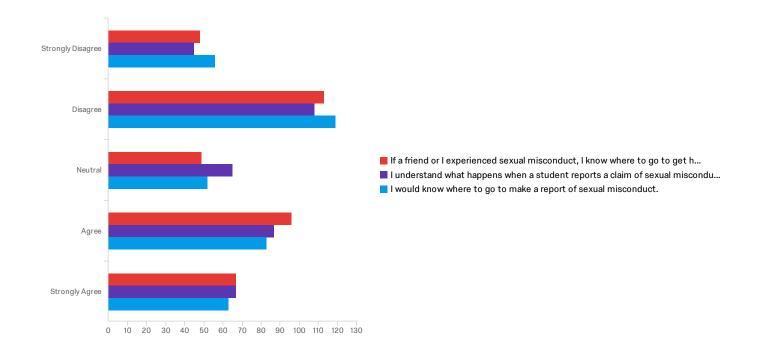
Showing rows 1 - 12 of 12

5.3 - Timing

#	Field	Minimum	Maximum	Mean	Std Deviation	Variance	Count
1	Timing - First Click	0.00	1059.16	15.65	61.01	3721.71	412
2	Timing - Last Click	0.00	1633.31	105.31	120.70	14568.98	412
3	Timing - Page Submit	11.34	1634.03	107.21	120.79	14589.66	412
4	Timing - Click Count	0.00	91.00	30.82	15.27	233.18	412

5.5 - Using the scale provided, please indicate your level of agreement with the following

statements.

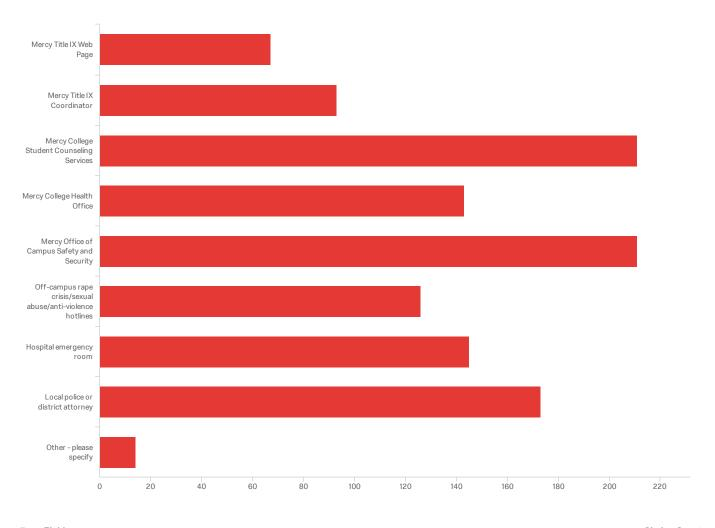


#	Field	Strongly Disagree	Disagree	Neutral	Agree	Strongly Agree	Total
1	If a friend or I experienced sexual misconduct, I know where to go to get help on campus.	12.87% 48	30.29% 113	13.14% 49	25.74% 96	17.96% 67	373
2	I understand what happens when a student reports a claim of sexual misconduct at [Field-INSTITUTION].	12.10% 45	29.03% 108	17.47% 65	23.39% 87	18.01% 67	372
3	I would know where to go to make a report of sexual misconduct.	15.01% 56	31.90% 119	13.94% 52	22.25% 83	16.89% 63	373

Showing rows 1 - 3 of 3

5.6 - If you experienced sexual violence on campus, where would you go for information

and help? (Select all that apply)



#	Field	Choice Count
1	Mercy Title IX Web Page	5.66% 67
2	Mercy Title IX Coordinator	7.86% 93
3	Mercy College Student Counseling Services	17.84% 211
4	Mercy College Health Office	12.09% 143
5	Mercy Office of Campus Safety and Security	17.84% 211
6	Off-campus rape crisis/sexual abuse/anti-violence hotlines	10.65% 126
7	Hospital emergency room	12.26% 145
8	Local police or district attorney	14.62% 173
9	Other - please specify	1.18% 14

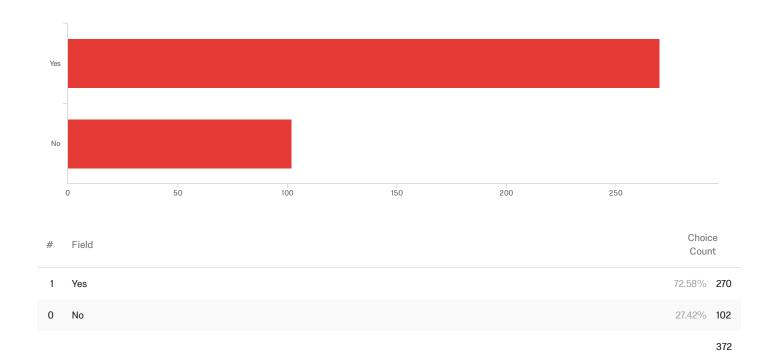
# Field	Choice Count
	1183
Showing rows 1 - 10 of 10	
Other - please specify	
Other - please specify	
Residential Advisor	
Resident Authority (RA)	
Residential Life office	
Depending on the severity and effect of the trauma, I may not say anything or go anywhere.	
Pact mentor	
I would not go to Mercy Title 9 office; Ana Gonzalez is not easy to work with and makes me feel incredibly uncomfortable.	
PACT Office	
Parents	
Residential Life staff (RA/RD)	
None	

pact

I don't know.

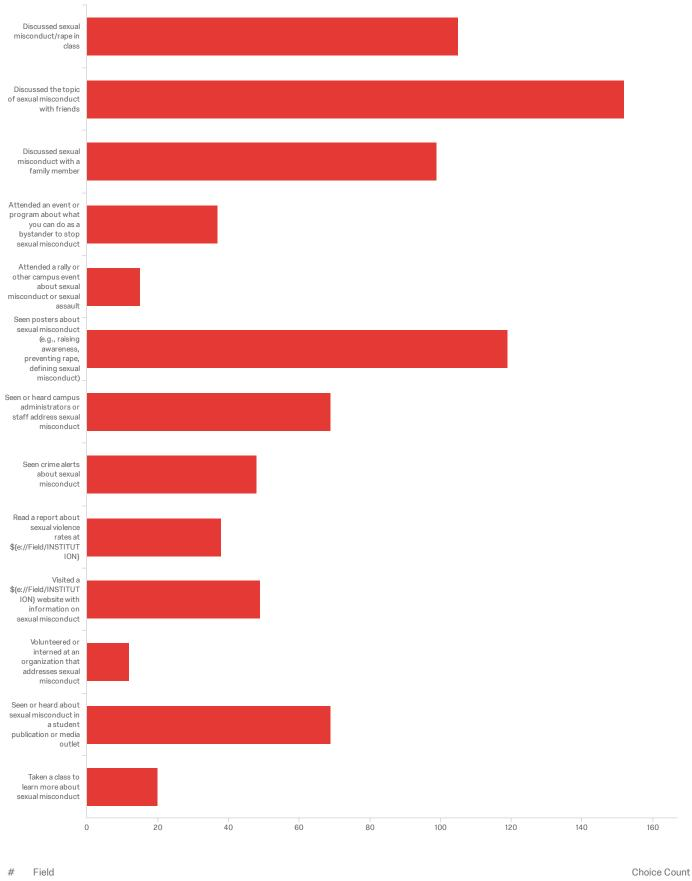
Mercy College PACT Office

5.7 - Before coming to [Field-INSTITUTION], had you received any information or education (that did not come from [Field-INSTITUTION]) about sexual misconduct?



Showing rows 1 - 3 of 3

5.8 - Since you came to [Field-INSTITUTION], which of the following have you done?								
Please check all that apply.								



Discussed sexual misconduct/rape in class 12.62% 105 1

2 Discussed the topic of sexual misconduct with friends

18.27% 152

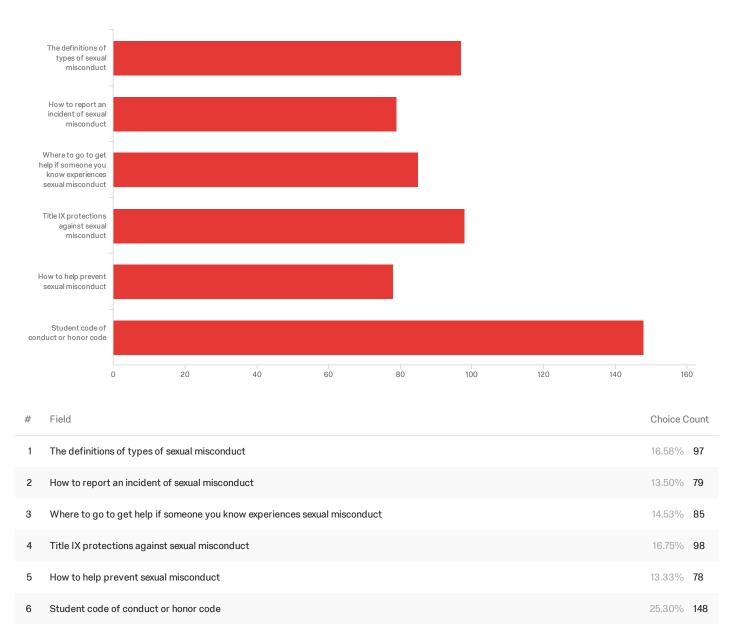
#	Field	Choice (Count
3	Discussed sexual misconduct with a family member	11.90%	99
4	Attended an event or program about what you can do as a bystander to stop sexual misconduct	4.45%	37
5	Attended a rally or other campus event about sexual misconduct or sexual assault	1.80%	15
6	Seen posters about sexual misconduct (e.g., raising awareness, preventing rape, defining sexual misconduct)	14.30%	119
7	Seen or heard campus administrators or staff address sexual misconduct	8.29%	69
8	Seen crime alerts about sexual misconduct	5.77%	48
9	Read a report about sexual violence rates at \${e://Field/INSTITUTION}	4.57%	38
10	Visited a \${e://Field/INSTITUTION} website with information on sexual misconduct	5.89%	49
11	Volunteered or interned at an organization that addresses sexual misconduct	1.44%	12
12	Seen or heard about sexual misconduct in a student publication or media outlet	8.29%	69
13	Taken a class to learn more about sexual misconduct	2.40%	20
			832

Showing rows 1 - 14 of 14

5.9 - Timing

#	Field	Minimum	Maximum	Mean	Std Deviation	Variance	Count
1	Timing - First Click	0.34	100.11	10.54	9.68	93.77	374
2	Timing - Last Click	11.59	2237.71	100.15	122.46	14996.39	374
3	Timing - Page Submit	25.16	2239.73	104.79	122.24	14942.43	374
4	Timing - Click Count	4.00	84.00	28.40	16.90	285.67	374

5.10 - Since coming to [Field-INSTITUTION], have you received written (e.g., brochures, emails) or verbal information (e.g., presentations, training) from anyone at [Field-INSTITUTION] about the following? Please check all that apply.



5.11 - Please use the following scale to indicate how aware you are of the function of the campus and community resources specifically related to sexual misconduct response at [Field-INSTITUTION] listed below.



#	Field	Not at all aware	Slightly aware	Somewhat aware	Very aware	Extremely aware	Total
5	Mercy Office of Campus Safety and Security	13.02% 44	16.86% 57	26.92% 91	25.15% 85	18.05% 61	338

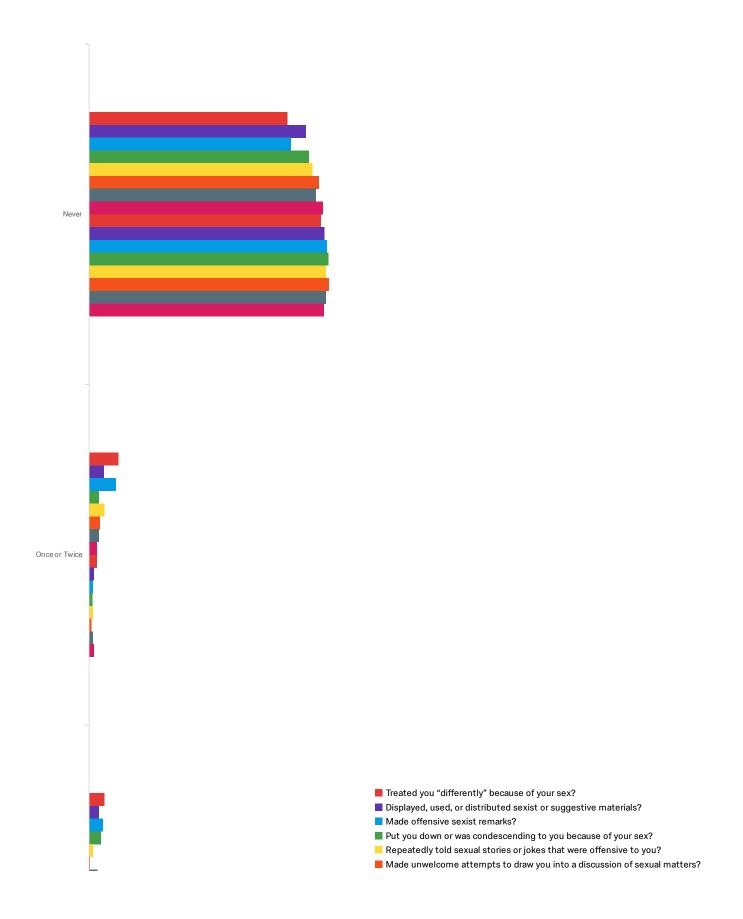
Showing rows 1 - 5 of 5

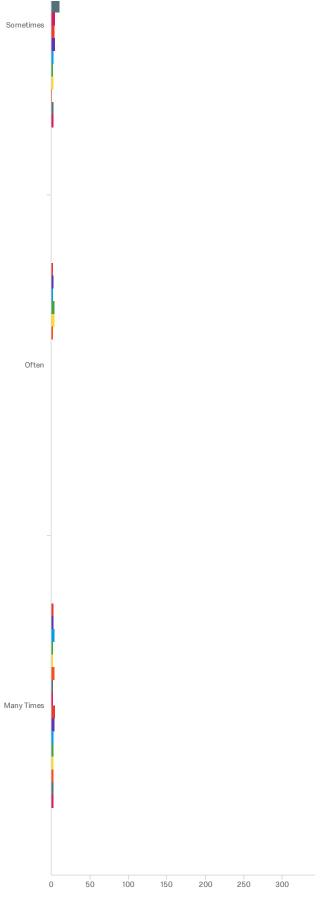
5.12 - Timing

#	Field	Minimum	Maximum	Mean	Std Deviation	Variance	Count
1	Timing - First Click	0.00	258.77	15.18	21.65	468.91	347
2	Timing - Last Click	0.00	273.71	48.22	35.16	1236.47	347
3	Timing - Page Submit	3.43	359.74	50.24	37.31	1392.08	347
4	Timing - Click Count	0.00	50.00	15.85	8.78	77.08	347

6.1 - Since you enrolled at [Field-INSTITUTION], have you been in a situation in which a

faculty member, instructor or staff member:





- Made offensive remarks about your appearance, body, or sexual activities?
- Made gestures or used body language of a sexual nature which embarrassed or...
- \blacksquare Made unwanted attempts to establish a romantic sexual relationship with you...
- Continued to ask you for dates, drinks, dinner, etc., even though you said ...
- Touched you in a way that made you feel uncomfortable?
- Made unwanted attempts to stroke, fondle, or kiss you?
- Made you feel like you were being bribed with a reward to engage in sexual ...
- Made you feel threatened with some sort of retaliation for not being sexual...
- Treated you badly for refusing to have sex?
- Implied better treatment if you were sexually cooperative?

Once or Sometimes Often Many Times Total

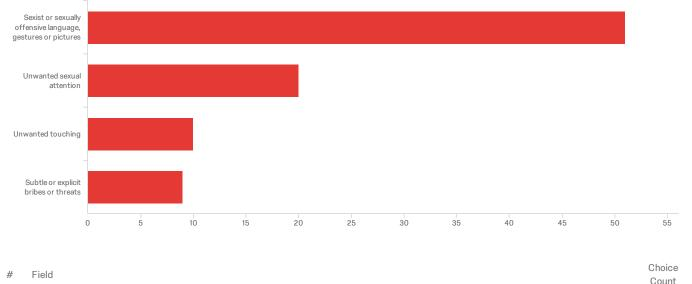
#	Field	Never	Once or Twice	Sometimes	Often	Many Times	Total
1	Treated you "differently" because of your sex?	80.37% 258	11.84% 38	6.23% 20	0.62% 2	0.93% 3	321
2	Displayed, used, or distributed sexist or suggestive materials?	88.13% 282	5.94% 19	4.06% 13	0.94% 3	0.94% 3	320
3	Made offensive sexist remarks?	81.62% 262	10.90% 35	5.61% 18	0.62% 2	1.25% 4	321
4	Put you down or was condescending to you because of your sex?	89.38% 286	4.06% 13	4.69% 15	1.25% 4	0.63% 2	320
5	Repeatedly told sexual stories or jokes that were offensive to you?	90.34% 290	6.23% 20	1.56% 5	1.25% 4	0.62% 2	321
6	Made unwelcome attempts to draw you into a discussion of sexual matters?	93.44% 299	4.38% 14	0.31% 1	0.63% 2	1.25% 4	320
7	Made offensive remarks about your appearance, body, or sexual activities?	91.90% 295	4.05% 13	3.43% 11	0.00% 0	0.62% 2	321
8	Made gestures or used body language of a sexual nature which embarrassed or offended you?	94.70% 304	3.12% 10	1.56% 5	0.00% 0	0.62% 2	321
9	Made unwanted attempts to establish a romantic sexual relationship with you despite your efforts to discourage it?	94.06% 301	3.13% 10	1.25% 4	0.00% 0	1.56% 5	320
10	Continued to ask you for dates, drinks, dinner, etc., even though you said "No"?	95.33% 306	1.87% 6	1.56% 5	0.00% 0	1.25% 4	321
11	Touched you in a way that made you feel uncomfortable?	96.56% 309	1.56% 5	0.94% 3	0.00% 0	0.94% 3	320
12	Made unwanted attempts to stroke, fondle, or kiss you?	97.19% 311	1.25% 4	0.63% 2	0.00% 0	0.94% 3	320
13	Made you feel like you were being bribed with a reward to engage in sexual behavior?	96.55% 308	1.57% 5	0.94% 3	0.00% 0	0.94% 3	319
14	Made you feel threatened with some sort of retaliation for not being sexually cooperative?	97.81% 312	0.94% 3	0.31% 1	0.00% 0	0.94% 3	319
15	Treated you badly for refusing to have sex?	96.55% 308	1.57% 5	0.94% 3	0.00% 0	0.94% 3	319
16	Implied better treatment if you were sexually cooperative?	96.21% 305	1.89% 6	0.95% 3	0.00% 0	0.95% 3	317

Showing rows 1 - 16 of 16

6.2 - Timing

#	Field	Minimum	Maximum	Mean	Std Deviation	Variance	Count
1	Timing - First Click	0.00	391.57	10.70	28.49	811.88	328
2	Timing - Last Click	0.00	853.71	70.14	86.32	7451.49	328
3	Timing - Page Submit	2.23	854.41	71.89	86.45	7472.96	328
4	Timing - Click Count	0.00	92.00	33.27	15.75	248.05	328

7.2 - The situation involved (check all that apply):

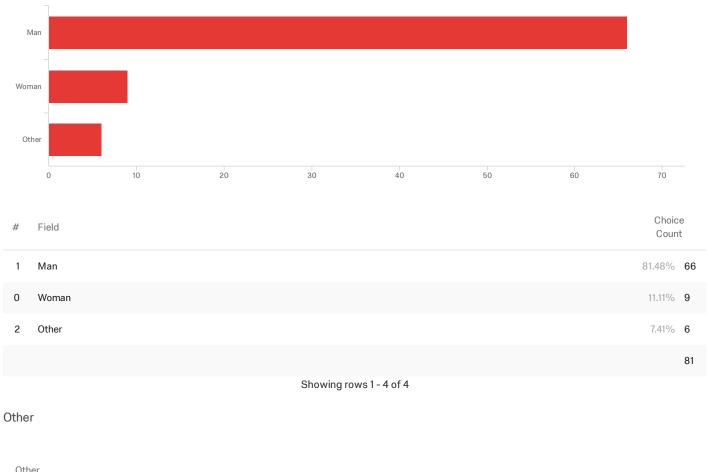


3 Unwanted touching 11.11% 10	#	Field	Count	
3 Unwanted touching 11.11% 10	1	Sexist or sexually offensive language, gestures or pictures	56.67%	51
	2	Unwanted sexual attention	22.22%	20
4 Subtle or explicit bribes or threats	3	Unwanted touching	11.11%	10
1 Subde of Suprior Stribes of Arroads	4	Subtle or explicit bribes or threats	10.00%	9

9

Showing rows 1 - 5 of 5

7.3 - Please describe the gender of the person(s) who committed the behavior.

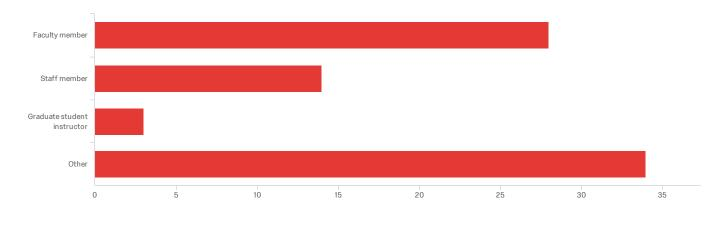


Other

N/a

Both

7.4 - Please describe the status of the person(s) who committed the behavior.



#	Field	Count	
1	Faculty member	35.44%	28
2	Staff member	17.72%	14
3	Graduate student instructor	3.80%	3
4	Other	43.04%	34

79

Showing rows 1 - 5 of 5

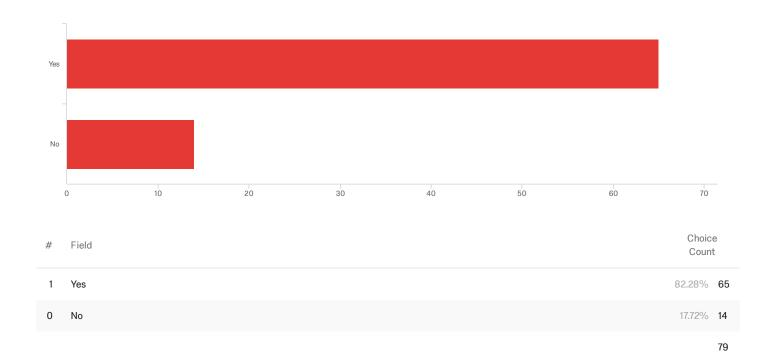
Other

Other Student Student Adjunct professor Student Student student Coworker at the cafe Peer

Student

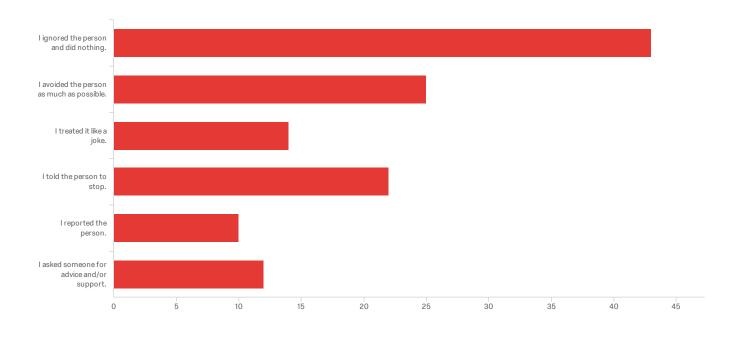
Other	
Student	
N/a	
students of the other sex	
Friend	
Basically all levels	
Undergraduate Student	
Student	
Staff and Faculty members	
Student	
Cafe Staff	
Professor	
GA	
student I was instructing	
Student	

7.5 - Did this happen on campus?



Showing rows 1 - 3 of 3 $\,$

7.6 - Please tell us how you reacted to the situation (check all that apply).



#	Field	Choice Count
1	I ignored the person and did nothing.	34.13% 43
2	I avoided the person as much as possible.	19.84% 25
3	I treated it like a joke.	11.11% 14
4	I told the person to stop.	17.46% 22
5	I reported the person.	7.94% 10
6	I asked someone for advice and/or support.	9.52% 12

126


Showing rows 1 - 7 of 7 $\,$

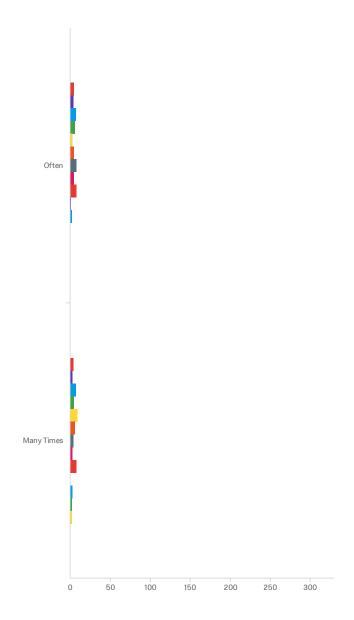
7.7 - Timing

#	Field	Minimum	Maximum	Mean	Std Deviation	Variance	Count
1	Timing - First Click	0.00	465.03	19.13	50.20	2519.76	103
2	Timing - Last Click	0.00	491.55	59.35	61.36	3765.46	103
3	Timing - Page Submit	3.48	493.81	64.94	60.66	3680.21	103
4	Timing - Click Count	0.00	57.00	15.70	11.54	133.20	103

8.1 - Since you enrolled at [Field-INSTITUTION], have you been in a situation in which a

student:





#	Field	Never	Once or Twice	Sometimes	Often	Many Times	Total
1	Treated you "differently" because of your sex?	79.15% 243	11.07% 34	6.84% 21	1.63% 5	1.30% 4	307
2	Displayed, used, or distributed sexist or suggestive materials?	89.54% 274	4.25% 13	3.92% 12	1.31% 4	0.98% 3	306
3	Made offensive sexist remarks?	80.46% 247	9.12% 28	5.86% 18	2.28% 7	2.28% 7	307
4	Put you down or was condescending to you because of your sex?	85.86% 261	6.91% 21	3.62% 11	1.97% 6	1.64% 5	304
5	Repeatedly told sexual stories or jokes that were offensive to you?	88.60% 272	6.51% 20	0.98% 3	0.98% 3	2.93% 9	307
6	Made unwelcome attempts to draw you into a discussion of sexual matters?	85.34% 262	7.82% 24	3.26% 10	1.63% 5	1.95% 6	307
7	Made offensive remarks about your appearance, body, or sexual activities?	84.69% 260	7.49% 23	3.91% 12	2.61% 8	1.30% 4	307

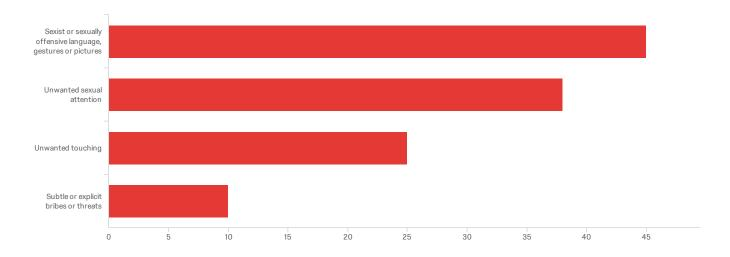
#	Field	Never	Once or Twice	Sometimes	Often	Many Times	Total
8	Made gestures or used body language of a sexual nature which embarrassed or offended you?	90.20% 276	4.90% 15	2.29% 7	1.63% 5	0.98% 3	306
9	Made unwanted attempts to establish a romantic sexual relationship with you despite your efforts to discourage it?	83.66% 256	8.50% 26	2.61% 8	2.61% 8	2.61% 8	306
10	A choice that indicates attention for this item would be, "Never."	99.34% 300	0.00% 0	0.33% 1	0.33% 1	0.00% 0	302
11	Sent or posted unwelcome sexual comments, jokes or pictures by text, email, Facebook or other electronic means?	90.55% 278	5.54% 17	2.28% 7	0.65% 2	0.98% 3	307
12	Spread unwelcome sexual rumors about you by text, email, Facebook or other electronic means?	95.75% 293	2.61% 8	0.98% 3	0.00% 0	0.65% 2	306
13	Called you gay or lesbian in a negative way by text, email, Facebook or other electronic means?	98.04% 300	0.98% 3	0.33% 1	0.00% 0	0.65% 2	306

Showing rows 1 - 13 of 13

8.2 - Timing

#	Field	Minimum	Maximum	Mean	Std Deviation	Variance	Count
1	Timing - First Click	0.00	312.87	7.05	18.14	329.17	311
2	Timing - Last Click	0.00	1460.29	49.68	95.26	9074.25	311
3	Timing - Page Submit	1.62	1504.87	51.68	97.58	9522.18	311
4	Timing - Click Count	0.00	82.00	27.83	13.37	178.86	311

9.2 - The situation involved (check all that apply):

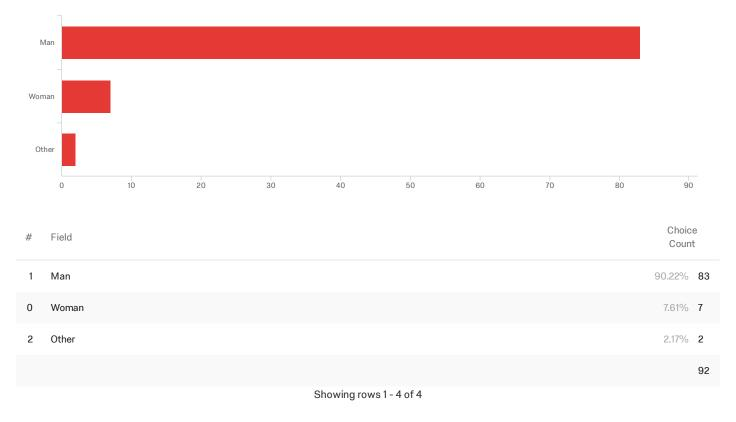


#	Field	Choic Coun	
1	Sexist or sexually offensive language, gestures or pictures	38.14%	45
2	Unwanted sexual attention	32.20%	38
3	Unwanted touching	21.19%	25
4	Subtle or explicit bribes or threats	8.47%	10

118

Showing rows 1 - 5 of 5

9.3 - Please describe the gender of the person(s) who committed the behavior.

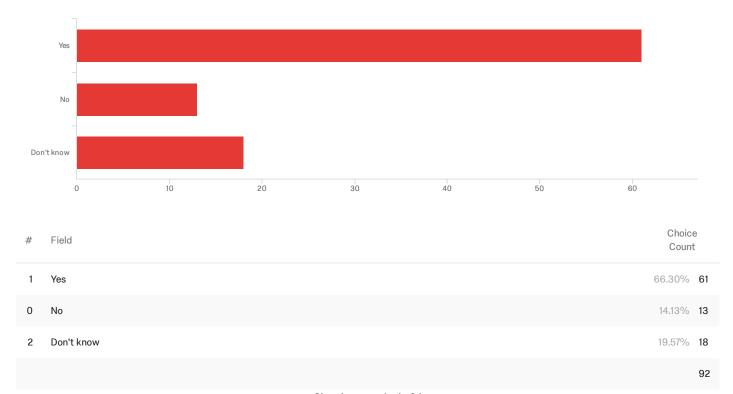


Other

Other

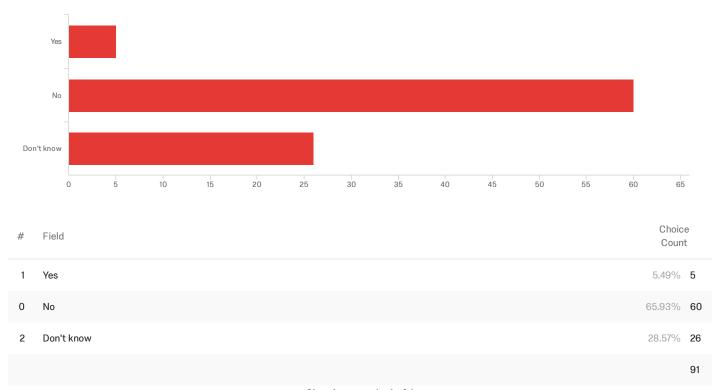
Adjunct professor

9.4 - Was the other person an undergraduate student at [Field-INSTITUTION]?



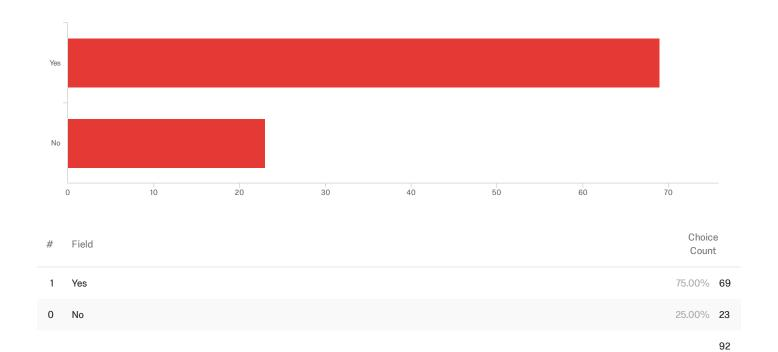
Showing rows 1 - 4 of 4

9.5 - Was the other person a graduate or professional student at [Field-INSTITUTION]?



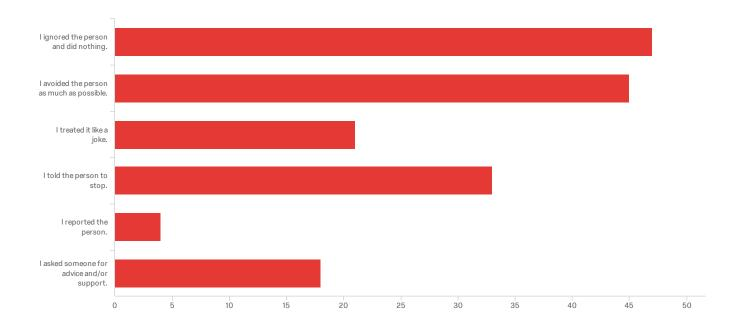
Showing rows 1 - 4 of 4

9.6 - Did this happen on campus?



Showing rows 1 - 3 of 3 $\,$

9.7 - Please tell us how you reacted to the situation (check all that apply).



#	Field	Choice Count
1	I ignored the person and did nothing.	27.98% 47
2	I avoided the person as much as possible.	26.79% 45
3	I treated it like a joke.	12.50% 21
4	I told the person to stop.	19.64% 33
5	I reported the person.	2.38% 4
6	I asked someone for advice and/or support.	10.71% 18

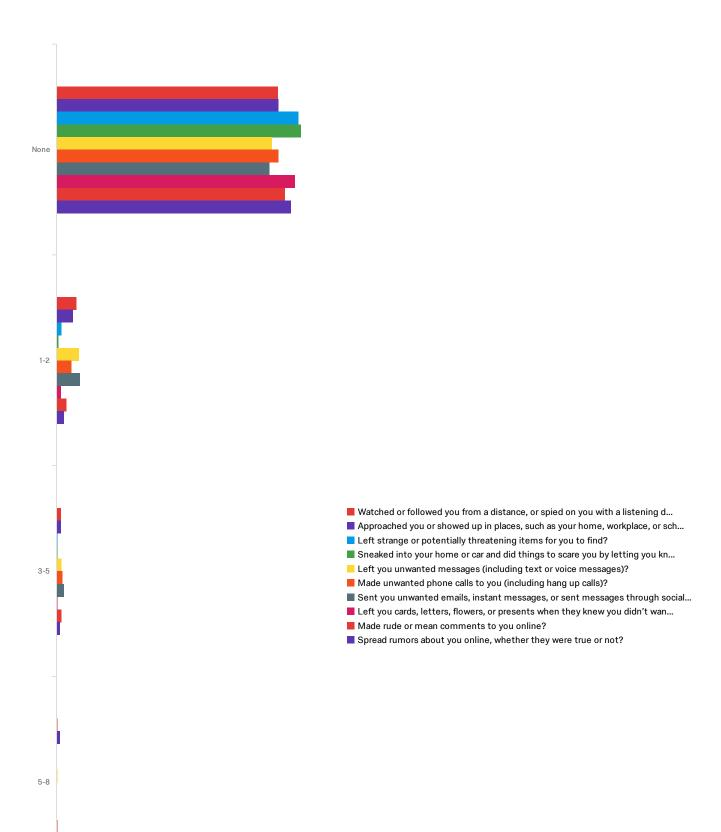
168

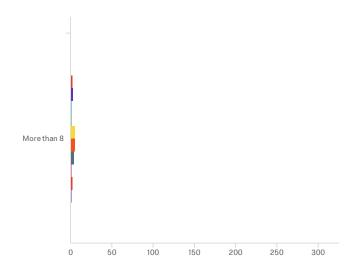
Showing rows 1 - 7 of 7

9.8 - Timing

#	Field	Minimum	Maximum	Mean	Std Deviation	Variance	Count
1	Timing - First Click	0.00	738.79	27.21	91.89	8444.11	107
2	Timing - Last Click	0.00	752.02	60.71	95.59	9136.71	107
3	Timing - Page Submit	1.60	753.36	65.42	97.40	9487.70	107
4	Timing - Click Count	0.00	55.00	17.00	11.58	134.17	107

you enrolled at [Field-INSTITUTION]?





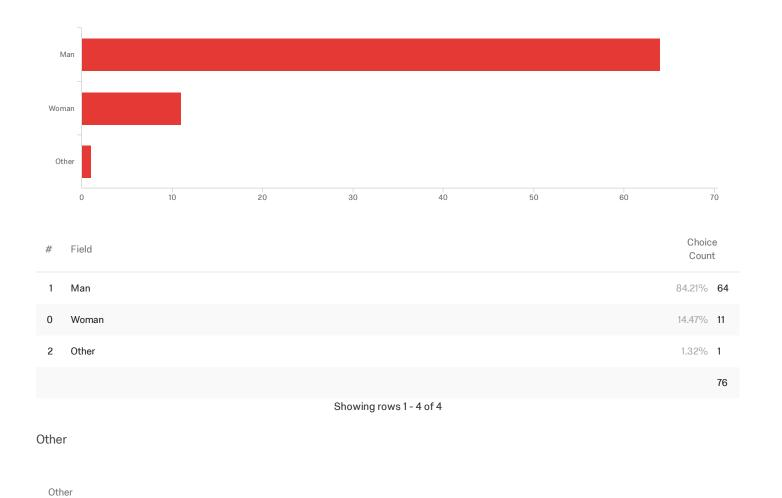
#	Field	None	1-2	3-5	5-8	More than 8	Total
1	Watched or followed you from a distance, or spied on you with a listening device, camera, or GPS [global positioning system]?	89.33% 268	8.00% 24	1.67% 5	0.33% 1	0.67% 2	300
2	Approached you or showed up in places, such as your home, workplace, or school when you didn't want them to be there?	89.37% 269	6.64% 20	1.66% 5	1.33% 4	1.00% 3	301
3	Left strange or potentially threatening items for you to find?	97.34% 293	1.99% 6	0.33% 1	0.00% 0	0.33% 1	301
4	Sneaked into your home or car and did things to scare you by letting you know they had been there?	98.67% 296	0.67% 2	0.33% 1	0.00% 0	0.33% 1	300
5	Left you unwanted messages (including text or voice messages)?	87.00% 261	9.00% 27	2.00% 6	0.33% 1	1.67% 5	300
6	Made unwanted phone calls to you (including hang up calls)?	89.97% 269	6.02% 18	2.34% 7	0.00% 0	1.67% 5	299
7	Sent you unwanted emails, instant messages, or sent messages through social media apps?	86.29% 258	9.36% 28	3.01% 9	0.00% 0	1.34% 4	299
8	Left you cards, letters, flowers, or presents when they knew you didn't want them to?	97.64% 289	1.69% 5	0.34% 1	0.00% 0	0.34% 1	296
9	Made rude or mean comments to you online?	92.95% 277	4.03% 12	2.01% 6	0.34% 1	0.67% 2	298
10	Spread rumors about you online, whether they were true or not?	95.30% 284	3.02% 9	1.34% 4	0.00% 0	0.34% 1	298

Showing rows 1 - 10 of 10

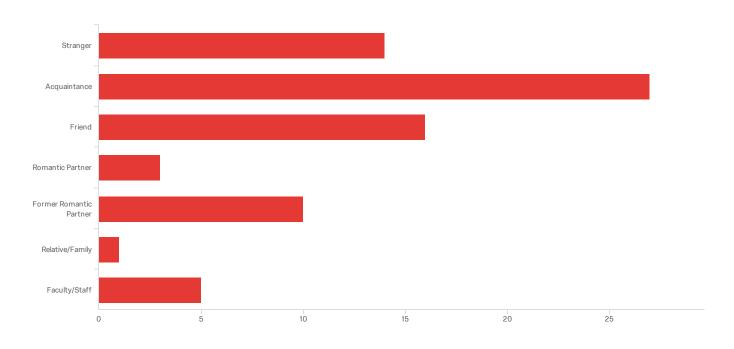
10.2 - Timing

#	Field	Minimum	Maximum	Mean	Std Deviation	Variance	Count
1	Timing - First Click	0.00	2241.70	21.09	134.56	18106.59	303
2	Timing - Last Click	0.00	2271.14	55.23	144.01	20737.69	303
3	Timing - Page Submit	2.36	2272.30	56.88	144.65	20923.26	303
4	Timing - Click Count	0.00	52.00	22.13	10.62	112.69	303

11.2 - Please describe the gender of the person(s) who committed the behavior.



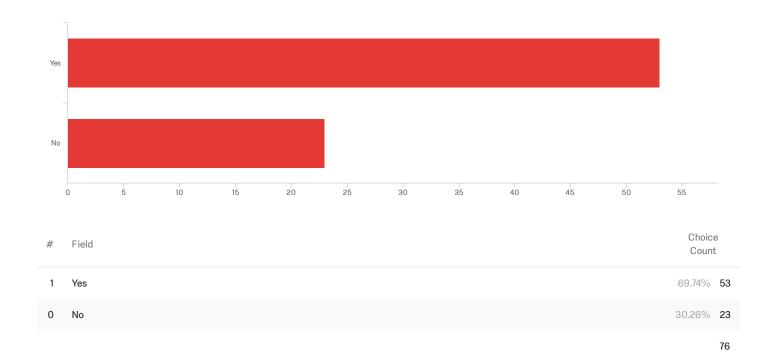
11.3 - What was your relationship to the other person?



#	Field	Choice Count
1	Stranger	18.42% 14
2	Acquaintance	35.53% 27
3	Friend	21.05% 16
4	Romantic Partner	3.95% 3
5	Former Romantic Partner	13.16% 10
6	Relative/Family	1.32% 1
7	Faculty/Staff	6.58% 5
		76

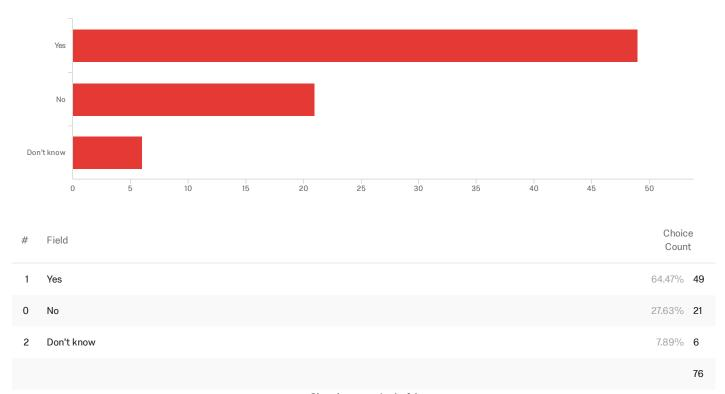
Showing rows 1 - 8 of 8

11.4 - Did this happen on campus?



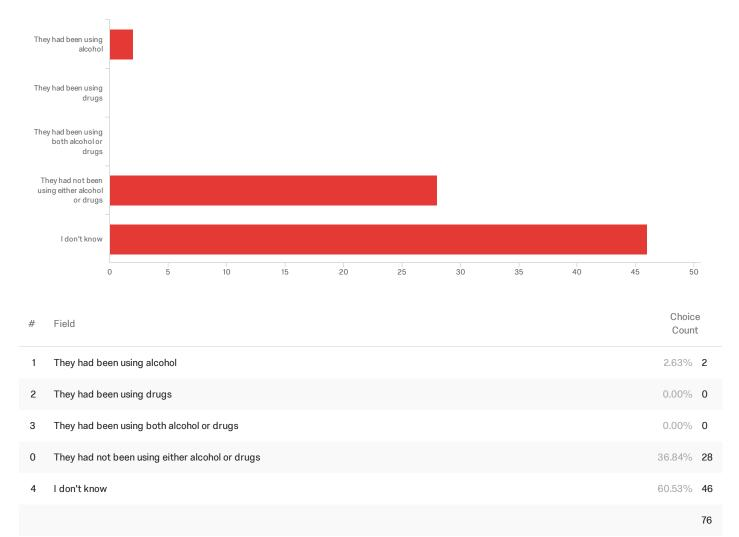
Showing rows 1 - 3 of 3 $\,$

11.5 - Was the other person a student at [Field-INSTITUTION]?



Showing rows 1 - 4 of 4

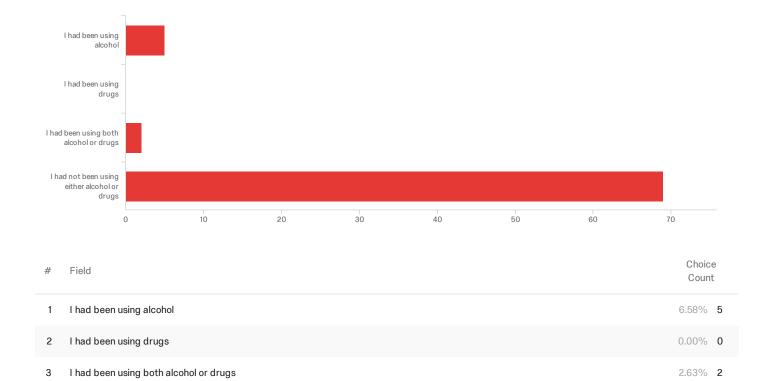
11.6 - Had the other person been using alcohol or drugs just prior to the incident?



Showing rows 1 - 6 of 6

11.7 - Had you been using alcohol or drugs just prior to the incident?

I had not been using either alcohol or drugs



90.79% 69


76

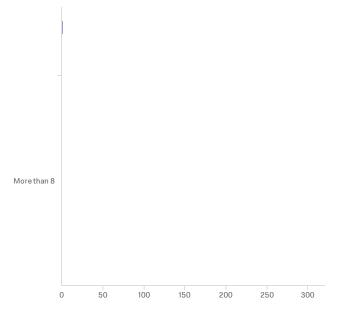
Showing rows 1 - 5 of 5

11.8 - Timing

#	Field	Minimum	Maximum	Mean	Std Deviation	Variance	Count
1	Timing - First Click	0.56	113.87	7.16	12.99	168.70	81
2	Timing - Last Click	6.43	131.53	35.32	20.34	413.86	81
3	Timing - Page Submit	7.96	132.48	36.93	20.33	413.28	81
4	Timing - Click Count	1.00	36.00	16.12	9.10	82.85	81

12.1 - Now we are going to repeat the same list of questions, but instead ask how many times you have done the following things to one or more people since you enrolled at [Field-INSTITUTION]?





#	Field	None	1-2	3-5	5-8	More than 8	Total
1	Watched or followed them from a distance, or spied on with a listening device, camera, or GPS [global positioning system]?	98.98% 291	0.34% 1	0.68% 2	0.00% 0	0.00% 0	294
2	Approached them at places, such as their home, workplace, or school when they didn't want you to be there?	98.30% 289	1.02% 3	0.68% 2	0.00% 0	0.00% 0	294
3	Left strange or potentially threatening items for them to find?	99.66% 292	0.00% 0	0.34% 1	0.00% 0	0.00% 0	293
4	Sneaked into their home or car and did things to scare them by letting them know you had been there?	99.32% 291	0.00% 0	0.68% 2	0.00% 0	0.00% 0	293
5	Left unwanted messages for them (including text or voice messages)?	96.94% 285	2.72% 8	0.00% 0	0.34% 1	0.00% 0	294
6	Made unwanted phone calls to them (including hang up calls)?	98.30% 289	1.36% 4	0.34% 1	0.00% 0	0.00% 0	294
7	Sent them unwanted emails, instant messages, or sent messages through social media apps?	96.94% 285	2.72% 8	0.34% 1	0.00% 0	0.00% 0	294
8	Left cards, letters, flowers, or presents when you knew they didn't want you to?	99.32% 291	0.34% 1	0.34% 1	0.00% 0	0.00% 0	293
9	Made rude or mean comments to them anyone online?	98.30% 289	1.36% 4	0.34% 1	0.00% 0	0.00% 0	294
10	Spread rumors about them online, whether they were true or not?	98.98% 291	0.68% 2	0.00% 0	0.34% 1	0.00% 0	294

Showing rows 1 - 10 of 10

12.2 - Timing

#	Field	Minimum	Maximum	Mean	Std Deviation	Variance	Count
1	Timing - First Click	0.00	257.28	9.45	17.42	303.44	296
2	Timing - Last Click	0.00	268.17	24.96	19.89	395.52	296
3	Timing - Page Submit	2.18	268.77	26.35	19.98	399.38	296
4	Timing - Click Count	0.00	47.00	20.89	9.43	88.86	296

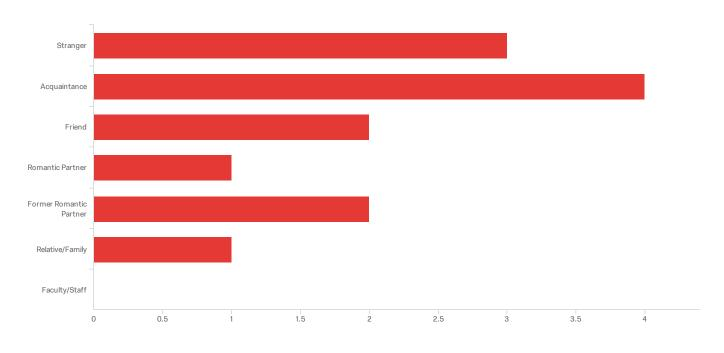


This page of the report did not export correctly.

Please export this report again. If the problem persists, contact Qualtrics Support.

https://www.qualtrics.com/support-center/

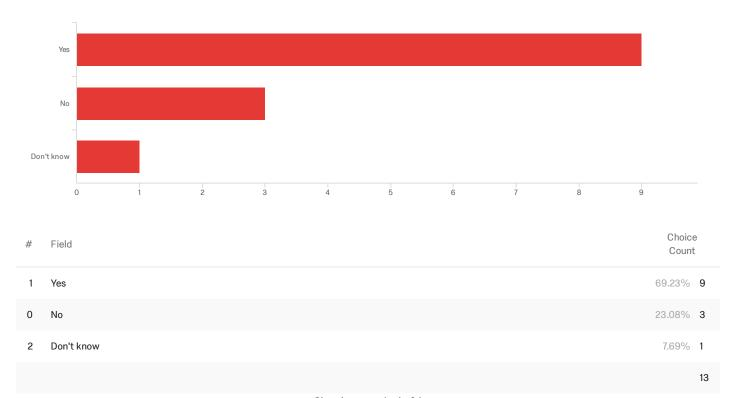
13.3 - What was your relationship to the other person?



#	Field	Choice Count
1	Stranger	23.08% 3
2	Acquaintance	30.77% 4
3	Friend	15.38% 2
4	Romantic Partner	7.69% 1
5	Former Romantic Partner	15.38% 2
6	Relative/Family	7.69% 1
7	Faculty/Staff	0.00% 0
		13

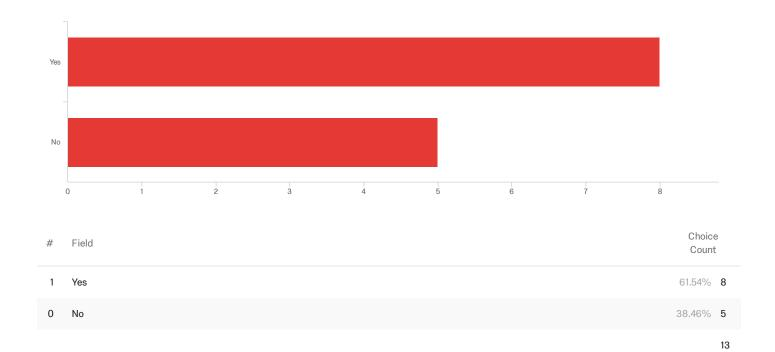
Showing rows 1 - 8 of 8

13.4 - Was the other person a student at [Field-INSTITUTION]?



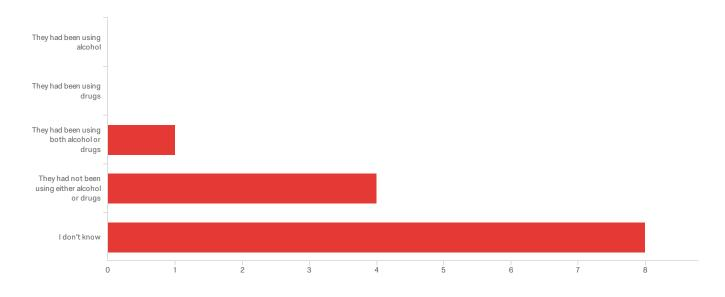
Showing rows 1 - 4 of 4

13.5 - Did this happen on campus?



Showing rows 1 - 3 of 3

13.6 - Had the other person been using alcohol or drugs just prior to the incident?



#	Field	Choice Count	
1	They had been using alcohol	0.00%	0
2	They had been using drugs	0.00%	0
3	They had been using both alcohol or drugs	7.69%	1
0	They had not been using either alcohol or drugs	30.77%	4
4	I don't know	61.54%	8
			13

Showing rows 1 - 6 of 6

13.7 - Had you been using alcohol or drugs just prior to the incident?

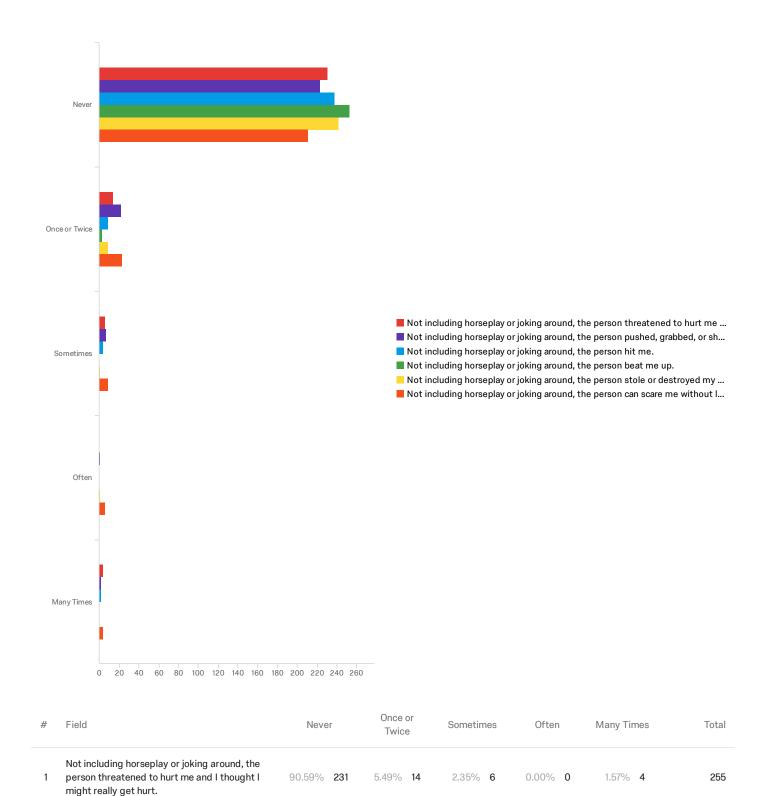


Showing rows 1 - 5 of 5

13.8 - Timing

#	Field	Minimum	Maximum	Mean	Std Deviation	Variance	Count
1	Timing - First Click	1.30	26.03	7.55	6.55	42.94	14
2	Timing - Last Click	10.16	213.10	36.19	49.81	2480.99	14
3	Timing - Page Submit	10.90	214.81	37.40	50.00	2500.35	14
4	Timing - Click Count	4.00	25.00	13.86	6.97	48.55	14

14.1 - Answer the next questions about any hook-up, boyfriend, girlfriend, husband, or wife you have had, including exes, regardless of the length of the relationship since you enrolled at [Field-INSTITUTION].



#	Field	Never	Once or Twice	Sometimes	Often	Many Times	Total
2	Not including horseplay or joking around, the person pushed, grabbed, or shook me.	87.45% 223	8.63% 22	2.75% 7	0.39% 1	0.78% 2	255
3	Not including horseplay or joking around, the person hit me.	94.07% 238	3.56% 9	1.58% 4	0.00% 0	0.79% 2	253
4	Not including horseplay or joking around, the person beat me up.	98.83% 253	1.17% 3	0.00% 0	0.00% 0	0.00% 0	256
5	Not including horseplay or joking around, the person stole or destroyed my property.	95.65% 242	3.56% 9	0.40% 1	0.40% 1	0.00% 0	253
6	Not including horseplay or joking around, the person can scare me without laying a hand on me.	83.40% 211	9.09% 23	3.56% 9	2.37% 6	1.58% 4	253

Showing rows 1 - 6 of 6

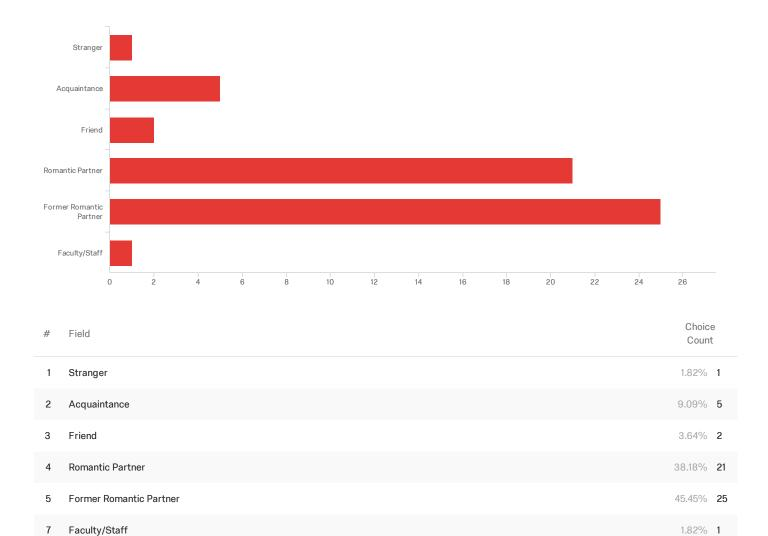
14.2 - Timing

#	Field	Minimum	Maximum	Mean	Std Deviation	Variance	Count
1	Timing - First Click	0.00	1514.20	15.79	89.62	8032.36	290
2	Timing - Last Click	0.00	1525.86	38.03	91.77	8421.30	290
3	Timing - Page Submit	1.33	1526.46	39.36	91.73	8414.69	290
4	Timing - Click Count	0.00	86.00	15.92	12.96	167.93	290

15.2 - Please describe the gender of the person(s) who committed the behavior.



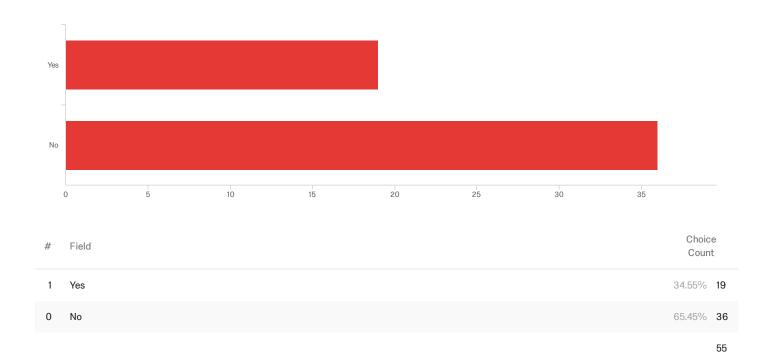
15.3 - What was your relationship to the other person?



55

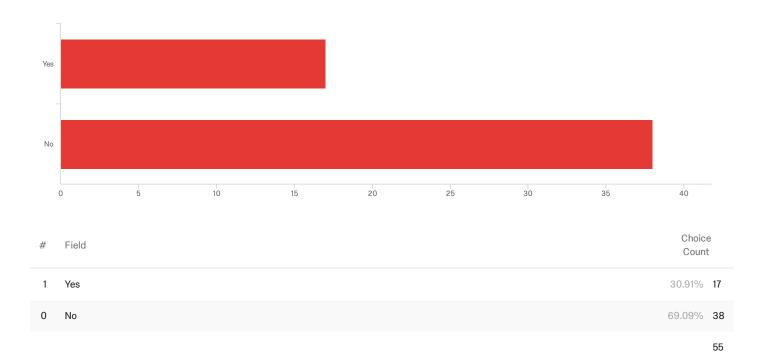
Showing rows 1 - 7 of 7

15.4 - Was this person a student at [Field-INSTITUTION]?



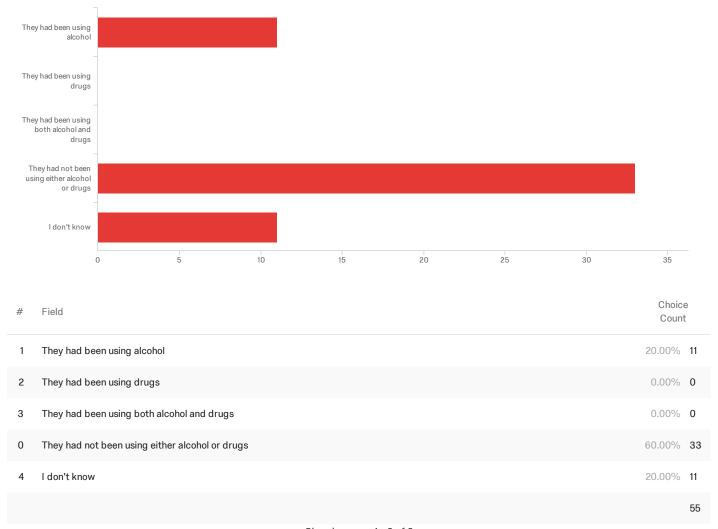
Showing rows 1 - 3 of 3

15.5 - Did this happen on campus?



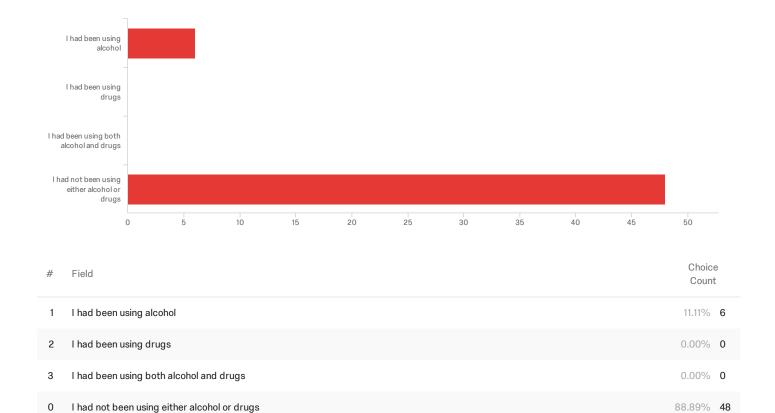
Showing rows 1 - 3 of 3

15.6 - Had the other person been using alcohol or drugs just prior to the incident?



Showing rows 1 - 6 of 6

15.7 - Had you been using alcohol or drugs just prior to the incident?



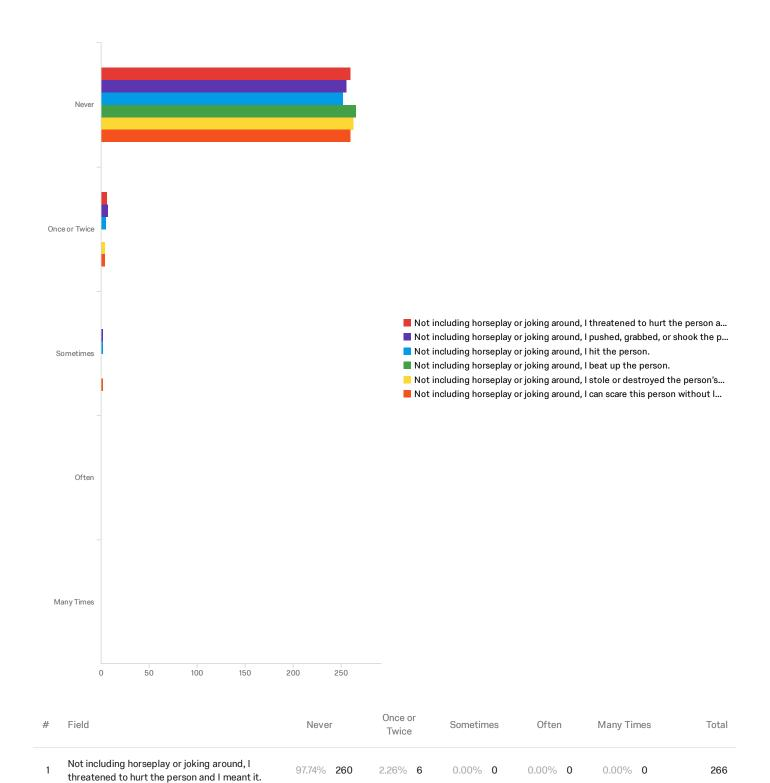
Showing rows 1 - 5 of 5

54

15.8 - Timing

#	Field	Minimum	Maximum	Mean	Std Deviation	Variance	Count
1	Timing - First Click	0.98	38.51	5.67	6.24	38.95	56
2	Timing - Last Click	9.80	125.99	28.27	17.91	320.59	56
3	Timing - Page Submit	10.48	130.60	29.81	18.33	336.04	56
4	Timing - Click Count	5.00	36.00	15.66	8.85	78.33	56

16.1 - Answer the next questions about any hook-up, boyfriend, girlfriend, husband, or wife you have had, including exes, regardless of the length of the relationship since you enrolled at [Field-INSTITUTION].



#	Field	Never	Once or Twice	Sometimes	Often	Many Times	Total
2	Not including horseplay or joking around, I pushed, grabbed, or shook the person.	96.60% 256	2.64% 7	0.75% 2	0.00% 0	0.00% 0	265
3	Not including horseplay or joking around, I hit the person.	97.30% 252	1.93% 5	0.77% 2	0.00% 0	0.00% 0	259
4	Not including horseplay or joking around, I beat up the person.	100.00% 266	0.00% 0	0.00% 0	0.00% 0	0.00% 0	266
5	Not including horseplay or joking around, I stole or destroyed the person's property.	98.50% 263	1.50% 4	0.00% 0	0.00% 0	0.00% 0	267
6	Not including horseplay or joking around, I can scare this person without laying a hand on them.	97.74% 260	1.50% 4	0.75% 2	0.00% 0	0.00% 0	266

Showing rows 1 - 6 of 6

16.2 - Timing

#	Field	Minimum	Maximum	Mean	Std Deviation	Variance	Count
1	Timing - First Click	0.00	83.68	6.29	8.64	74.58	285
2	Timing - Last Click	0.00	993.49	19.11	59.10	3493.05	285
3	Timing - Page Submit	1.84	995.03	20.31	59.17	3501.04	285
4	Timing - Click Count	0.00	68.00	13.28	8.81	77.53	285

17.2 - The other person was a:

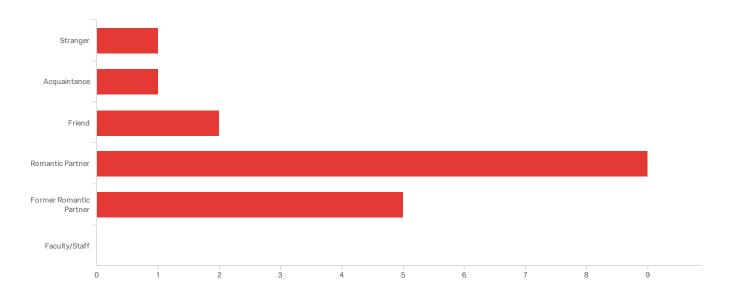


Showing rows 1 - 4 of 4

Other

Other

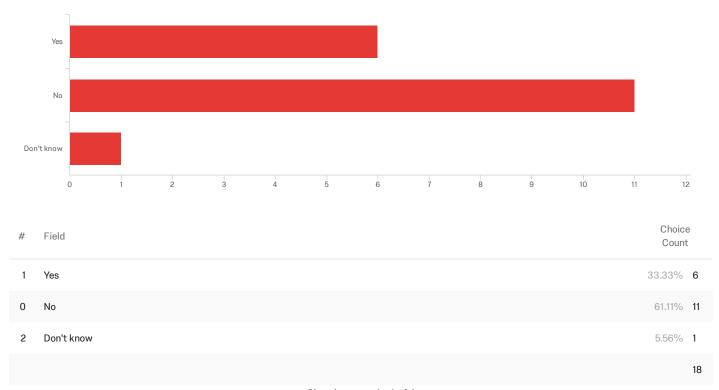
17.3 - What was your relationship to the other person?



#	Field	Choice Count
1	Stranger	5.56% 1
2	Acquaintance	5.56% 1
3	Friend	11.11% 2
4	Romantic Partner	50.00% 9
5	Former Romantic Partner	27.78% 5
7	Faculty/Staff	0.00% 0

18

17.4 - Was this person a student at [Field-INSTITUTION]?



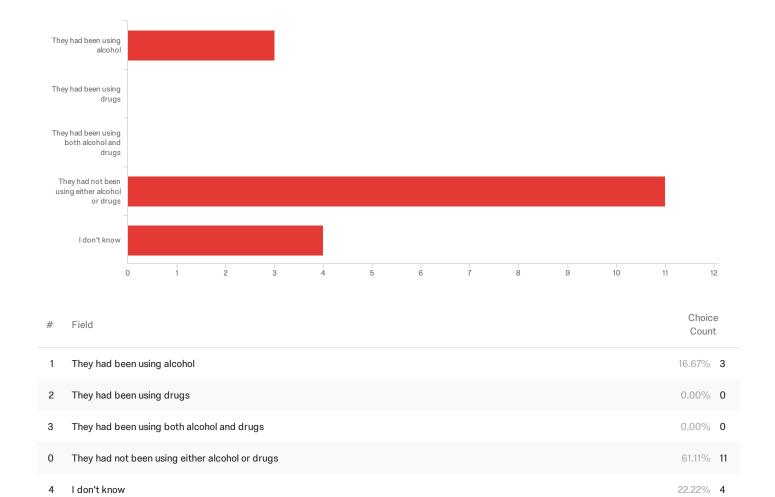
Showing rows 1 - 4 of 4

17.5 - Did this happen on campus?



Showing rows 1 - 3 of 3

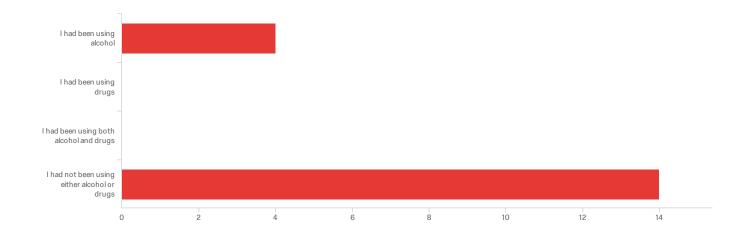
17.6 - Had the other person been using alcohol or drugs just prior to the incident?



Showing rows 1 - 6 of 6

18

17.7 - Had you been using alcohol or drugs just prior to the incident?



#	Field	Choice Count
1	I had been using alcohol	22.22% 4
2	I had been using drugs	0.00% 0
3	I had been using both alcohol and drugs	0.00% 0
0	I had not been using either alcohol or drugs	77.78% 14

18

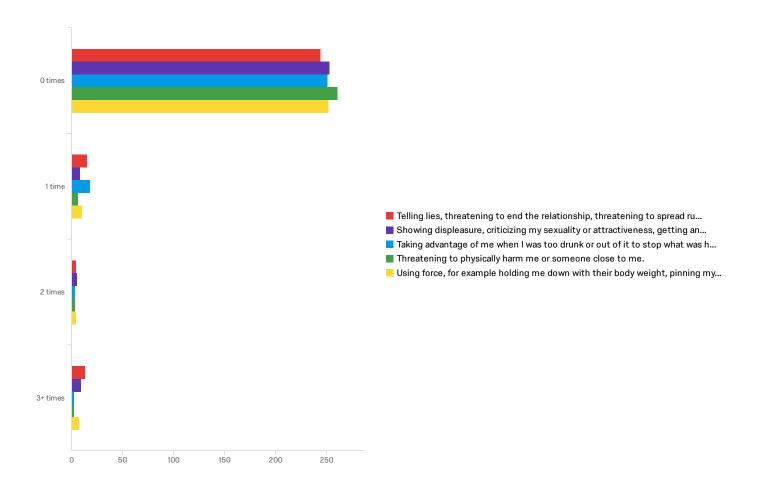
Showing rows 1 - 5 of 5

17.8 - Timing

#	Field	Minimum	Maximum	Mean	Std Deviation	Variance	Count
1	Timing - First Click	1.10	17.13	4.28	3.99	15.95	18
2	Timing - Last Click	7.99	47.70	22.39	10.44	108.94	18
3	Timing - Page Submit	9.71	48.92	23.68	10.44	109.09	18
4	Timing - Click Count	6.00	27.00	17.39	6.09	37.13	18

18.2 - Someone fondled, kissed, or rubbed up against the private areas of my body (lips,

breast/chest, crotch or butt) or removed some of my clothes without my consent (but did not attempt sexual penetration) by:



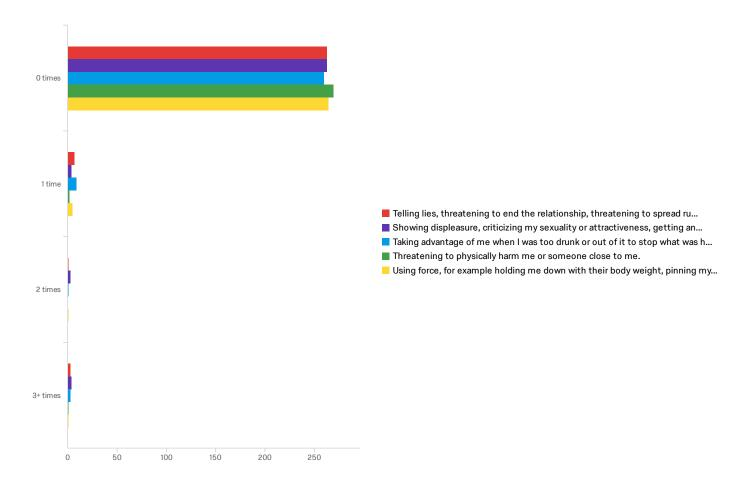
#	Field	0 times	1 time	2 times	3+ times	Total
1	Telling lies, threatening to end the relationship, threatening to spread rumors about me, making promises I knew were untrue, or continually verbally pressuring me after I said I didn't want to.	88.41% 244	5.43% 15	1.45% 4	4.71% 13	276
2	Showing displeasure, criticizing my sexuality or attractiveness, getting angry but not using physical force, after I said I didn't want to.	92.00% 253	2.91% 8	1.82% 5	3.27% 9	275
3	Taking advantage of me when I was too drunk or out of it to stop what was happening.	91.61% 251	6.57% 18	1.09% 3	0.73% 2	274
4	Threatening to physically harm me or someone close to me.	95.96% 261	2.21% 6	1.10% 3	0.74% 2	272
5	Using force, for example holding me down with their body weight, pinning my arms, or having a weapon.	92.31% 252	3.66% 10	1.47% 4	2.56% 7	273

18.3 - Timing

#	Field	Minimum	Maximum	Mean	Std Deviation	Variance	Count
1	Timing - First Click	0.47	167.46	9.96	13.02	169.45	278
2	Timing - Last Click	0.47	170.34	26.44	20.00	400.09	278
3	Timing - Page Submit	1.55	170.66	27.88	20.09	403.75	278
4	Timing - Click Count	1.00	34.00	11.47	5.96	35.58	278

18.4 - Someone had oral sex with me or made me perform oral sex on them without my

consent by:



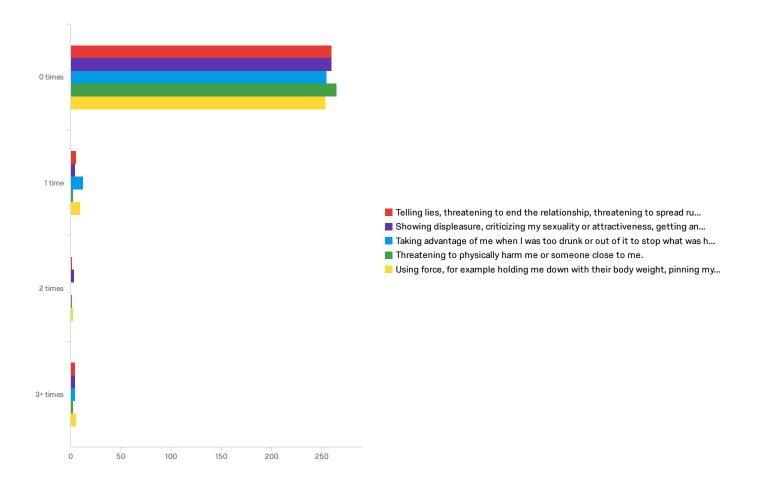
#	Field	0 times	1 time	2 times	3+ times	Total
1	Telling lies, threatening to end the relationship, threatening to spread rumors about me, making promises I knew were untrue, or continually verbally pressuring me after I said I didn't want to.	95.99% 263	2.55% 7	0.36% 1	1.09% 3	274
2	Showing displeasure, criticizing my sexuality or attractiveness, getting angry but not using physical force, after I said I didn't want to.	95.99% 263	1.46% 4	1.09% 3	1.46% 4	274
3	Taking advantage of me when I was too drunk or out of it to stop what was happening.	95.24% 260	3.30% 9	0.37% 1	1.10% 3	273
4	Threatening to physically harm me or someone close to me.	98.90% 270	0.73% 2	0.00% 0	0.37% 1	273
5	Using force, for example holding me down with their body weight, pinning my arms, or having a weapon.	97.43% 265	1.84% 5	0.37% 1	0.37% 1	272

18.5 - Timing

#	Field	Minimum	Maximum	Mean	Std Deviation	Variance	Count
1	Timing - First Click	0.19	162.51	5.51	11.54	133.17	277
2	Timing - Last Click	0.32	167.01	13.03	14.64	214.19	277
3	Timing - Page Submit	2.17	168.54	14.29	14.71	216.51	277
4	Timing - Click Count	1.00	35.00	10.35	5.03	25.26	277

18.6 - Someone put their penis, fingers, or other objects into my vagina without my

consent by:



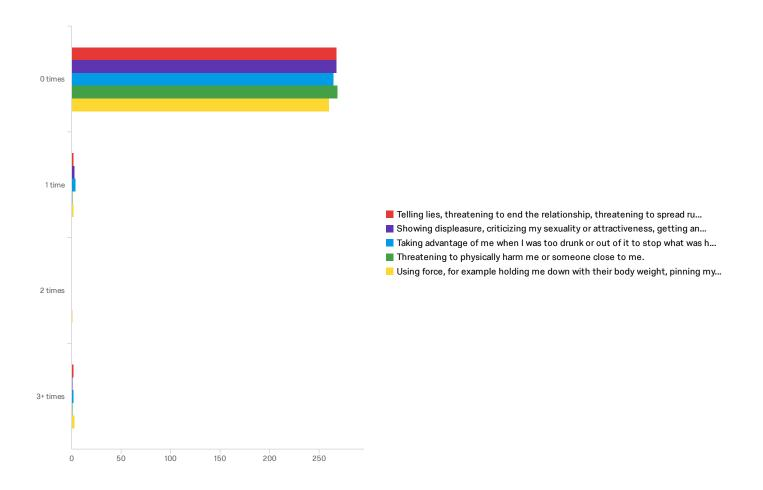
#	Field	0 times	1 time	2 times	3+ times	Total
1	Telling lies, threatening to end the relationship, threatening to spread rumors about me, making promises I knew were untrue, or continually verbally pressuring me after I said I didn't want to.	96.30% 260	1.85% 5	0.37% 1	1.48% 4	270
2	Showing displeasure, criticizing my sexuality or attractiveness, getting angry but not using physical force, after I said I didn't want to.	95.94% 260	1.48% 4	1.11% 3	1.48% 4	271
3	Taking advantage of me when I was too drunk or out of it to stop what was happening.	94.10% 255	4.43% 12	0.00% 0	1.48% 4	271
4	Threatening to physically harm me or someone close to me.	98.15% 265	0.74% 2	0.37% 1	0.74% 2	270
5	Using force, for example holding me down with their body weight, pinning my arms, or having a weapon.	94.07% 254	3.33% 9	0.74% 2	1.85% 5	270

18.7 - Timing

#	Field	Minimum	Maximum	Mean	Std Deviation	Variance	Count
1	Timing - First Click	0.00	82.95	5.08	8.26	68.25	275
2	Timing - Last Click	0.00	124.49	11.34	11.00	121.07	275
3	Timing - Page Submit	1.93	125.69	12.78	11.33	128.41	275
4	Timing - Click Count	0.00	26.00	10.13	4.68	21.91	275

18.8 - Someone put their penis, fingers, or other objects into my butt without my consent

by:



#	Field	0 times	1 time	2 times	3+ times	Total
1	Telling lies, threatening to end the relationship, threatening to spread rumors about me, making promises I knew were untrue, or continually verbally pressuring me after I said I didn't want to.	98.53% 268	0.74% 2	0.00% 0	0.74% 2	272
2	Showing displeasure, criticizing my sexuality or attractiveness, getting angry but not using physical force, after I said I didn't want to.	98.53% 268	1.10% 3	0.00% 0	0.37% 1	272
3	Taking advantage of me when I was too drunk or out of it to stop what was happening.	97.79% 265	1.48% 4	0.00% 0	0.74% 2	271
4	Threatening to physically harm me or someone close to me.	99.26% 269	0.37% 1	0.00% 0	0.37% 1	271
5	Using force, for example holding me down with their body weight, pinning my arms, or having a weapon.	97.74% 260	0.75% 2	0.38% 1	1.13% 3	266

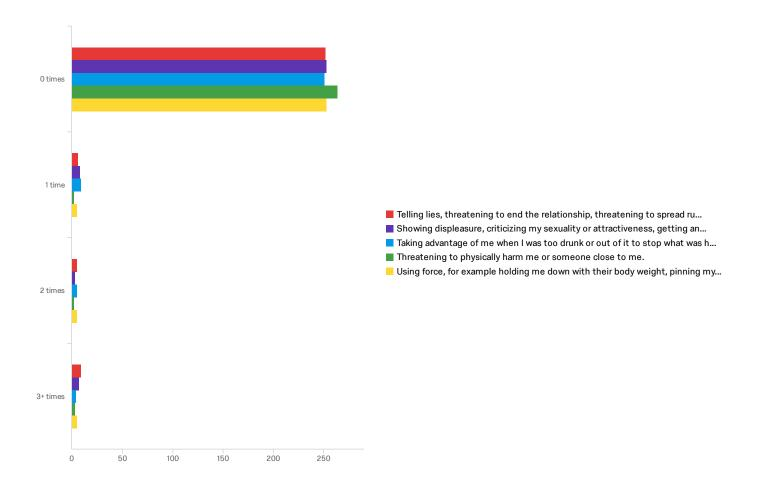
Showing rows 1 - 5 of 5

18.9 - Timing

#	Field	Minimum	Maximum	Mean	Std Deviation	Variance	Count
1	Timing - First Click	0.00	126.75	4.06	8.28	68.63	275
2	Timing - Last Click	0.00	130.28	9.84	11.23	126.12	275
3	Timing - Page Submit	1.96	131.93	11.70	13.99	195.68	275
4	Timing - Click Count	0.00	34.00	10.11	4.72	22.31	275

18.10 - Even though it didn't happen, someone TRIED to have oral, anal, or vaginal sex

with me without my consent by:

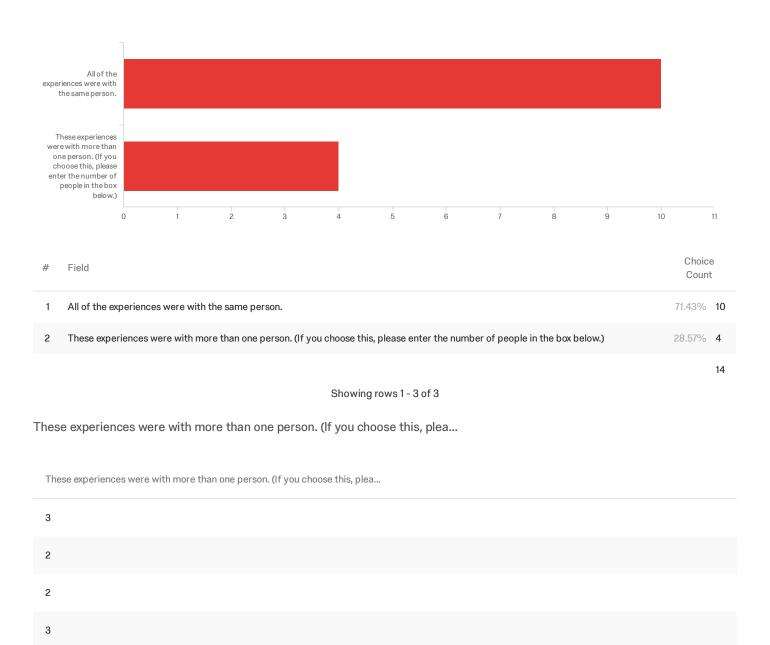


#	Field	0 times	1 time	2 times	3+ times	Total
1	Telling lies, threatening to end the relationship, threatening to spread rumors about me, making promises I knew were untrue, or continually verbally pressuring me after I said I didn't want to.	92.65% 252	2.21% 6	1.84% 5	3.31% 9	272
2	Showing displeasure, criticizing my sexuality or attractiveness, getting angry but not using physical force, after I said I didn't want to.	93.36% 253	2.95% 8	1.11% 3	2.58% 7	271
3	Taking advantage of me when I was too drunk or out of it to stop what was happening.	93.31% 251	3.35% 9	1.86% 5	1.49% 4	269
4	Threatening to physically harm me or someone close to me.	97.42% 264	0.74% 2	0.74% 2	1.11% 3	271
5	Using force, for example holding me down with their body weight, pinning my arms, or having a weapon.	94.40% 253	1.87% 5	1.87% 5	1.87% 5	268

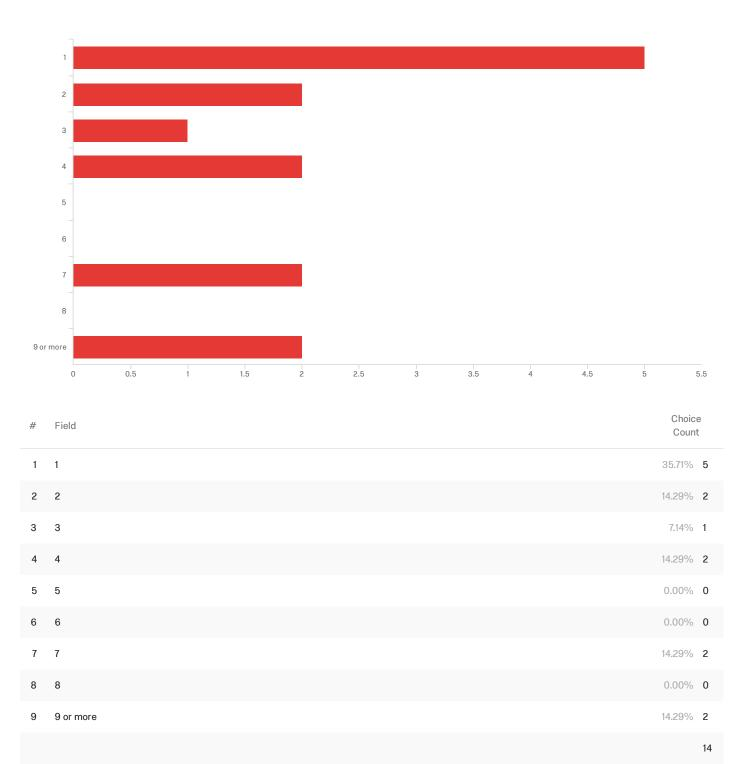
18.11 - Timing

#	Field	Minimum	Maximum	Mean	Std Deviation	Variance	Count
1	Timing - First Click	0.00	734.85	8.15	44.51	1980.79	275
2	Timing - Last Click	0.00	739.88	15.21	45.44	2064.41	275
3	Timing - Page Submit	2.36	740.78	16.73	45.45	2066.09	275
4	Timing - Click Count	0.00	29.00	10.35	5.10	26.01	275

19.1 - On the last several pages of the survey, you reported that someone had oral, anal, or vaginal sex with you without your consent, either multiple times or using multiple strategies since you enrolled at [Field-INSTITUTION].

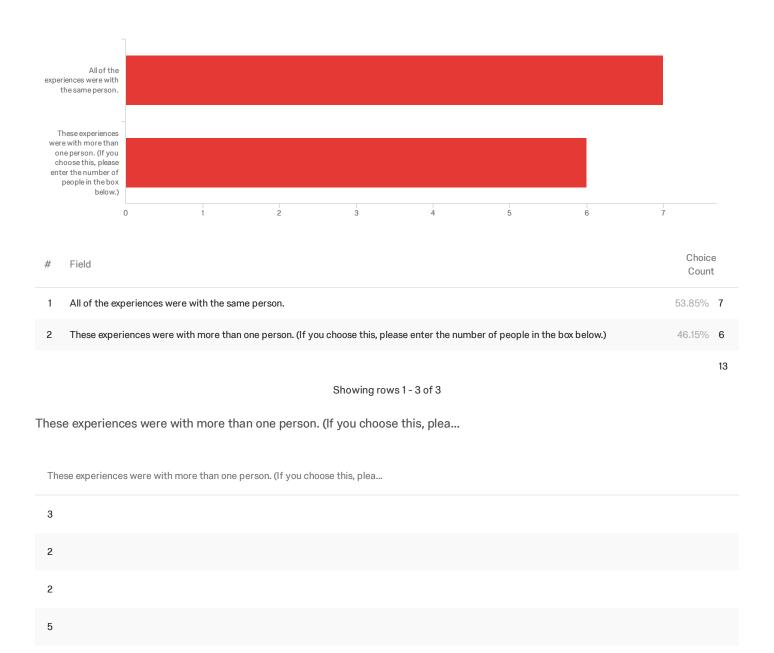


19.2 - On how many different days did someone have oral, anal, or vaginal sex with you without your consent since you enrolled at [Field-INSTITUTION]?

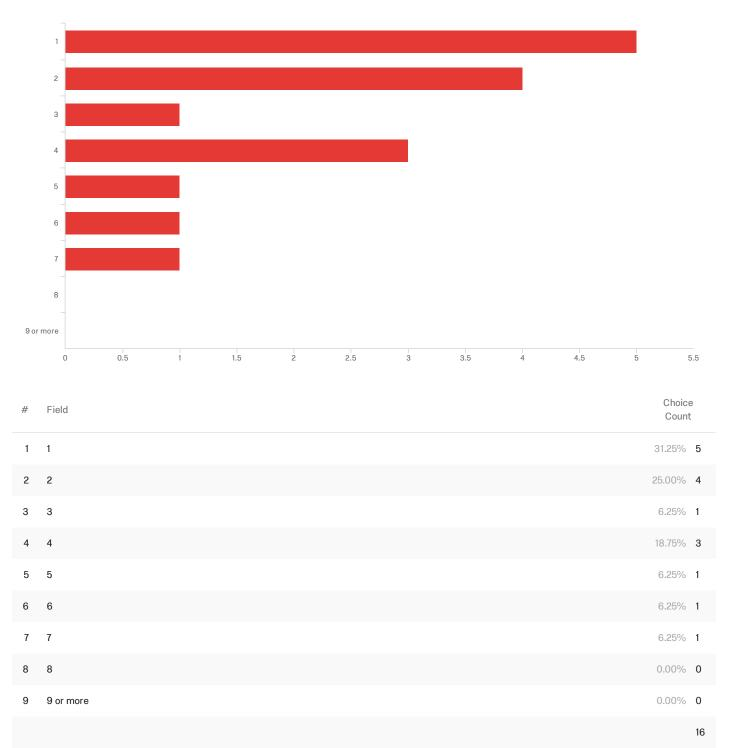


Showing rows 1 - 10 of 10

20.1 - On the last several pages of the survey, you reported that since you enrolled at [Field-INSTITUTION] someone had oral, anal, or vaginal sex with you without your consent. And Even though it didn't happen, that someone TRIED TO have oral, anal, or vaginal sex with you without your consent.

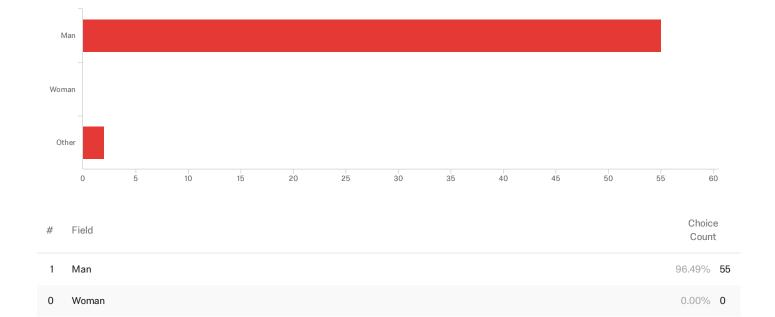


20.2 - On how many different days did someone either try to or have oral, anal, or vaginal sex with you without your consent since you enrolled at [Field-INSTITUTION]?



Showing rows 1 - 10 of 10

21.2 - The other person was a:



Showing rows 1 - 4 of 4

3.51% **2**

57

Other

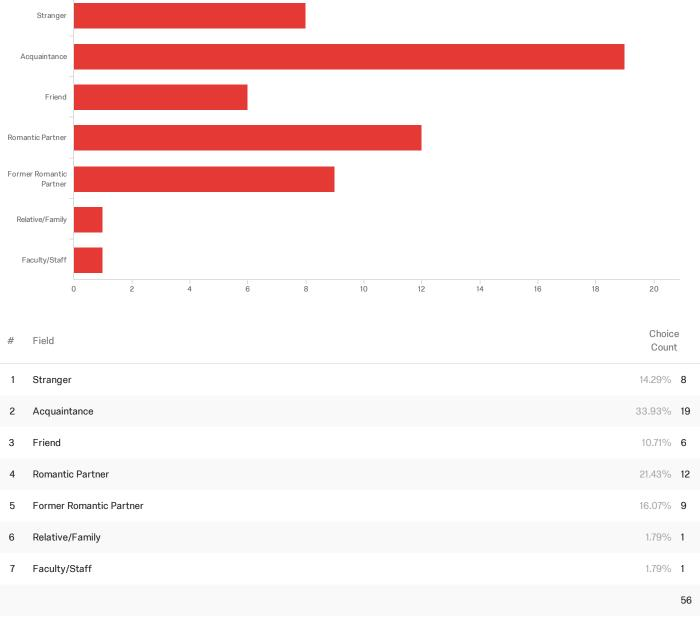
2

Other

Other

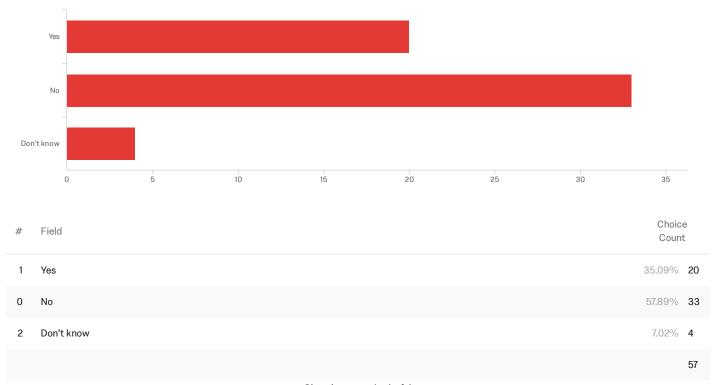
N-A

21.3 - What was your relationship to the other person?



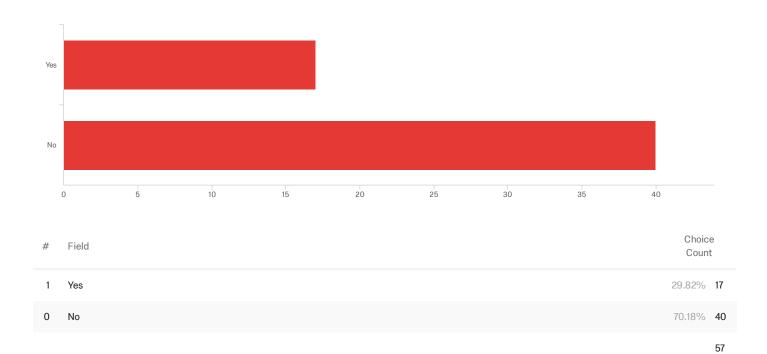
Showing rows 1 - 8 of 8

21.4 - Was this person a student at [Field-INSTITUTION]?



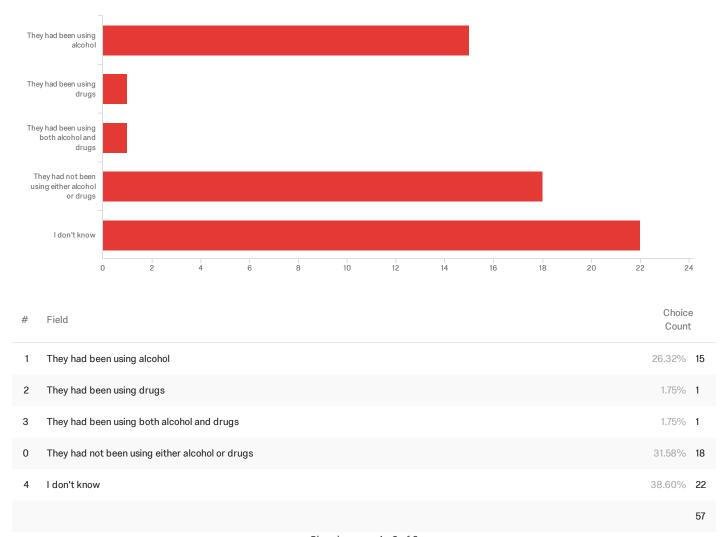
Showing rows 1 - 4 of 4

21.5 - Did this happen on campus?



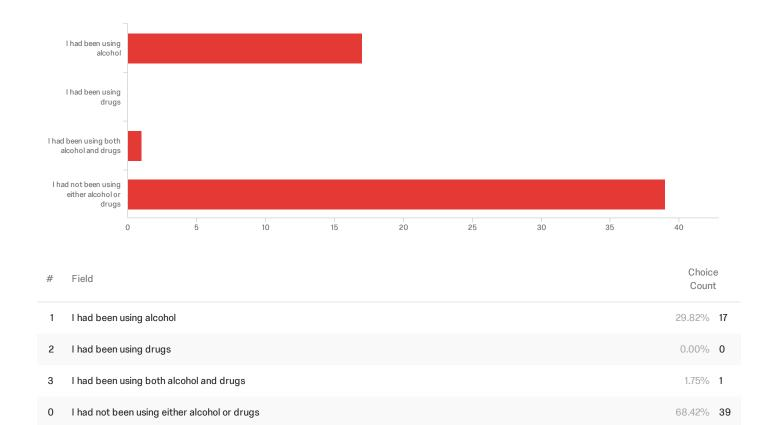
Showing rows 1 - 3 of 3

21.6 - Had the other person been using alcohol or drugs just prior to the incident?



Showing rows 1 - 6 of 6

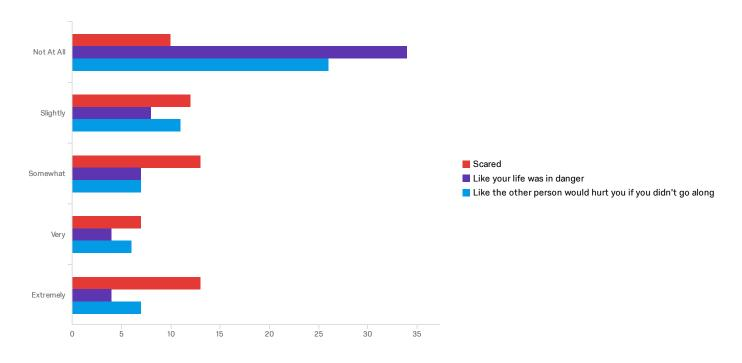
21.7 - Had you been using alcohol or drugs just prior to the incident?



Showing rows 1 - 5 of 5

57

21.8 - During the incident, to what extent did you feel:



#	Field	Not At All	Slightly	Somewhat	Very	Extremely	Total
1	Scared	18.18% 10	21.82% 12	23.64% 13	12.73% 7	23.64% 13	55
2	Like your life was in danger	59.65% 34	14.04% 8	12.28% 7	7.02% 4	7.02% 4	57
3	Like the other person would hurt you if you didn't go along	45.61% 26	19.30% 11	12.28% 7	10.53% 6	12.28% 7	57

Showing rows 1 - 3 of 3

21.9 - How do you label this experience?

How do you label this experience?
weird but since i knew him i just called him out on it
uncomfortable
Rape
Uncomfortable
Disgusting
It was really scary. He is probably 30-40+ years old a student at Mercy College. On the way to the train station, he touched my chest, held my wrist hard when I was on my way to the train station when I never asked to this was a full grown man/ student in my classroom. I do not know him at all well.
sexual activity without consent
Rape
Annoying
Something I would never in my life want to relive.
Just a boyfriend feeling like he deserved sex at any moment and complained to no end until I agreed to have sex with him.
Trapped
a memory
Toxic
Traumatic rape
Manipulation
Devastating
The person not listening to me.
Mentally and physically scarring
Terrifying
Rape
N/A

Being deceived			
wanting different things			
Traumatizing			
odd.			
Embarrassing, traumatizing			
Scary			
Scary			
Not positive. But I've learned a lot sin	ce then.		
Pain			
traumatizing			
not quite scarring but definitely not t	ne best		
Uncomfortable			
A bad mistake			
unpleasant			
Painful			

How do you label this experience?

21.10 - Timing

#	Field	Minimum	Maximum	Mean	Std Deviation	Variance	Count
1	Timing - First Click	0.00	43.33	7.10	7.36	54.14	61
2	Timing - Last Click	0.00	150.10	40.83	23.20	538.26	61
3	Timing - Page Submit	5.23	163.56	50.10	27.09	733.81	61
4	Timing - Click Count	0.00	45.00	24.26	12.16	147.93	61

22.2 - I fondled, kissed, or rubbed up against the private areas of someone's body (lips,

breast/chest, crotch or butt) or removed some of their clothes without their consent (but did not attempt sexual penetration) by:



98.89% 268

99.63% 269

99.25% 266

what was happening.

Threatening to physically harm them or someone close to them.

Using force, for example holding them down with my body

weight, pinning their arms, or having a weapon.

0.37% 1

0.00% 0

0.37% 1

0.00% 0

0.00% 0

0.00% 0

0.74% 2

0.37% 1

271

270

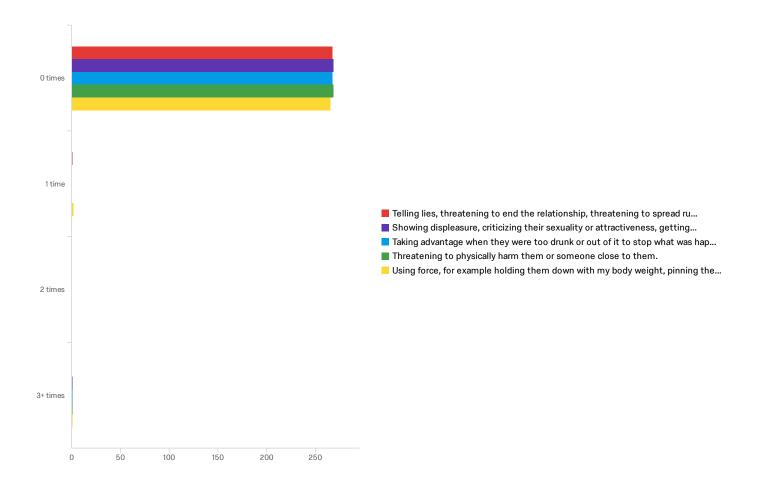
268

22.3 - Timing

#	Field	Minimum	Maximum	Mean	Std Deviation	Variance	Count
1	Timing - First Click	0.00	89.62	3.75	6.08	36.94	275
2	Timing - Last Click	0.00	93.46	9.61	9.17	84.16	275
3	Timing - Page Submit	1.58	95.10	10.77	9.28	86.19	275
4	Timing - Click Count	0.00	35.00	10.41	5.09	25.89	275

22.4 - I had oral sex with someone or had someone perform oral sex on me without their

consent by:



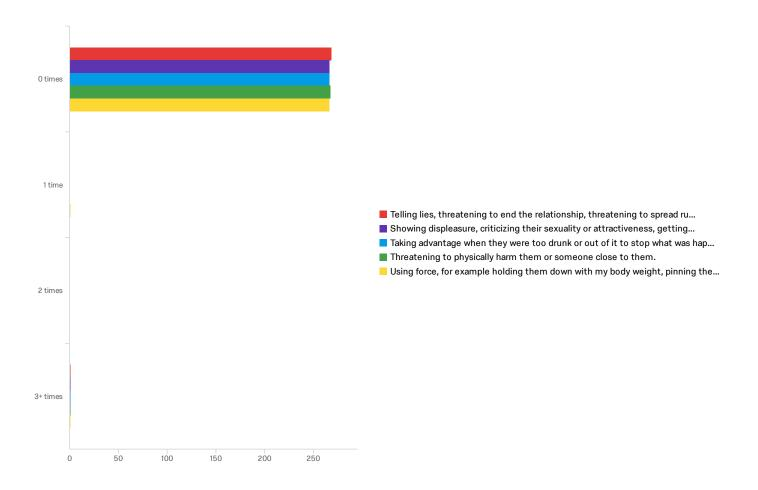
#	Field	0 times	1 time	2 times	3+ times	Total
1	Telling lies, threatening to end the relationship, threatening to spread rumors about them, making promises about the future I knew were untrue, or continually verbally pressuring them after they said they didn't want to.	99.63% 268	0.37% 1	0.00% 0	0.00% 0	269
2	Showing displeasure, criticizing their sexuality or attractiveness, getting angry but not using physical force after they said they didn't want to.	99.63% 269	0.00% 0	0.00% 0	0.37% 1	270
3	Taking advantage when they were too drunk or out of it to stop what was happening.	99.63% 268	0.00% 0	0.00% 0	0.37% 1	269
4	Threatening to physically harm them or someone close to them.	99.63% 269	0.00% 0	0.00% 0	0.37% 1	270
5	Using force, for example holding them down with my body weight, pinning their arms, or having a weapon.	98.88% 266	0.74% 2	0.00% 0	0.37% 1	269

22.5 - Timing

#	Field	Minimum	Maximum	Mean	Std Deviation	Variance	Count
1	Timing - First Click	0.00	325.40	3.68	20.26	410.50	274
2	Timing - Last Click	0.00	331.43	8.45	20.77	431.51	274
3	Timing - Page Submit	1.22	332.45	9.59	20.78	431.83	274
4	Timing - Click Count	0.00	25.00	9.87	4.35	18.94	274

22.6 - I put my penis or I put my fingers or objects into someone's vagina without their

consent by:



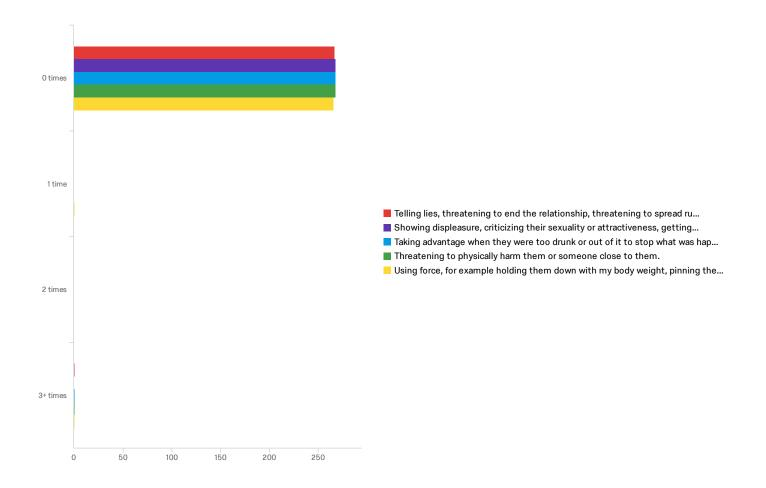
#	Field	0 times	1 time	2 times	3+ times	Total
1	Telling lies, threatening to end the relationship, threatening to spread rumors about them, making promises about the future I knew were untrue, or continually verbally pressuring them after they said they didn't want to.	99.63% 269	0.00% 0	0.00% 0	0.37% 1	270
2	Showing displeasure, criticizing their sexuality or attractiveness, getting angry but not using physical force after they said they didn't want to.	99.63% 267	0.00% 0	0.00% 0	0.37% 1	268
3	Taking advantage when they were too drunk or out of it to stop what was happening.	99.63% 267	0.00% 0	0.00% 0	0.37% 1	268
4	Threatening to physically harm them or someone close to them.	99.63% 268	0.00% 0	0.00% 0	0.37% 1	269
5	Using force, for example holding them down with my body weight, pinning their arms, or having a weapon.	99.26% 267	0.37% 1	0.00% 0	0.37% 1	269

22.7 - Timing

#	Field	Minimum	Maximum	Mean	Std Deviation	Variance	Count
1	Timing - First Click	0.00	72.08	2.64	6.21	38.53	274
2	Timing - Last Click	0.00	74.30	7.40	7.95	63.23	274
3	Timing - Page Submit	1.10	75.15	8.63	8.11	65.71	274
4	Timing - Click Count	0.00	31.00	9.89	4.54	20.58	274

22.8 - I put in my penis or I put my fingers or objects into someone's butt without their

consent by:



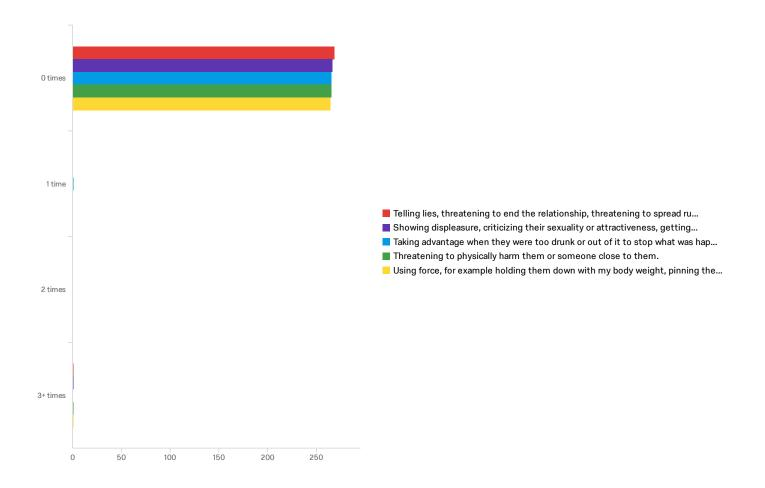
#	Field	0 times	1 time	2 times	3+ times	Total
1	Telling lies, threatening to end the relationship, threatening to spread rumors about them, making promises about the future I knew were untrue, or continually verbally pressuring them after they said they didn't want to.	99.63% 267	0.00% 0	0.00% 0	0.37% 1	268
2	Showing displeasure, criticizing their sexuality or attractiveness, getting angry but not using physical force after they said they didn't want to.	100.00% 268	0.00% 0	0.00% 0	0.00% 0	268
3	Taking advantage when they were too drunk or out of it to stop what was happening.	99.63% 268	0.00% 0	0.00% 0	0.37% 1	269
4	Threatening to physically harm them or someone close to them.	99.63% 268	0.00% 0	0.00% 0	0.37% 1	269
5	Using force, for example holding them down with my body weight, pinning their arms, or having a weapon.	99.25% 266	0.37% 1	0.00% 0	0.37% 1	268

22.9 - Timing

#	Field	Minimum	Maximum	Mean	Std Deviation	Variance	Count
1	Timing - First Click	0.00	26.01	2.22	3.01	9.03	273
2	Timing - Last Click	0.00	45.68	6.58	4.45	19.78	273
3	Timing - Page Submit	1.45	46.77	7.83	5.13	26.36	273
4	Timing - Click Count	0.00	26.00	9.96	4.41	19.46	273

22.10 - Even though it did not happen, I TRIED to have oral, anal, or vaginal sex with

someone without their consent by:



#	Field	0 times	1 time	2 times	3+ times	Total
1	Telling lies, threatening to end the relationship, threatening to spread rumors about them, making promises about the future I knew were untrue, or continually verbally pressuring them after they said they didn't want to.	99.63% 269	0.00% 0	0.00% 0	0.37% 1	270
2	Showing displeasure, criticizing their sexuality or attractiveness, getting angry but not using physical force after they said they didn't want to.	99.63% 267	0.00% 0	0.00% 0	0.37% 1	268
3	Taking advantage when they were too drunk or out of it to stop what was happening.	99.63% 266	0.37% 1	0.00% 0	0.00% 0	267
4	Threatening to physically harm them or someone close to them.	99.63% 266	0.00% 0	0.00% 0	0.37% 1	267
5	Using force, for example holding them down with my body weight, pinning their arms, or having a weapon.	99.62% 265	0.00% 0	0.00% 0	0.38% 1	266

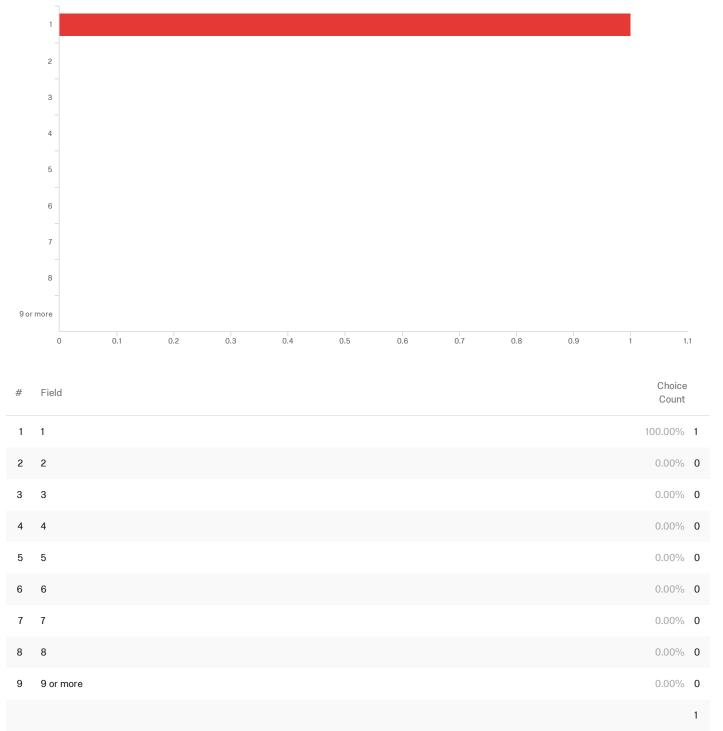
22.11 - Timing

#	Field	Minimum	Maximum	Mean	Std Deviation	Variance	Count
1	Timing - First Click	0.00	58.44	2.96	4.90	24.05	273
2	Timing - Last Click	0.00	192.66	8.01	13.29	176.76	273
3	Timing - Page Submit	1.18	193.45	9.18	13.32	177.51	273
4	Timing - Click Count	0.00	23.00	9.84	4.31	18.61	273

23.1 - On the last several pages of the survey, you reported having oral, anal, or vaginal sex with someone without their consent either multiple times or using multiple strategies since you enrolled at [Field-INSTITUTION].

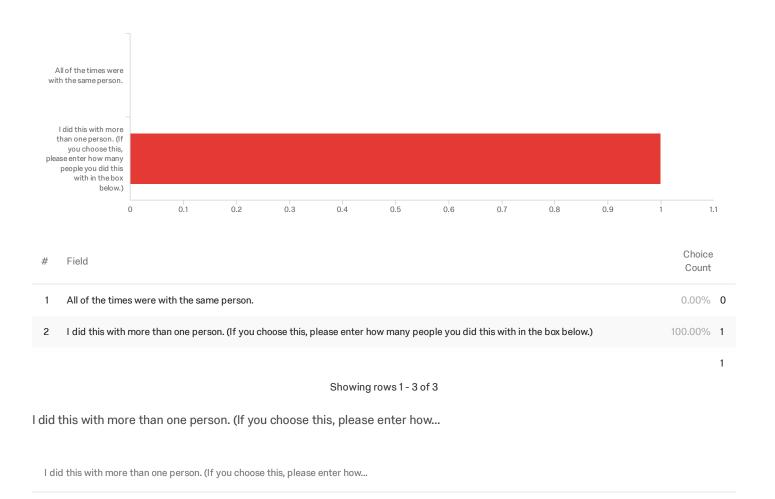


23.2 - On how many different days did you have oral, anal, or vaginal sex with someone without their consent since you enrolled at [Field-INSTITUTION]?




Showing rows 1 - 10 of 10

24.1 - On the last several pages of the survey, you reported BOTH having oral, anal, or vaginal sex and trying to have sex with someone without their consent since you enrolled at [Field-INSTITUTION].

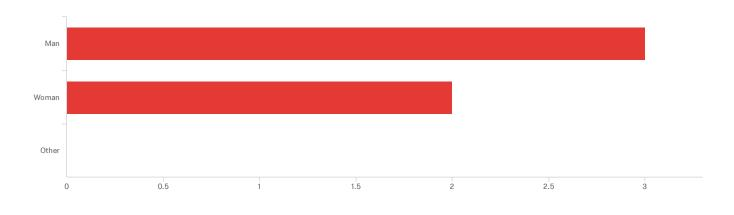


24.2 - On how many different days did you either have oral, anal, or vaginal sex or try to have sex with someone without their consent since you enrolled at [Field-INSTITUTION]?



#	Field	Choice	
1	1	0.00%	0
2	2	0.00%	0
3	3	0.00%	0
4	4	0.00%	0
5	5	0.00%	0
6	6	0.00%	0
7	7	0.00%	0
8	8	0.00%	0
9	9 or more	0.00%	0
			0

25.2 - The other person was a:



#	Field	Choice Count
1	Man	60.00% 3
0	Woman	40.00% 2
2	Other	0.00% 0
		5

Showing rows 1 - 4 of 4

Other

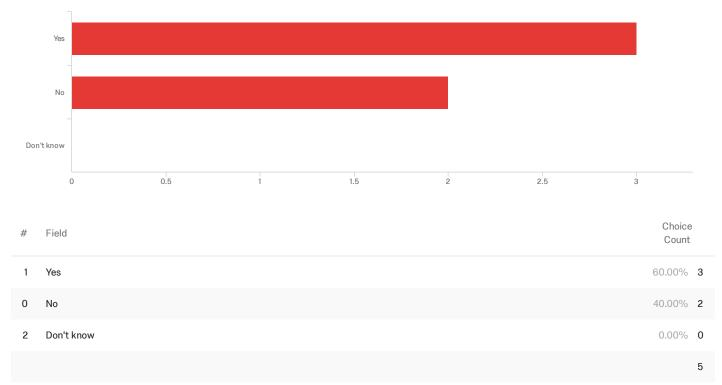
Other

25.3 - What was your relationship to the other person?



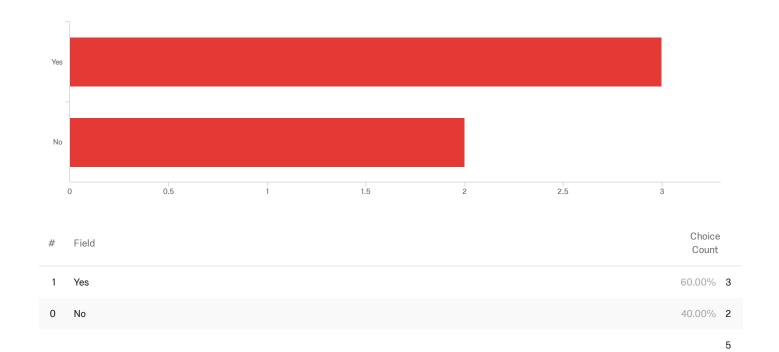
Showing rows 1 - 8 of 8

25.4 - Was this person a student at [Field-INSTITUTION]?



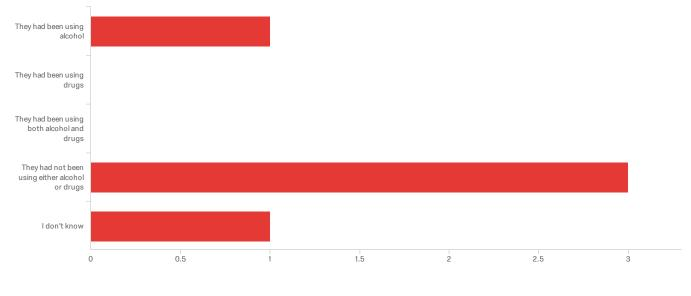
Showing rows 1 - 4 of 4

25.5 - Did this happen on campus?



Showing rows 1 - 3 of 3 $\,$

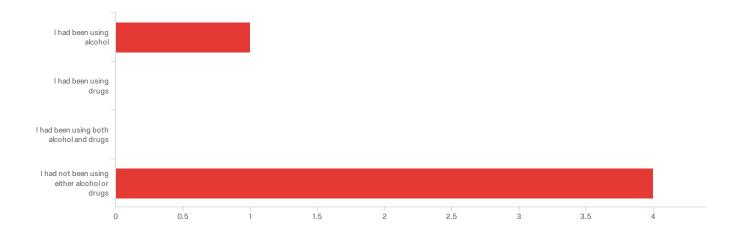
25.6 - Had the other person been using alcohol or drugs just prior to the incident?



#	Field	Choice Count	
1	They had been using alcohol	20.00%	1
2	They had been using drugs	0.00%	0
3	They had been using both alcohol and drugs	0.00%	0
0	They had not been using either alcohol or drugs	60.00%	3
4	I don't know	20.00%	1
			5

Showing rows 1 - 6 of 6

25.7 - Had you been using alcohol or drugs just prior to the incident?



#	Field	Choice Count
1	I had been using alcohol	20.00% 1
2	I had been using drugs	0.00% 0
3	I had been using both alcohol and drugs	0.00% 0
0	I had not been using either alcohol or drugs	80.00% 4

Showing rows 1 - 5 of 5

5

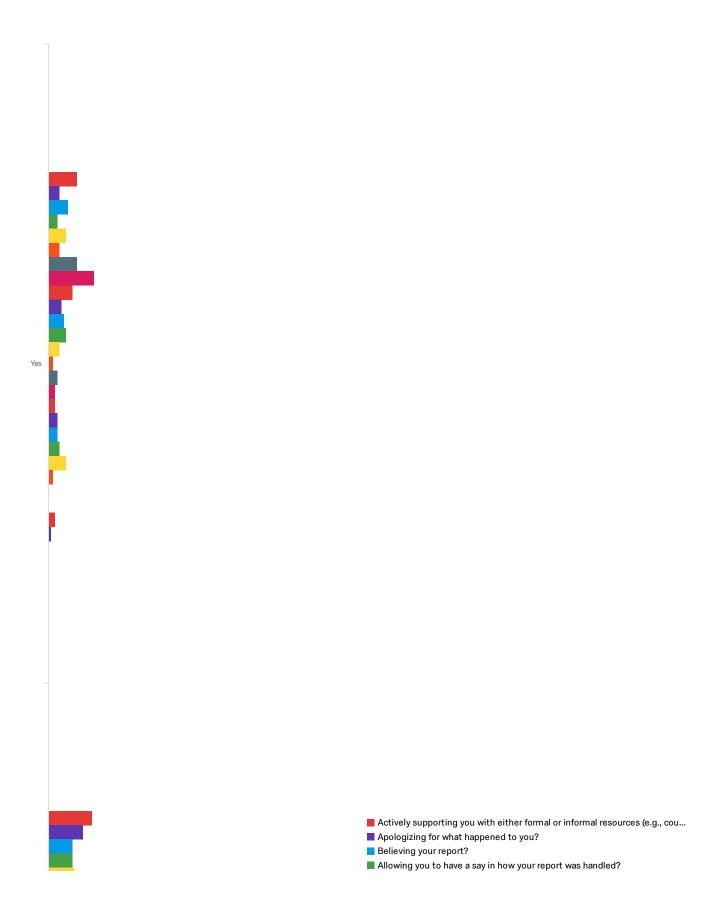
25.8 - How do you label this behavior?

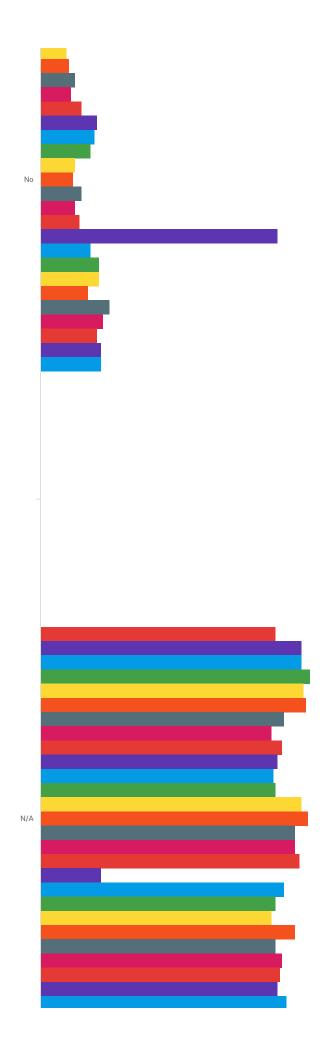
How do you label this behavior?
Rape
Inappropriate
scary
A drunken mistake

25.9 - Timing

#	Field	Minimum	Maximum	Mean	Std Deviation	Variance	Count
1	Timing - First Click	1.21	11.66	4.12	3.66	13.43	6
2	Timing - Last Click	8.96	46.91	26.10	12.36	152.78	6
3	Timing - Page Submit	9.00	51.32	31.46	14.74	217.23	6
4	Timing - Click Count	5.00	36.00	17.17	11.36	129.14	6

26.1 - In thinking about the events related to sexual misconduct described on the last several pages, did [Field-INSTITUTION] play a role in your experiences by...





- Ensuring you were treated as an important member of the institution?
- Meeting your needs for support and accommodations?
- Creating an environment where this type of experience was safe to discuss?
- Creating an environment where this type of experience was recognized as a p...
- Not doing enough to prevent this type of experience/s?
- Creating an environment in which this type of experience/s seemed common or...
- Creating an environment in which this experience seemed more likely to occu...
- Making it difficult to report the experience/s?
- Responding inadequately to the experience/s, if reported?
- Mishandling your case, if disciplinary action was requested?
- Covering up the experience/s?
- Denying your experience/s in some way?
- Punishing you in some way for reporting the experience/s (e.g., loss of pri...
- If I am reading each item, I will choose "No" for my answer.
- Suggesting your experience/s might affect the reputation of the institution...
- Creating an environment where you no longer felt like a valued member of th...
- $\hfill \blacksquare$ Creating an environment where staying at [Field-INSTITUTION] was difficult ...
- Responding differently to your experience/s based on your sexual orientatio...
- Creating an environment in which you felt discriminated against based on yo...
- Expressing a biased or negative attitude toward you and/or your experience/...
- Responding differently to your experience/s based on your race?
- Creating an environment in which you felt discriminated against based on yo...
- Expressing a biased or negative attitude toward you and/or your experience/...

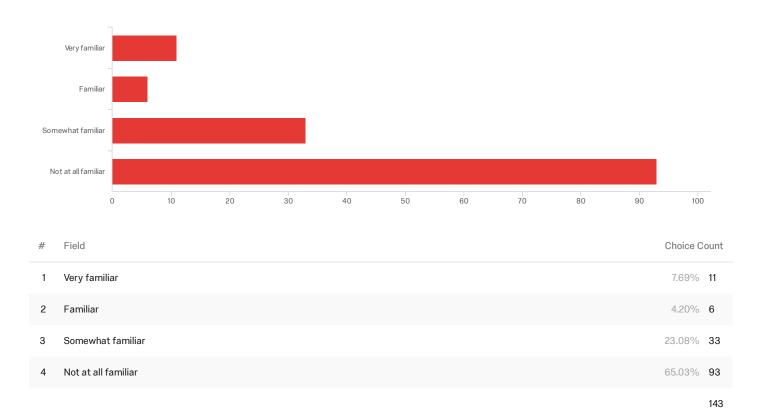
0	20	40	60	80	100	120	

#	Field	Yes		No		N/A		Total
1	Actively supporting you with either formal or informal resources (e.g., counseling, academic services, meetings or phone calls)?	9.15%	13	14.08%	20	76.76%	109	142
2	Apologizing for what happened to you?	3.52%	5	11.27%	16	85.21%	121	142
3	Believing your report?	6.38%	9	7.80%	11	85.82%	121	141
4	Allowing you to have a say in how your report was handled?	2.86%	4	7.86%	11	89.29%	125	140
5	Ensuring you were treated as an important member of the institution?	5.63%	8	8.45%	12	85.92%	122	142
6	Meeting your needs for support and accommodations?	3.55%	5	9.22%	13	87.23%	123	141
7	Creating an environment where this type of experience was safe to discuss?	9.15%	13	11.27%	16	79.58%	113	142
8	Creating an environment where this type of experience was recognized as a problem?	14.79%	21	9.86%	14	75.35%	107	142
9	Not doing enough to prevent this type of experience/s?	7.75%	11	13.38%	19	78.87%	112	142
10	Creating an environment in which this type of experience/s seemed common or normal?	4.23%	6	18.31%	26	77.46%	110	142
11	Creating an environment in which this experience seemed more likely to occur?	5.00%	7	17.86%	25	77.14%	108	140
12	Making it difficult to report the experience/s?	5.71%	8	16.43%	23	77.86%	109	140
13	Responding inadequately to the experience/s, if reported?	3.52%	5	11.27%	16	85.21%	121	142
14	Mishandling your case, if disciplinary action was requested?	1.42%	2	10.64%	15	87.94%	124	141
15	Covering up the experience/s?	2.84%	4	13.48%	19	83.69%	118	141
16	Denying your experience/s in some way?	2.19%	3	11.68%	16	86.13%	118	137
17	Punishing you in some way for reporting the experience/s (e.g., loss of privileges or status)?	2.13%	3	12.77%	18	85.11%	120	141
18	If I am reading each item, I will choose "No" for my answer.	2.82%	4	77.46%	110	19.72%	28	142
19	Suggesting your experience/s might affect the reputation of the institution?	2.86%	4	16.43%	23	80.71%	113	140
20	Creating an environment where you no longer felt like a valued member of the institution?	3.55%	5	19.15%	27	77.30%	109	141
21	Creating an environment where staying at [Field-INSTITUTION] was difficult for you?	5.63%	8	19.01%	27	75.35%	107	142

#	Field	Yes	No	N/A	Total
22	Responding differently to your experience/s based on your sexual orientation?	1.41% 2	15.49% 22	83.10% 118	142
23	Creating an environment in which you felt discriminated against based on your sexual orientation?	0.00% 0	22.70% 32	77.30% 109	141
24	Expressing a biased or negative attitude toward you and/or your experience/s based on your sexual orientation?	0.00% 0	20.57% 29	79.43% 112	141
25	Responding differently to your experience/s based on your race?	2.14% 3	18.57% 26	79.29% 111	140
26	Creating an environment in which you felt discriminated against based on your race?	0.72% 1	20.14% 28	79.14% 110	139
27	Expressing a biased or negative attitude toward you and/or your experience/s based on your race?	0.00% 0	19.72% 28	80.28% 114	142

Showing rows 1 - 27 of 27

26.2 - In regard to an incident of sexual violence at Mercy College, how familiar are you with the difference between Mercy's procedures and the criminal law process?

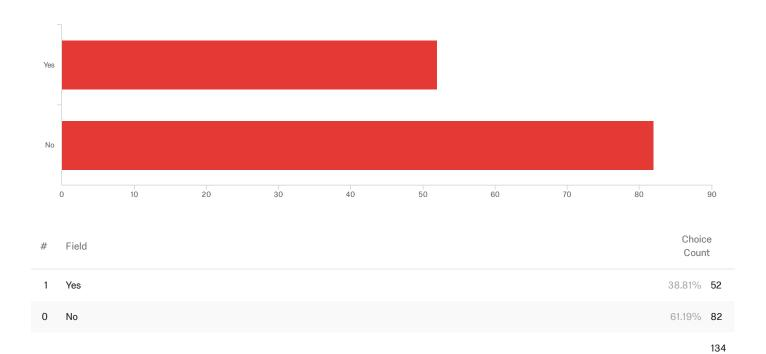


Showing rows 1 - 5 of 5

26.3 - Timing

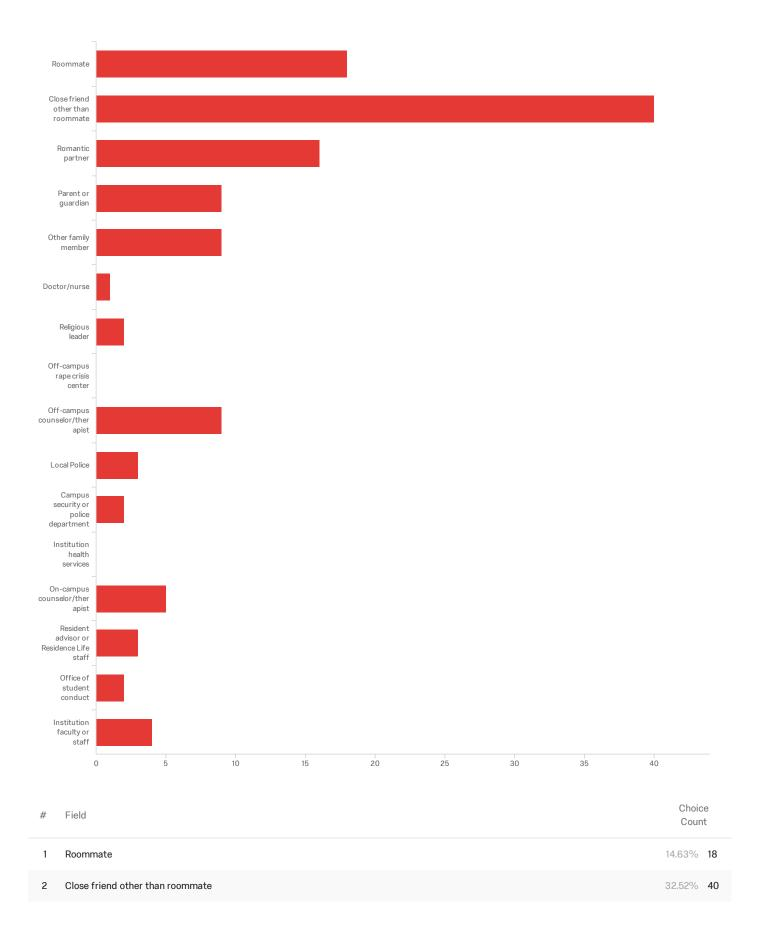
#	Field	Minimum	Maximum	Mean	Std Deviation	Variance	Count
1	Timing - First Click	0.00	712.59	17.91	59.79	3574.75	145
2	Timing - Last Click	0.00	754.71	107.48	96.69	9349.25	145
3	Timing - Page Submit	15.59	757.90	109.47	96.74	9358.06	145
4	Timing - Click Count	0.00	189.00	67.24	35.37	1250.71	145

27.1 - Did you tell anyone about the incident before this questionnaire?



Showing rows 1 - 3 of 3

27.2 - Who did you tell (check all that apply)?



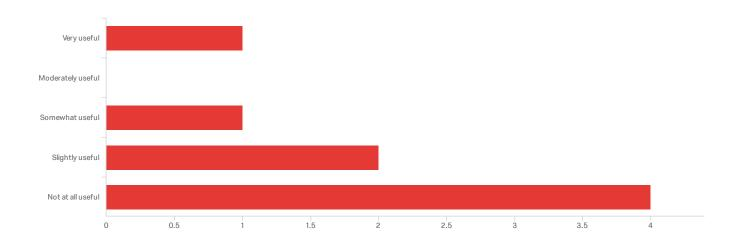
3 Romantic partner	3.01%	10
		16
4 Parent or guardian	7.32%	9
5 Other family member	7.32%	9
6 Doctor/nurse	0.81%	1
7 Religious leader	1.63%	2
8 Off-campus rape crisis center 0	0.00%	0
9 Off-campus counselor/therapist	7.32%	9
10 Local Police	2.44%	3
11 Campus security or police department	1.63%	2
12 Institution health services 0	0.00%	0
13 On-campus counselor/therapist	4.07%	5
14 Resident advisor or Residence Life staff	2.44%	3
15 Office of student conduct	1.63%	2
16 Institution faculty or staff	3.25%	4

27.3 - Timing

#	Field	Minimum	Maximum	Mean	Std Deviation	Variance	Count
1	Timing - First Click	0.00	218.27	6.21	18.38	337.89	142
2	Timing - Last Click	0.00	227.10	12.36	20.82	433.33	142
3	Timing - Page Submit	1.01	229.46	14.61	21.22	450.21	142
4	Timing - Click Count	0.00	25.00	4.87	5.28	27.91	142

27.4 - How useful was the on-campus counselor/therapist in helping you deal with the

incident?

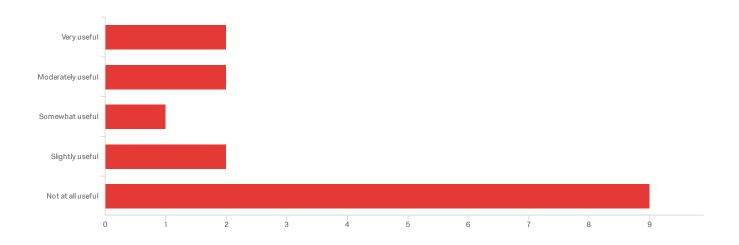


#	Field	Choice Count
4	Very useful	12.50% 1
3	Moderately useful	0.00% 0
2	Somewhat useful	12.50% 1
1	Slightly useful	25.00% 2
0	Not at all useful	50.00% 4
		8

Showing rows 1 - 6 of 6

27.5 - How useful were the instituion health services in helping you deal with the

incident?

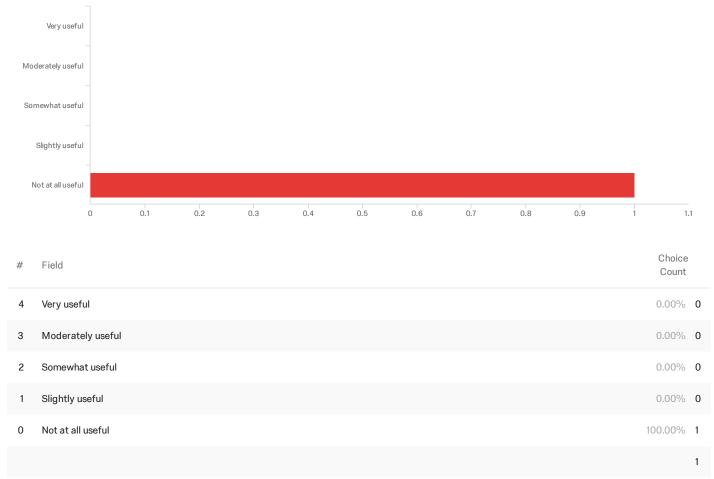


#	Field	Choice	
4	Very useful	12.50%	2
3	Moderately useful	12.50%	2
2	Somewhat useful	6.25%	1
1	Slightly useful	12.50%	2
0	Not at all useful	56.25%	9
			16

Showing rows 1 - 6 of 6

27.6 - How useful was the campus security or police department in helping you deal with

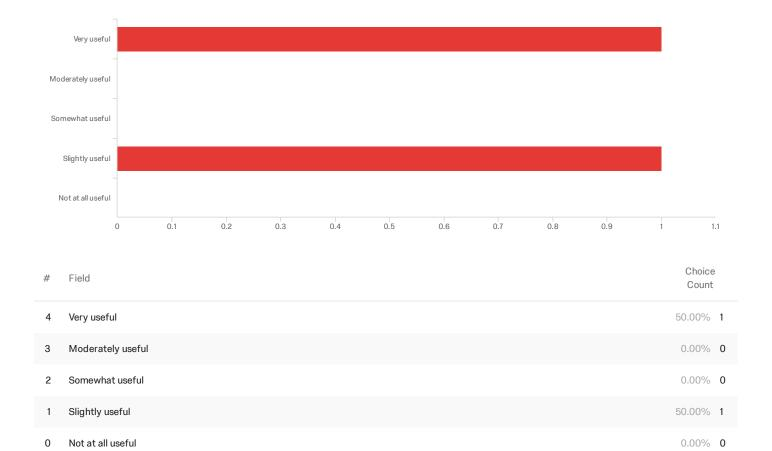
the incident?



Showing rows 1 - 6 of 6

27.7 - How useful was the Office of Student Conduct in helping you deal with the

incident?

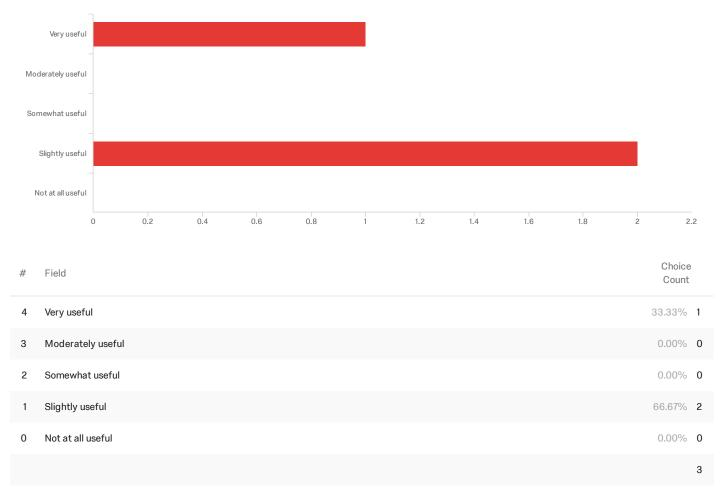


Showing rows 1 - 6 of 6

2

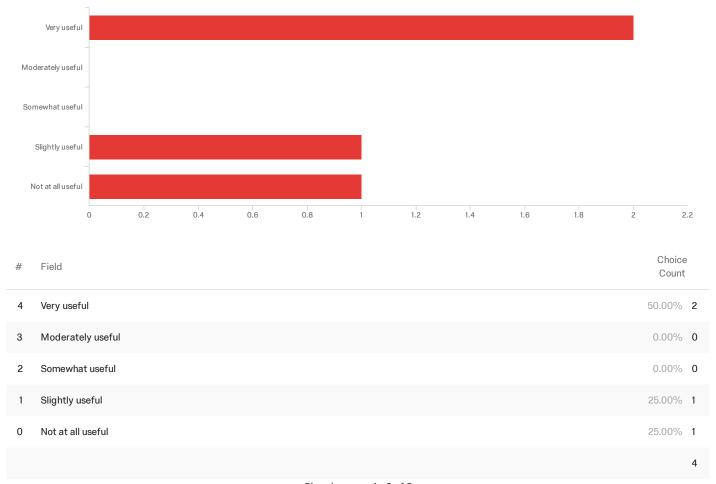
27.8 - How useful was the Resident Advisor or Residence Life Staff in helping you deal

with the incident?



Showing rows 1 - 6 of 6

27.9 - How useful was the University faculty or staff in helping you deal with the incident?

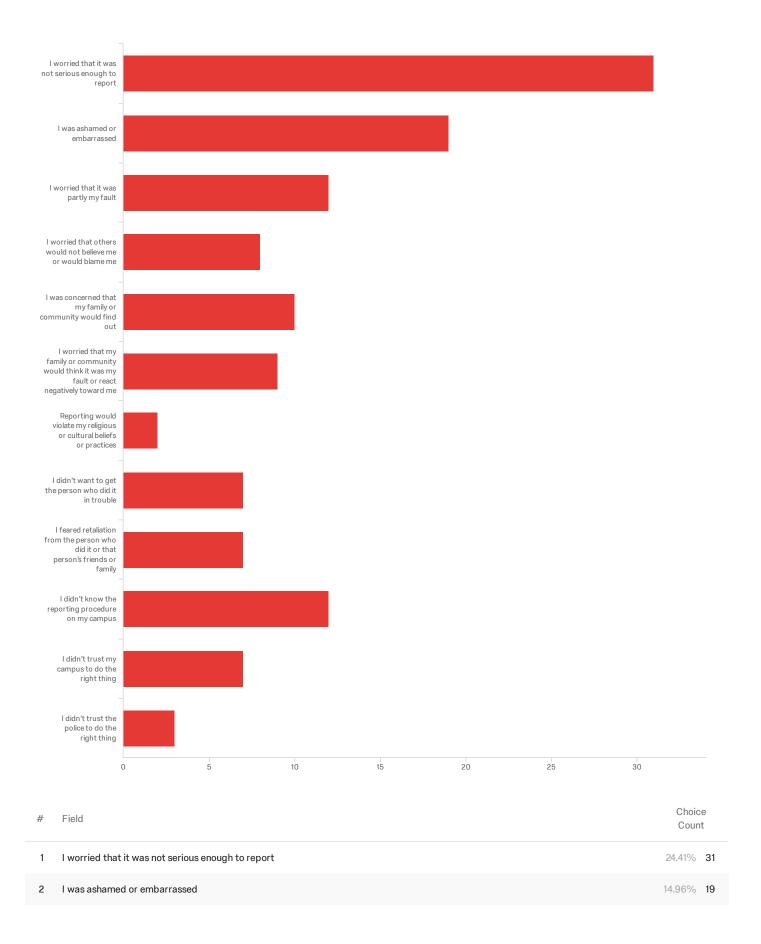


Showing rows 1 - 6 of 6 $\,$

27.10 - Timing

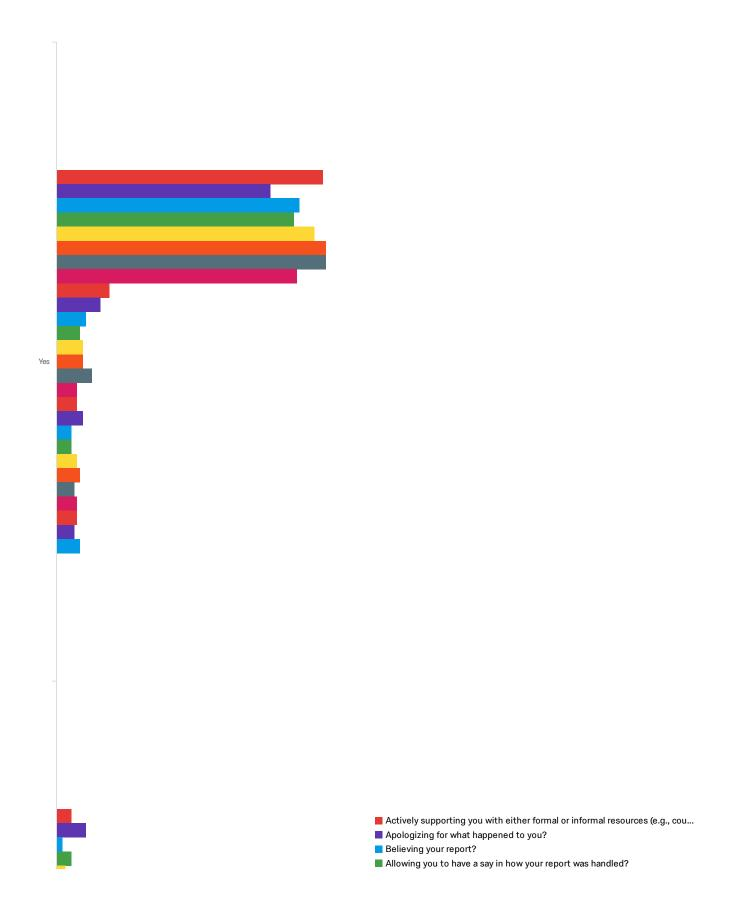
#	Field	Minimum	Maximum	Mean	Std Deviation	Variance	Count
1	Timing - First Click	0.00	226.67	10.21	26.38	695.74	107
2	Timing - Last Click	0.00	787.22	29.62	100.01	10001.23	107
3	Timing - Page Submit	2.14	788.38	32.73	100.08	10016.70	107
4	Timing - Click Count	0.00	29.00	5.62	6.30	39.75	107

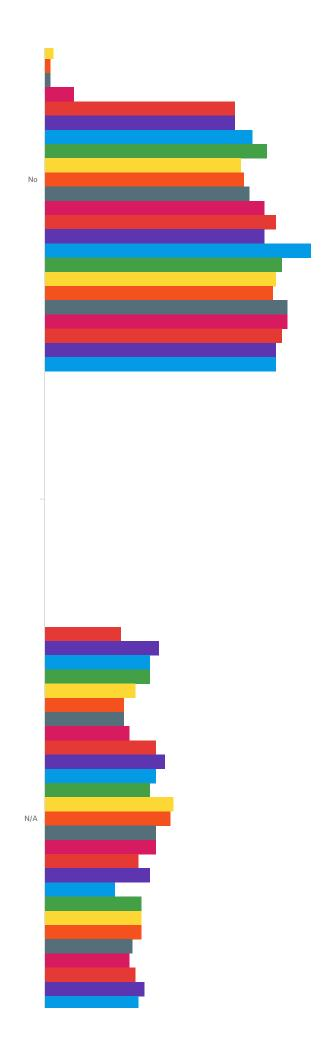
27.11 - If you did not tell anyone about the incident, why? (check all that apply)



#	Field	Cho Cou	
3	I worried that it was partly my fault	9.45%	12
4	I worried that others would not believe me or would blame me	6.30%	8
5	I was concerned that my family or community would find out	7.87%	10
6	I worried that my family or community would think it was my fault or react negatively toward me	7.09%	9
7	Reporting would violate my religious or cultural beliefs or practices	1.57%	2
8	I didn't want to get the person who did it in trouble	5.51%	5 7
9	I feared retaliation from the person who did it or that person's friends or family	5.51%	7
10	I didn't know the reporting procedure on my campus	9.45%	12
11	I didn't trust my campus to do the right thing	5.51%	7
12	I didn't trust the police to do the right thing	2.36%	3

28.1 - In thinking about the events related to sexual misconduct described on the last several pages, would [Field-INSTITUTION] play a role by...





- Ensuring you were treated as an important member of the institution?
- Meeting your needs for support and accommodations?
- Creating an environment where this type of experience was safe to discuss?
- Creating an environment where this type of experience was recognized as a p...
- Not doing enough to prevent this type of experience/s?
- Creating an environment in which this type of experience/s seemed common or...
- Creating an environment in which this experience seemed more likely to occu...
- Making it difficult to report the experience/s?
- Responding inadequately to the experience/s, if reported?
- Mishandling your case, if disciplinary action was requested?
- Covering up the experience/s?
- Denying your experience/s in some way?
- Punishing you in some way for reporting the experience/s (e.g., loss of pri...
- Suggesting your experience/s might affect the reputation of the institution...
- If I am reading each item, I will choose "No" for my answer.
- Creating an environment where you no longer felt like a valued member of th...
- Creating an environment where staying at [Field-INSTITUTION] was difficult ...
- Responding differently to your experience/s based on your sexual orientatio...
- Creating an environment in which you felt discriminated against based on yo...
- Expressing a biased or negative attitude toward you and/or your experience/...
- Responding differently to your experience/s based on your race?
- Creating an environment in which you felt discriminated against based on yo...
- Expressing a biased or negative attitude toward you and/or your experience/...

0	10	20	30	40	50	60	70	80	90	100

#	Field	Yes	No	N/A	Total
1	Actively supporting you with either formal or informal resources (e.g., counseling, academic services, meetings or phone calls)?	74.59% 9	4.10%	5 21.31%	26 122
2	Apologizing for what happened to you?	59.84% 73	3 8.20%	10 31.97%	39 122
3	Believing your report?	68.60% 8	1.65%	2 29.75%	36 121
4	Allowing you to have a say in how your report was handled?	66.39% 8	4.10%	5 29.51%	36 122
5	Ensuring you were treated as an important member of the institution?	72.13% 8	2.46%	3 25.41%	31 122
6	Meeting your needs for support and accommodations?	76.03% 9	1.65%	2 22.31%	27 121
7	Creating an environment where this type of experience was safe to discuss?	76.03% 9	1.65%	2 22.31%	27 121
8	Creating an environment where this type of experience was recognized as a problem?	67.77% 8	8.26%	10 23.97%	29 121
9	Not doing enough to prevent this type of experience/s?	14.88% 18	8 53.72%	65 31.40%	38 121
10	Creating an environment in which this type of experience/s seemed common or normal?	12.40% 15	5 53.72%	65 33.88%	41 121
11	Creating an environment in which this experience seemed more likely to occur?	8.40% 10	0 59.66%	71 31.93%	38 119
12	Making it difficult to report the experience/s?	6.67% 8	63.33%	76 30.00%	36 120
13	Responding inadequately to the experience/s, if reported?	7.50% 9	55.83%	67 36.67%	44 120
14	Mishandling your case, if disciplinary action was requested?	7.50% 9	56.67%	68 35.83%	43 120
15	Covering up the experience/s?	10.00% 12	2 58.33%	70 31.67%	38 120
16	Denying your experience/s in some way?	5.83% 7	62.50%	75 31.67%	38 120
17	Punishing you in some way for reporting the experience/s (e.g., loss of privileges or status)?	5.93% 7	66.95%	79 27.12%	32 118
18	Suggesting your experience/s might affect the reputation of the institution?	7.50% 9	62.50%	75 30.00%	36 120
19	If I am reading each item, I will choose "No" for my answer.	4.17% 5	75.83%	91 20.00%	24 120
20	Creating an environment where you no longer felt like a valued member of the institution?	4.20% 5	68.07%	81 27.73%	33 119
21	Creating an environment where staying at [Field-INSTITUTION] was difficult for you?	5.88% 7	66.39%	79 27.73%	33 119


#	Field	Yes	No	N/A	Total
22	Responding differently to your experience/s based on your sexual orientation?	6.72% 8	65.55%	78 27.73%	33 119
23	Creating an environment in which you felt discriminated against based on your sexual orientation?	5.04% 6	69.75%	83 25.21%	30 119
24	Expressing a biased or negative attitude toward you and/or your experience/s based on your sexual orientation?	5.88% 7	69.75%	83 24.37%	29 119
25	Responding differently to your experience/s based on your race?	5.88% 7	68.07%	81 26.05%	31 119
26	Creating an environment in which you felt discriminated against based on your race?	5.04% 6	66.39%	79 28.57%	34 119
27	Expressing a biased or negative attitude toward you and/or your experience/s based on your race?	6.72% 8	66.39%	79 26.89%	32 119

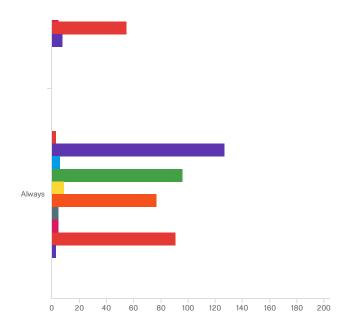
Showing rows 1 - 27 of 27

28.2 - Timing

#	Field	Minimum	Maximum	Mean	Std Deviation	Variance	Count
1	Timing - First Click	0.25	246.49	15.12	24.60	605.11	124
2	Timing - Last Click	0.25	2682.01	148.21	270.84	73354.94	124
3	Timing - Page Submit	3.43	2682.56	150.72	272.24	74115.55	124
4	Timing - Click Count	1.00	154.00	61.85	30.62	937.88	124

29.1 - The following is a list of reactions that people sometimes have when responding to a person who has experienced sexual misconduct. If you experienced sexual misconduct and you told your friends/peers, how would they respond?

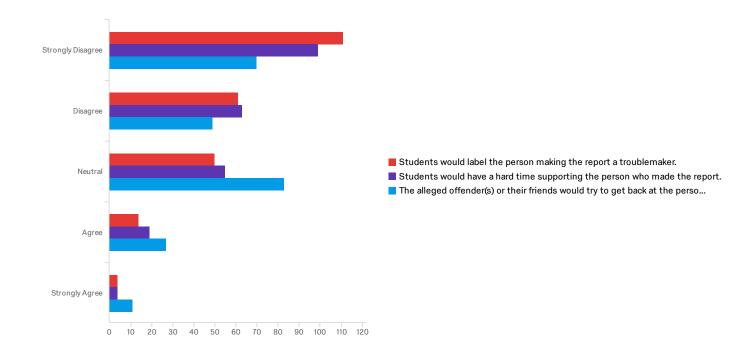




#	Field	Never	Rarely	Sometimes	Frequently	Always	Total
1	Tell you that you were irresponsible or not cautious enough.	69.96% 170	17.70% 43	8.64% 21	2.47% 6	1.23% 3	243
2	Reassure you that you are a good person.	10.74% 26	2.07% 5	9.92% 24	24.79% 60	52.48% 127	242
3	Treat you differently in some way than before you told them that made you uncomfortable.	68.88% 166	13.69% 33	9.13% 22	5.81% 14	2.49% 6	241
4	Comfort you by telling you it would be all right or by holding you.	13.81% 33	5.02% 12	15.06% 36	25.94% 62	40.17% 96	239
5	Tell you that you could have done more to prevent this experience from occurring.	60.67% 145	19.67% 47	12.55% 30	3.35% 8	3.77% 9	239
6	Provide information and discussed options.	18.14% 43	6.75% 16	19.41% 46	23.21% 55	32.49% 77	237
7	Avoid talking to you or spending time with you.	77.82% 186	12.55% 30	5.86% 14	1.67% 4	2.09% 5	239
8	Treat you as if you were a child or somehow incompetent.	78.06% 185	10.55% 25	7.17% 17	2.11% 5	2.11% 5	237
9	Help you get information of any kind about coping with the experience.	18.49% 44	5.88% 14	14.29% 34	23.11% 55	38.24% 91	238
10	Make you feel like you didn't know how to take care of yourself.	76.79% 182	10.13% 24	8.44% 20	3.38% 8	1.27% 3	237

Showing rows 1 - 10 of 10

29.2 - If someone were to report a case of sexual misconduct to [Field-INSTITUTION]:



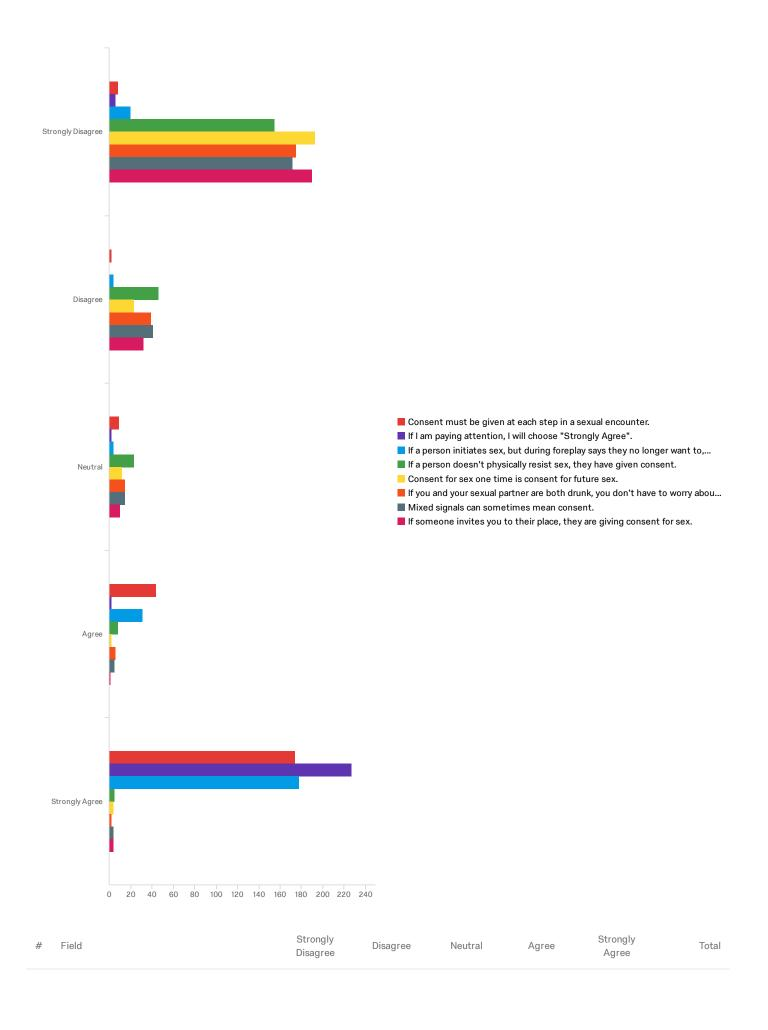
#	Field	Strongly Disagree	Disagree	Neutral	Agree	Strongly Agree	Total
1	Students would label the person making the report a troublemaker.	46.25% 111	25.42% 61	20.83% 50	5.83% 14	1.67% 4	240
2	Students would have a hard time supporting the person who made the report.	41.25% 99	26.25% 63	22.92% 55	7.92% 19	1.67% 4	240
3	The alleged offender(s) or their friends would try to get back at the person making the report.	29.17% 70	20.42% 49	34.58% 83	11.25% 27	4.58% 11	240

Showing rows 1 - 3 of 3

29.3 - Timing

#	Field	Minimum	Maximum	Mean	Std Deviation	Variance	Count
1	Timing - First Click	0.00	159.13	15.63	22.82	520.88	251
2	Timing - Last Click	0.00	590.40	85.25	63.23	3998.14	251
3	Timing - Page Submit	2.80	591.31	86.97	63.14	3986.99	251
4	Timing - Click Count	0.00	79.00	30.05	15.58	242.63	251

30.1 - Using the scale provided, please indicate the degree to which you agree or								
disagree with the following statements.								



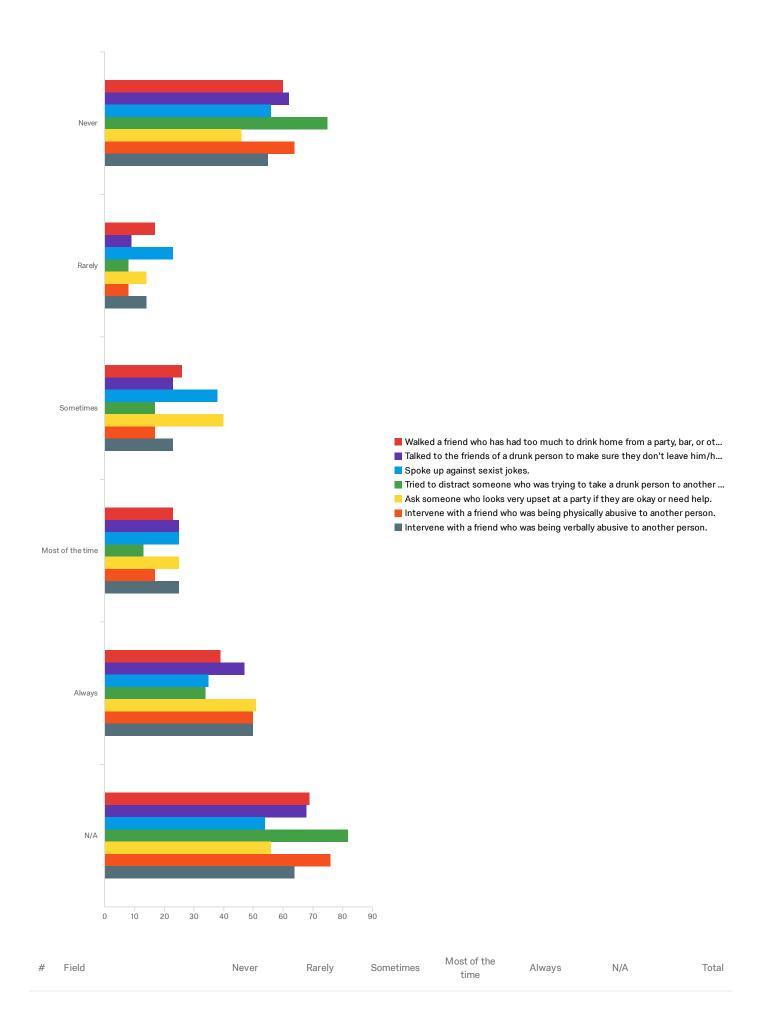
#	Field	Strongly Disagree	Disagree	Neutral	Agree	Strongly Agree	Total
1	Consent must be given at each step in a sexual encounter.	3.38% 8	0.84% 2	3.80% 9	18.57% 44	73.42% 174	237
2	If I am paying attention, I will choose "Strongly Agree".	2.53% 6	0.00% 0	0.84% 2	0.84% 2	95.78% 227	237
3	If a person initiates sex, but during foreplay says they no longer want to, the person has not given consent to continue.	8.44% 20	1.69% 4	1.69% 4	13.08% 31	75.11% 178	237
4	If a person doesn't physically resist sex, they have given consent.	65.40% 155	19.41% 46	9.70% 23	3.38% 8	2.11% 5	237
5	Consent for sex one time is consent for future sex.	82.48% 193	9.83% 23	5.13% 12	0.85% 2	1.71% 4	234
6	If you and your sexual partner are both drunk, you don't have to worry about consent.	73.84% 175	16.46% 39	6.33% 15	2.53% 6	0.84% 2	237
7	Mixed signals can sometimes mean consent.	72.57% 172	17.30% 41	6.33% 15	2.11% 5	1.69% 4	237
8	If someone invites you to their place, they are giving consent for sex.	80.17% 190	13.50% 32	4.22% 10	0.42% 1	1.69% 4	237

Showing rows 1 - 8 of 8 $\,$

30.2 - Timing

#	Field	Minimum	Maximum	Mean	Std Deviation	Variance	Count
1	Timing - First Click	0.00	550.14	15.89	50.56	2556.33	248
2	Timing - Last Click	0.00	599.89	74.56	76.38	5833.85	248
3	Timing - Page Submit	1.70	602.24	76.03	76.72	5886.71	248
4	Timing - Click Count	0.00	126.00	26.06	19.20	368.62	248

31.1 - When the following situations arose at [Field-INSTITUTION], how often did you do
any of the following?



#	Field	Never	Rarely	Sometimes	Most of the time	Always	N/A	Total
1	Walked a friend who has had too much to drink home from a party, bar, or other social event.	25.64% 60	7.26% 17	11.11% 26	9.83% 23	16.67% 39	29.49% 69	234
2	Talked to the friends of a drunk person to make sure they don't leave him/her behind at a party, bar, or other social event.	26.50% 62	3.85% 9	9.83% 23	10.68% 25	20.09% 47	29.06% 68	234
3	Spoke up against sexist jokes.	24.24% 56	9.96% 23	16.45% 38	10.82% 25	15.15% 35	23.38% 54	231
4	Tried to distract someone who was trying to take a drunk person to another room or trying to get them to do something sexual.	32.75% 75	3.49% 8	7.42% 17	5.68% 13	14.85% 34	35.81% 82	229
5	Ask someone who looks very upset at a party if they are okay or need help.	19.83% 46	6.03% 14	17.24% 40	10.78% 25	21.98% 51	24.14% 56	232
6	Intervene with a friend who was being physically abusive to another person.	27.59% 64	3.45% 8	7.33% 17	7.33% 17	21.55% 50	32.76% 76	232
7	Intervene with a friend who was being verbally abusive to another person.	23.81% 55	6.06% 14	9.96% 23	10.82% 25	21.65% 50	27.71% 64	231

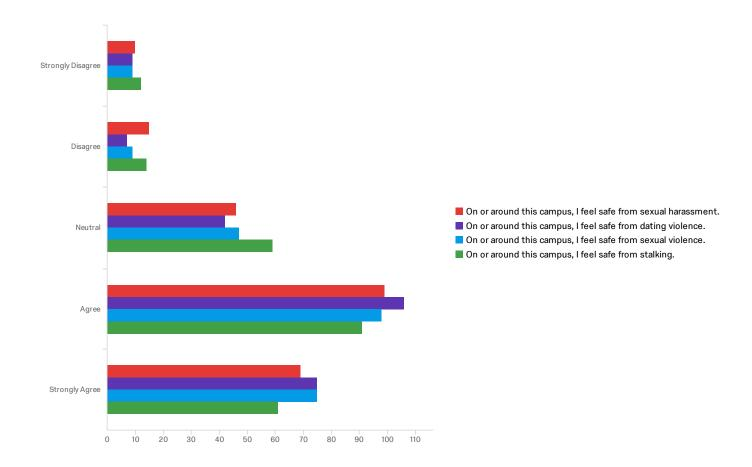
Showing rows 1 - 7 of 7

31.2 - Timing

#	Field	Minimum	Maximum	Mean	Std Deviation	Variance	Count
1	Timing - First Click	0.00	3802.52	30.01	247.61	61309.46	246
2	Timing - Last Click	0.00	3822.91	70.07	248.49	61749.48	246
3	Timing - Page Submit	1.18	3823.64	71.77	248.61	61806.67	246
4	Timing - Click Count	0.00	83.00	22.86	17.38	302.07	246

32.1 - Using the scales provided, please indicate the degree to which you agree with the

following statements.

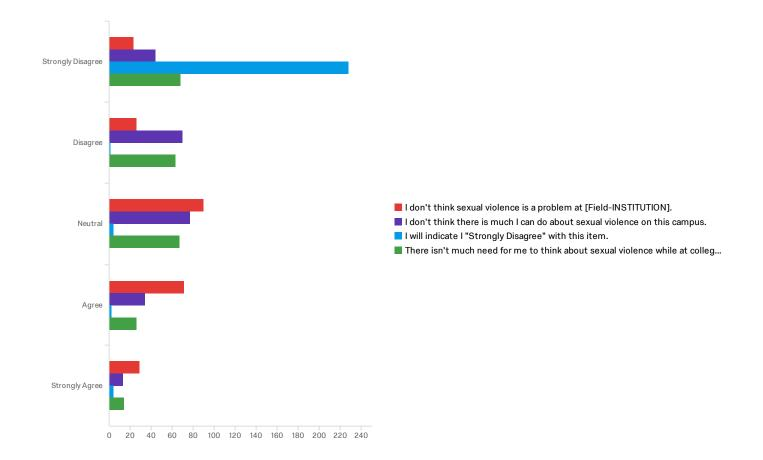


#	Field	Strongly Disagree	Disagree	Neutral	Agree	Strongly Agree	Total
1	On or around this campus, I feel safe from sexual harassment.	4.18% 10	6.28% 15	19.25% 46	41.42% 99	28.87% 69	239
2	On or around this campus, I feel safe from dating violence.	3.77% 9	2.93% 7	17.57% 42	44.35% 106	31.38% 75	239
3	On or around this campus, I feel safe from sexual violence.	3.78% 9	3.78% 9	19.75% 47	41.18% 98	31.51% 75	238
4	On or around this campus, I feel safe from stalking.	5.06% 12	5.91% 14	24.89% 59	38.40% 91	25.74% 61	237

Showing rows 1 - 4 of 4

32.2 - Using the scales provided, please indicate the degree to which you agree with the

following statements.



#	Field	Strongly Disagree	Disagree	Neutral	Agree	Strongly Agree	Total
1	I don't think sexual violence is a problem at [Field-INSTITUTION].	9.62% 23	10.88% 26	37.66% 90	29.71% 71	12.13% 29	239
2	I don't think there is much I can do about sexual violence on this campus.	18.49% 44	29.41% 70	32.35% 77	14.29% 34	5.46% 13	238
3	I will indicate I "Strongly Disagree" with this item.	95.40% 228	0.42% 1	1.67% 4	0.84% 2	1.67% 4	239
4	There isn't much need for me to think about sexual violence while at college.	28.57% 68	26.47% 63	28.15% 67	10.92% 26	5.88% 14	238

Showing rows 1 - 4 of 4

32.3 - Timing

#	Field	Minimum	Maximum	Mean	Std Deviation	Variance	Count
1	Timing - First Click	0.00	750.24	10.48	47.94	2298.31	245
2	Timing - Last Click	0.00	777.57	51.75	57.24	3276.55	245
3	Timing - Page Submit	1.34	779.59	53.20	57.18	3269.82	245
4	Timing - Click Count	0.00	135.00	26.07	19.03	362.07	245

2.2 - What is your age?

What is your age?
47
30
18
30
30
24
18
18
32
18
39
17
21
19
42
56
30
22
31
21
48
19

What is your age?	
29	
17	
18	
19	
34	
18	
18	
21	
20	
22	
29	
17	
22	
28	
40	
23	
23	
21	
22	
28	
19	
61	
20	
19	

What is your ag	ge?		
22			
21			
23			
18			
20			
28			
23			
31			
21			
19			
21			
20			
18			
56			
21			
25			
18			
18			
21			
25			
21			
19			
18			
21			

What is your age?
45
22
40
39
18
24
18
21
20
18
20
19
19
20
19
24
21
25
18
19
22
24
22
18

What is your age	?		
20			
20			
24			
49			
21			
20			
29			
40			
22			
29			
58			
22			
24			
21			
20			
18			
22			
50			
39			
30			
18			
47			
19			
21			

What is your age?		
27		
21		
25		
21		
23		
19		
58		
42		
48		
23		
19		
24		
22		
19		
64		
19		
19		
28		
25		
27		
29		
30		
19		
26		

What is your age	?		
21			
19			
22			
24			
22			
24			
20			
20			
21			
23			
18			
23			
22			
22			
25			
19			
18			
18			
31			
33			
26			
32			
19			
42			

What is your age?		
19		
19		
23		
18		
32		
19		
19		
20		
19		
25		
19		
18		
30		
23		
18		
24		
21		
22		
18		
18		
18		
26		
26		
20		

What is your age?	
19	
20	
24	
18	
21	
21	
25	
24	
19	
20	
25	
27	
25	
23	
20	
40	
20	
20	
21	
21	
21	
23	
20	
23	

What is your age?		
21		
23		
19		
39		
26		
26		
19		
18		
21		
19		
19		
20		
28		
20		
21		
19		
29		
19		
22		
25		
21		
60		
19		
21		

What is your age?	
21	
21	
21	
20	
22	
22	
40	
19	
21	
19	
20	
21	
24	
27	
18-24	
23	
18	
19	
19	
32	
20	
22	
19	
19	

V	What is your age?
2	20
2	
2	
2	22
2	21
4	
2	22
1	8
2	21
2	22
2	22
2	21
2	21
6	
1	9
5	
4	
1	9
2	21
1	9
2	23
2	
2	22
2	20

What is your age	??		
20			
20			
22			
20			
18			
18			
39			
30			
20			
20			
19			
19			
18			
20			
18			
21			
21			
23			
18			
20			
21			
19			
21			
19			

What is your age	?		
20			
21			
21			
22			
19			
23			
21			
31			
28			
23			
19			
22			
29			
31			
25			
21			
19			
20			
26			
18			
21			
42			
25			
21			

What is your age?		
18		
42		
21		
23		
21		
22		
23		
19		
21		
21		
18		
20		
24		
19		
20		
24		
24		
19		
21		
23		
19		
25		
27		
24		

What is your age?			
22			
22			
20			
24			
21			
20			
18			
19			
25			
20			
18			
22			
19			
30			
20			
20			
24			
54			
24			
26			
43			
18			
20			
20			

What is your age?
18
19
43
28
19
30
20
32
21
22
23
21
22
23
20
18
46
37
19
18
20
40
23
29

What is your age?	
19	
18	
18	
22	
19	
27	
24	
19	
22	
22	
21	
22	
19	
20	
21	
35	
18	
19	
36	
21	
19	
20	
22	
20	

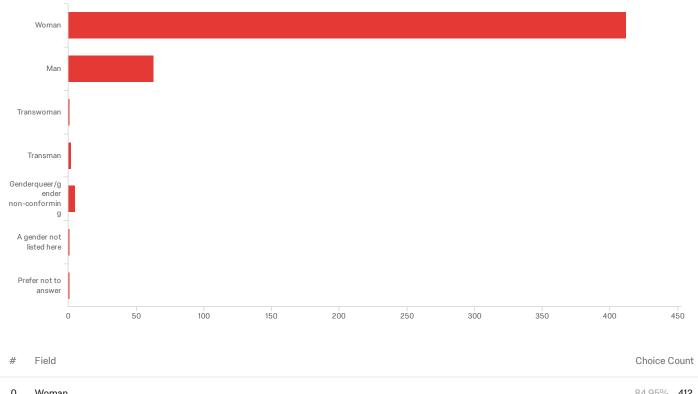
What is your age?	
20	
26	
18	
19	
18	
24	
21	
21	
22 years old	
20	
23	
19	
21	
18	
19	
22	
48	
21	
22	
23	
19	
19	
21	
23	

Wh	hat is your age?
20	
46	
20	
21	
21	
20	
19	
21	
50	
19	
18	
19	
19	
21	
21	
18	
21	
18	
19	
19	
20	
19	
22	
19	

	19	
;	22	
:	21	
	18	
	19	
	19	

What is your age?

2.3 - What is your current gender identity?



#	FIEID	Choice C	ount
0	Woman	84.95%	412
1	Man	12.99%	63
2	Transwoman	0.21%	1
3	Transman	0.41%	2
4	Genderqueer/gender non-conforming	1.03%	5
5	A gender not listed here	0.21%	1
6	Prefer not to answer	0.21%	1
			485

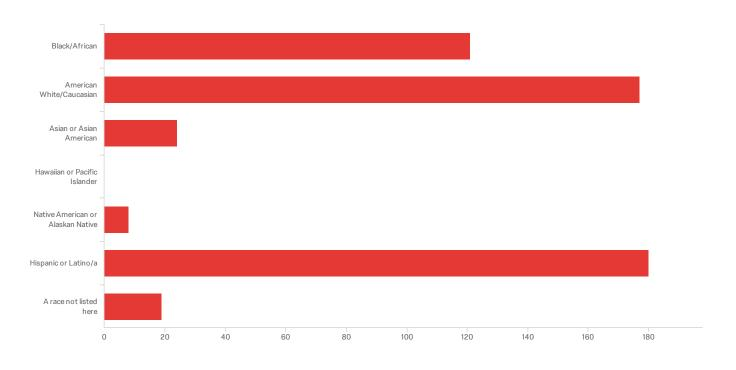
Showing rows 1 - 8 of 8

A gender not listed here

A gender not listed here

Apache attach helicopter

2.4 - Describe your race/ethnicity. Please check all that apply.



#	Field	Choice C	ount
1	Black/African	22.87%	121
2	American White/Caucasian	33.46%	177
3	Asian or Asian American	4.54%	24
4	Hawaiian or Pacific Islander	0.00%	0
5	Native American or Alaskan Native	1.51%	8
6	Hispanic or Latino/a	34.03%	180
7	A race not listed here	3.59%	19
			529

Showing rows 1 - 8 of 8

A race not listed here

A race not listed here		
Afro Caribbean		
Guyanese		

Antiguan

arab			
2 or more			
Yemenie			
European			
Indian			

A race not listed here

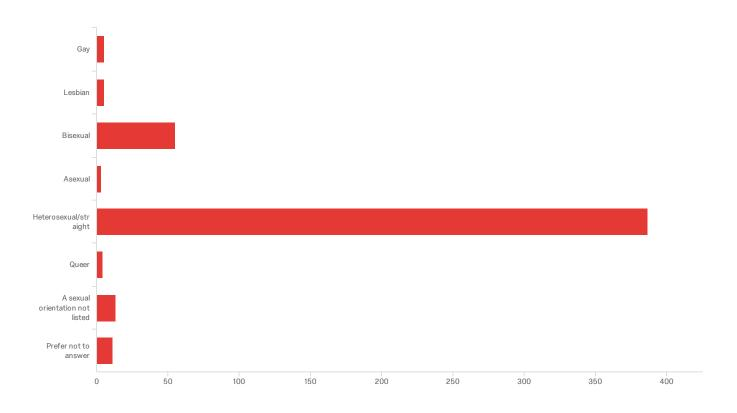
pther

2.5 - Are you an international student?



Showing rows 1 - 3 of 3

2.6 - What is your sexual orientation?



#	Field	Choice C	Count
1	Gay	1.04%	5
2	Lesbian	1.04%	5
3	Bisexual	11.39%	55
4	Asexual	0.62%	3
5	Heterosexual/straight	80.12%	387
6	Queer	0.83%	4
7	A sexual orientation not listed	2.69%	13
8	Prefer not to answer	2.28%	11

Showing rows 1 - 9 of 9

483

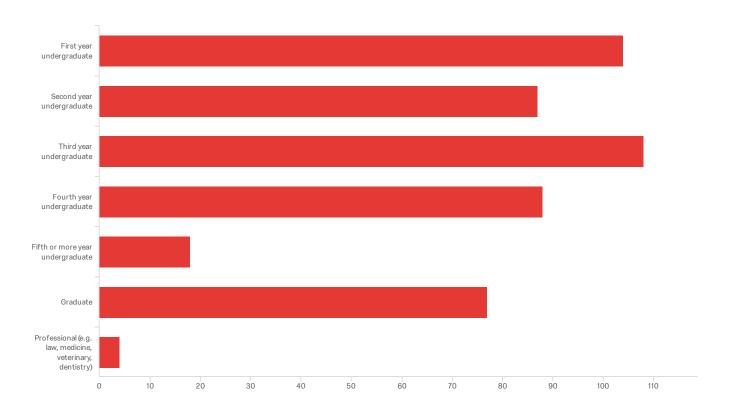
A sexual orientation not listed

A sexual orientation not listed

P	nsexual
st	aight
S	aight
ne	sure
P	nsexual
P	nsexual
P	nsexual
P	asexual
P	asexual

A sexual orientation not listed

2.7 - What year of school are you in?



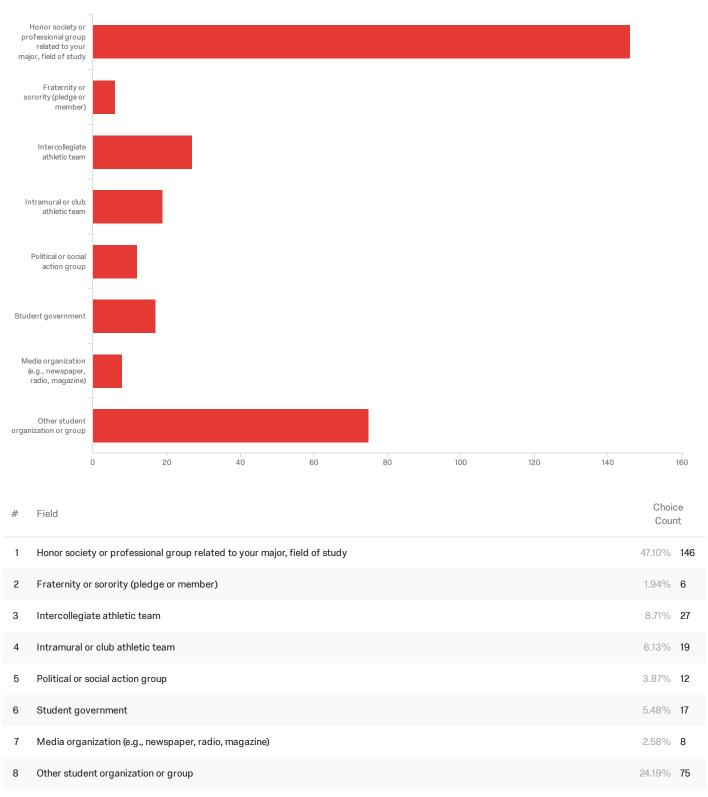
#	Field	Choice (Count
1	First year undergraduate	21.40%	104
2	Second year undergraduate	17.90%	87
3	Third year undergraduate	22.22%	108
4	Fourth year undergraduate	18.11%	88
5	Fifth or more year undergraduate	3.70%	18
6	Graduate	15.84%	77
7	Professional (e.g. law, medicine, veterinary, dentistry)	0.82%	4
			486

Showing rows 1 - 8 of 8

2.8 - Timing

#	Field	Minimum	Maximum	Mean	Std Deviation	Variance	Count
1	Timing - First Click	0.10	9837.56	35.48	493.77	243805.20	488
2	Timing - Last Click	7.05	9837.56	78.23	504.45	254472.48	488
3	Timing - Page Submit	7.00	9839.57	80.78	504.72	254742.83	488
4	Timing - Click Count	1.00	99.00	17.98	10.30	106.18	488

2.9 - Since you've been a student at [Field-INSTITUTION], have you been a member or participated in any of the following? Please check all that apply.



Other student organization or group

Other student organization or group
None
none
social work club
Alas
I'm a new student and I haven't started college yet
Non
Mav Marketing Association
NA NA
CSA / nursing
Not yet a student
Marketing Club, Women's Leadership Institute
N/A
Step Team, Help Ministries, Rotaract
n/a
Nothing
None
Diversity dance team bx and knitting and crochet club bx
None
None
NABA
Veterinary professionals
None
Step team

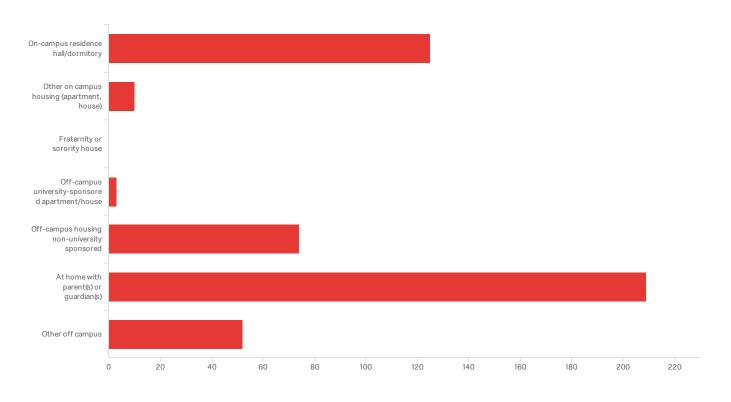
Other student organization or group
MSA Muslim student association
Creative writing club
no groups
Anime Club
AFB
Work study
student worker
Mav team
Dance
None
Student Nurse Association
COTA Club
CSA
NABA
H.E.L.P Ministries
Resident Assistant
Rotaract and Literature Club
N/a
N/a
IRDP
Student Life
MOTSA
N/A

Club

CSTEP
Clubs
Step
Improv Club
DIVAS
Honor's Program through Mercy College
ALAS, SIA
LGBT+ Club
no
No

Other student organization or group

2.10 - Which of the following best describes your living situation?



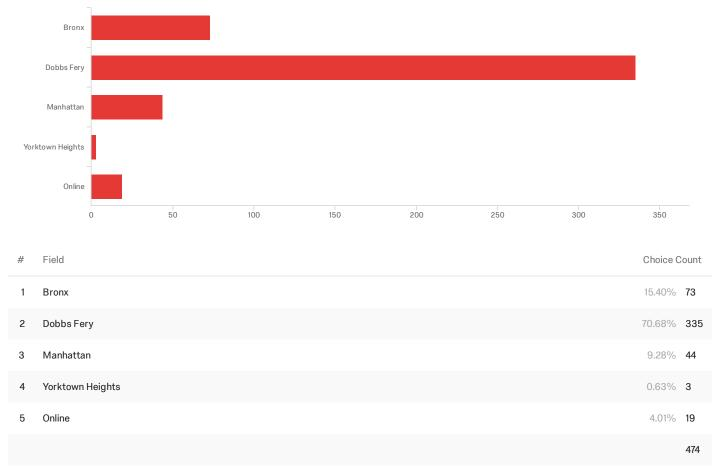
#	Field	Choice C	ount
1	On-campus residence hall/dormitory	26.43%	125
2	Other on campus housing (apartment, house)	2.11%	10
3	Fraternity or sorority house	0.00%	0
4	Off-campus university-sponsored apartment/house	0.63%	3
5	Off-campus housing non-university sponsored	15.64%	74
6	At home with parent(s) or guardian(s)	44.19%	209
7	Other off campus	10.99%	52
			473

Showing rows 1 - 8 of 8

2.11 - Timing

#	Field	Minimum	Maximum	Mean	Std Deviation	Variance	Count
1	Timing - First Click	0.62	227.11	12.55	18.13	328.64	476
2	Timing - Last Click	5.04	368.81	39.15	32.92	1083.72	476
3	Timing - Page Submit	5.73	755.46	42.27	46.61	2172.23	476
4	Timing - Click Count	1.00	62.00	10.73	6.95	48.36	476

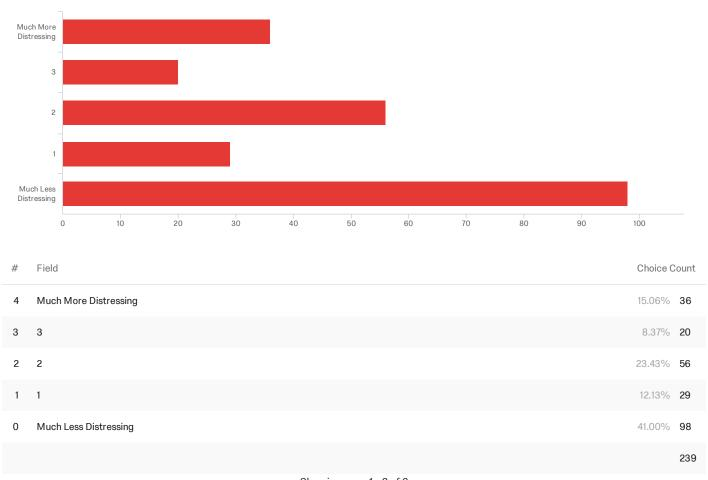
2.12 - Where do you normally take classes and/or attend events?



Showing rows 1 - 6 of 6

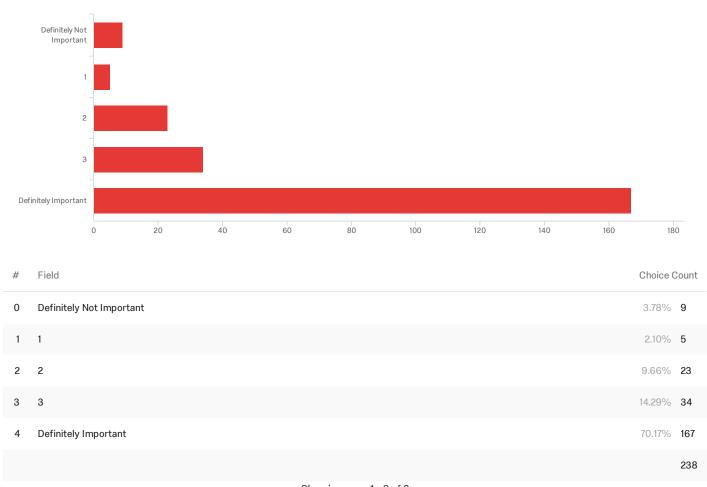
33.1 - For the questions that were asked about different experiences with sexual

misconduct, please rate whether you found answering these questions to be more or less distressing than other things you sometimes encounter in day to day life.



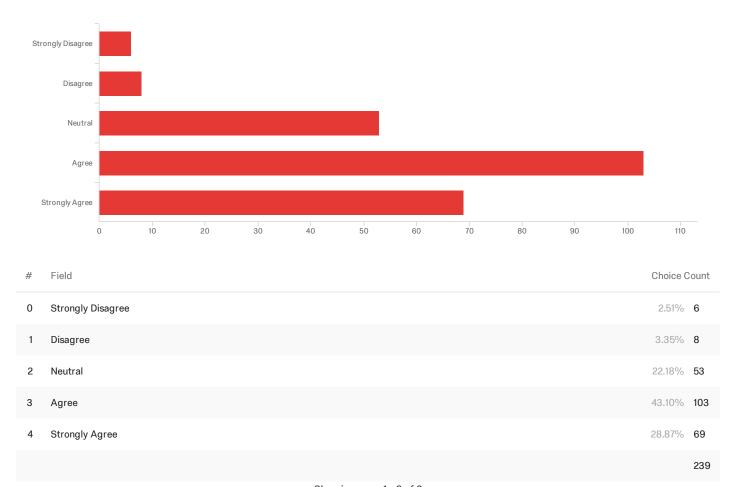
Showing rows 1 - 6 of 6

33.2 - For the questions that were asked about different experiences you may have had, such as non-consensual sexual experiences or touching someone without their consent, please rate how important you believe it is for researchers to ask about these types of events in order to study the impact of such experiences.



Showing rows 1 - 6 of 6

33.3 - I found participating in this study personally meaningful.



Showing rows 1 - 6 of 6

33.5 - Timing

#	Field	Minimum	Maximum	Mean	Std Deviation	Variance	Count
1	Timing - First Click	0.00	207.75	14.85	19.02	361.68	244
2	Timing - Last Click	0.00	910.02	59.41	78.03	6088.63	244
3	Timing - Page Submit	2.40	941.74	69.35	89.03	7926.55	244
4	Timing - Click Count	0.00	103.00	12.56	10.07	101.46	244

SC0 - Rape

#	Field	Minimum	Maximum	Mean	Std Deviation	Variance	Count
1	Rape	0.00	27.00	0.06	1.19	1.41	521

SC1 - Attempted Rape

#	Field	Minimum	Maximum	Mean	Std Deviation	Variance	Count
1	Attempted Rape	0.00	6.00	0.01	0.27	0.07	521

SC2 - Both

#	Field	Minimum	Maximum	Mean	Std Deviation	Variance	Count
1	Both	0.00	33.00	0.07	1.45	2.10	521

SC3 - Rape V

#	Field	Minimum	Maximum	Mean	Std Deviation	Variance	Count
1	Rape V	0.00	24.00	0.24	1.60	2.55	521

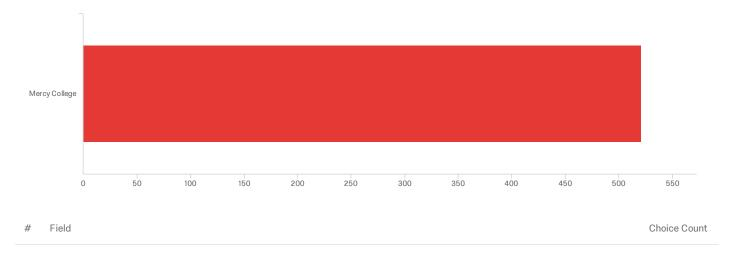
SC4 - Both V

#	Field	Minimum	Maximum	Mean	Std Deviation	Variance	Count
1	Both V	0.00	33.00	0.38	2.31	5.34	521

SC5 - Attempted Rape V

#	Field	Minimum	Maximum	Mean	Std Deviation	Variance	Count
1	Attempted Rape V	0.00	9.00	0.15	0.83	0.70	521

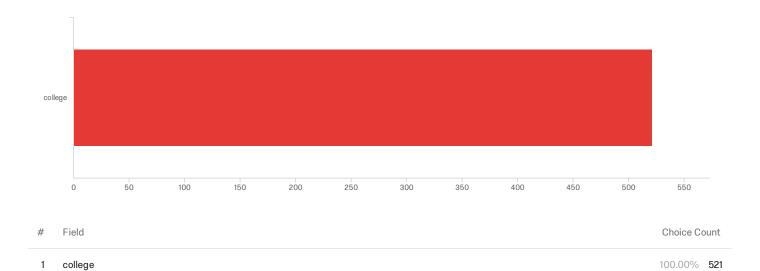
INSTITUTION



1 Mercy College 100.00% 521

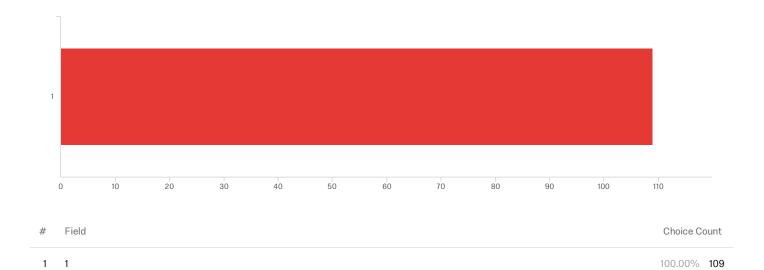
Showing rows 1 - 1 of 1

INSTITUTION TYPE



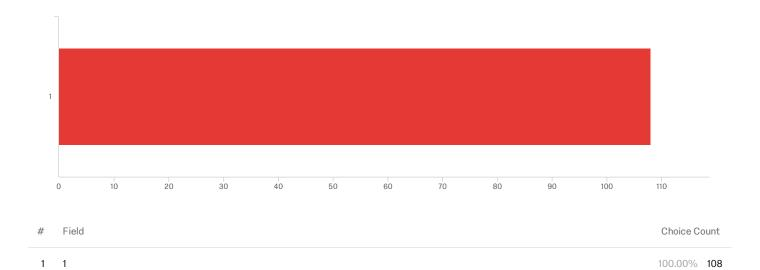
Showing rows 1 - 1 of 1

FSHFollowUp



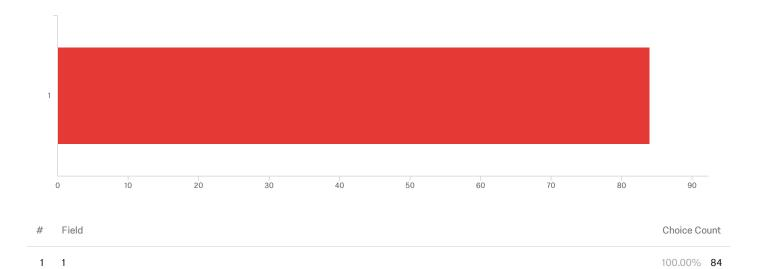
Showing rows 1 - 1 of 1

SSHFollowUp



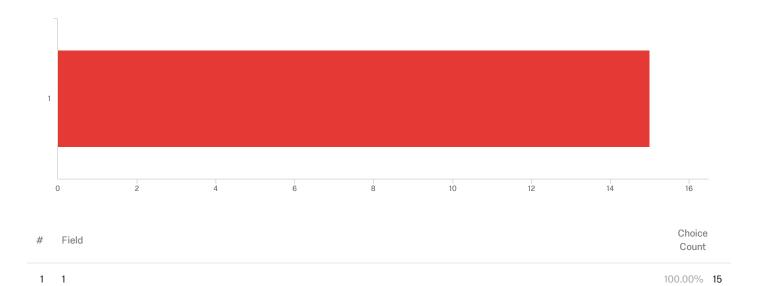
Showing rows 1 - 1 of 1

StalkVictFollowUp



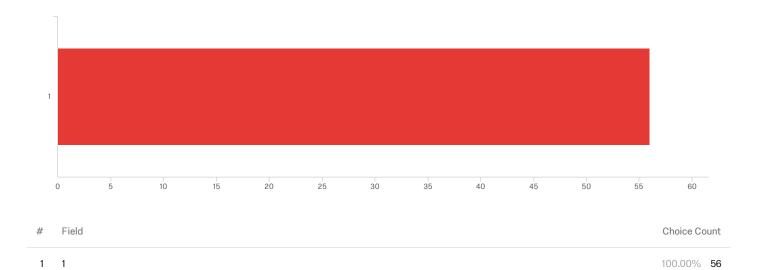
Showing rows 1 - 1 of 1

StalkPerpFollowUp



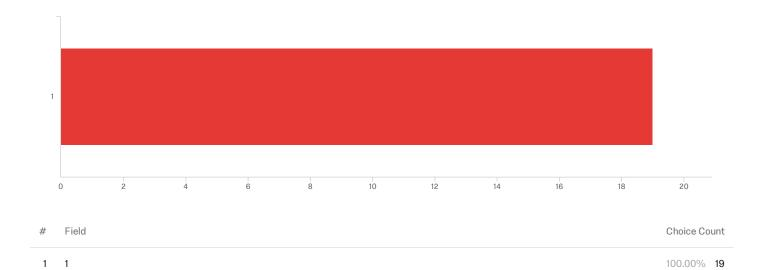
Showing rows 1 - 1 of 1

DVictFollowUp



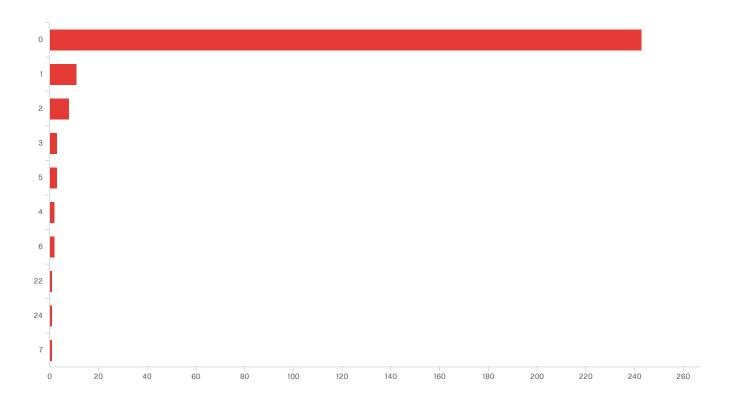
Showing rows 1 - 1 of 1

DVPerpFollowUp



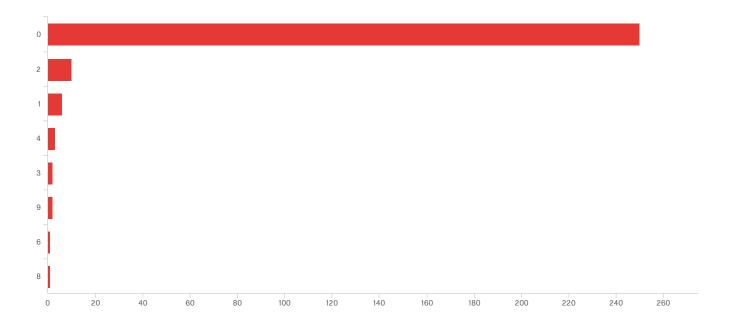
Showing rows 1 - 1 of 1

Rape V



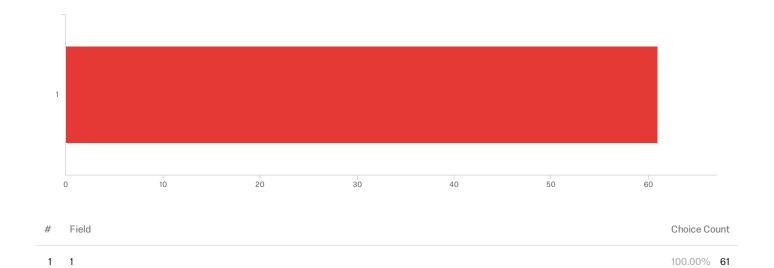
#	Field	Choice Count	
1	0	88.36%	243
2	1	4.00%	11
3	2	2.91%	8
4	3	1.09%	3
5	5	1.09%	3
6	4	0.73%	2
7	6	0.73%	2
8	22	0.36%	1
9	24	0.36%	1
10	7	0.36%	1

Attempted Rape V



#	Field	Choice Count	
1	0	90.91%	250
2	2	3.64%	10
3	1	2.18%	6
4	4	1.09%	3
5	3	0.73%	2
6	9	0.73%	2
7	6	0.36%	1
8	8	0.36%	1

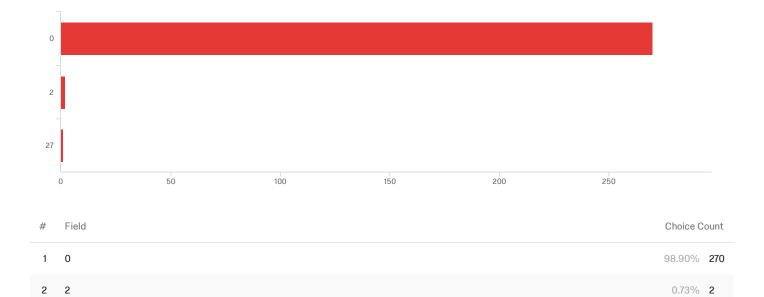
SVictFollowUp



Showing rows 1 - 1 of 1

Rape

3 27

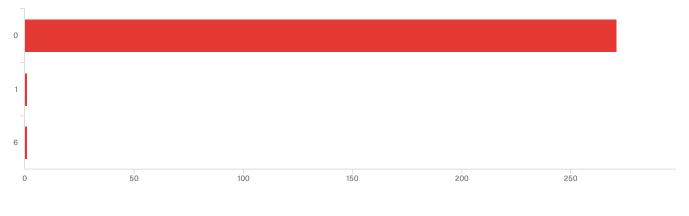


Showing rows 1 - 4 of 4

0.37% 1

273

Attempted Rape



#	Field	Choice Count	
1	0	99.27%	271
2	1	0.37%	1
3	6	0.37%	1
			273

Showing rows 1 - 4 of 4

SVPerpFollowUp



Showing rows 1 - 1 of 1

End of Report